


WCAC CHAMPIONS: 1993, 2007, 2009, 2012
VISAA STATE CHAMPIONS: 1994, 2004, 2008, 2009, 2012
NATIONALLY OR REGIONALLY RANKED: 2005, 2007-2010, 2012, 2016, 2018
15 CHAMPIONSHIP TITLES SINCE 2004
OVER 100 ALUMNI TO COLLEGE & PRO BASEBALL

# Paul VI Panthers Baseball



"A Tradition of Excellence" 2019 MEDIA GUIDE





# Late Night Menu at the Vienna Inn

EVERY NIGHT from 9:30 to 11:00 Appetizers, Sandwiches Burgers, Salads, Chili

The Perfect Place to Celebrate Panther Victories!

703-938-9548

www.viennainn.com



# **2019 Panthers Baseball**

### MEDIA GUIDE

# 2019 FAIRFAX, VIRGINIA

This Media Guide is produced by Paul VI staff and local businesses as a means of supporting and highlighting Panthers Baseball, particularly the young men of which we are all so proud. GO Panthers!!!

### **Contents**

| St. Paul VI Catholic High School                             | 3  |
|--|----|
| From the Desk of Head Coach Billy Emerson                    | 4  |
| Panther Patrons  | 5  |
| From the Desk of the Athletic Director                       | 7  |
| Panthers Baseball Titles                                     | 9  |
| 2018 Awards  | 9  |
| History & Records  | 11 |
| 2018 Final Stats   | 22 |
| Virginia Independent State Baseball Association of the VISAA | 25 |
| Washington Catholic Athletic Conference                      | 25 |
| Panthers in the Pros and College                             | 26 |
| Panther Field  | 28 |
| Varsity Head Coach   | 30 |
| Varsity Assistant Coaches                                    | 32 |
| 2019 Varsity Baseball Schedule                               | 35 |
| 2019 Varsity Roster  | 37 |
| Player Bios  | 38 |
| Junior Varsity Coaches                                       | 53 |
| 2019 Junior Varsity Roster                                   | 55 |
| 2019 JV Baseball Schedule                                    | 56 |
| Blank Score Cards  | 60 |
| Index of Advertisers   | 63 |
| Prospective Student Athlete Booklet                          | 64 |



# WheelsOnsite wishes PVI Baseball a great season!



If the local curb sacked the wheels on your car, WheelsOnSite will come to you with our mobile service and recondition your wheels back to new condition.

# Please visit our website to learn more wheelsonsite.com

**BEFORE** 



**AFTER** 



**BFFORF** 



**AFTER** 



# St. Paul VI Catholic High School

SCHOOL MAN TO SC

Head of School Virginia Colwell

Principal Thomas Opfer

Chaplain Rev. Stephen Schultz

Dean of Students Patrick McGroarty

Chief Financial Officer Don La Velle

Director of Admissions/Student Life Eileen Hanley

Director of Guidance Kim Bruno

Director of Security Mark Collier

Athletic Director Billy Emerson

Associate Athletic Director Ken Kuberski

Varsity Baseball Coach Billy Emerson

St. Paul VI Catholic High School

10675 Fairfax Blvd, Fairfax, VA 22030

Phone: (703) 352-0925 • Fax: (703) 273-9845

Admissions Email: ehanley@paulvi.net School Website: www.paulvi.net

Baseball Website: www.pvibaseball.com Athletics Website: www.pvisports.net

PVI Twitter: @PaulVICatholic Baseball Twitter: @PVI\_Baseball PVI Athletics: @PVISports

# From the Desk of Head Coach Billy Emerson

Dear PVI Baseball Supporters,

Welcome to PVI Baseball 2019. My coaching staff and I are honored to coach at such a great school with a warm and caring community and staff. Personally I have been amazingly blessed to be a part of PVI for the last 16 years and I am looking forward to the continued success of our baseball program.

Over 16 years ago, we all set out to rebuild a great high school baseball program. Since that time, Paul VI Baseball has risen to area and national prominence. Players, parents, supporters and coaches alike have worked tirelessly to keep our dreams alive and to provide the best for our student-athletes. We have accomplished much of what was planned and built one of the top baseball programs in the Mid-Atlantic region.

After winning our first State Championship in a decade in 2004, we have been regularly atop area rankings, nationally ranked and a staple of the Virginia State rankings over the past 15 years. More recently, the 2009 Panthers became the first and only team to win the WCAC and State titles in the same season, followed by a repeat in 2012. Through 2018, PVI Baseball has won 14 championship titles in the last 15 years. Along the way, we have played and won more games than any team in the area, having compiled an astounding record of 339-141 (.706) over the past 16 seasons. Another byproduct of our progress is the collection of over 100 student-athletes who have continued their baseball careers in college. More will join the collegiate baseball ranks following this season and all of our alumni (college players or not) have enjoyed success in their post high school endeavors. We like to feel that we played a part in that success and that the life lessons learned on the diamond at PVI will forever be applied to our players' daily lives. We are very proud of our former players, their families and their contributions to our success.

The more we accomplish, the more driven we are to succeed. Our ultimate goal, just as it was in 2002, is to build the best high school baseball program in America with the best young men in America. Within our structure our players are held to higher standards in and out of school. One of our goals is to build quality human beings through the sport of baseball by stressing the importance of life skills.

I hope all of you are as excited as our players and staff about this season and the potential of this year's team. Since November, the players have



been working hard in the classroom, the weight room, on the track and at indoor baseball facilities to bring you a championship season. This year's group could be the best team PVI history!

In further strengthening our program, we will continue to foster strong relationships with the PVI community and parochial schools to let every young man know that PVI has the best baseball program not only in the WCAC, but also in the entire area.

Thank you to all the businesses and patrons who have donated to our program through advertising. I would also like to thank those of you who have put in so much effort to make our program great. From fieldwork, to donations, communications, event planning, media guides, scorekeeping, announcing and more...without the Parents of PVI Baseball, we'd be nowhere! Your involvement is greatly appreciated! I especially want to thank my wife Lisa, my two daughters Amanda & Haley, my son William IV, and my family. You all afford me the time and support to do my best.

Thanks for coming and we'll see you at the next game.

God Bless, Billy Emerson



# Thank you for your generosity!

Grand Slam \$1000 +

The Carney Foundation

Home Run \$500-\$999

The Keane Family

RBI \$100-\$499

Dolby Family
Phil Quintana
Arpita & Keith Grange
Mike & Peggy Reno

Nicole Tomlinson

Richard Cecka Rivera Family Seleni Matus Mike Ashby Colleen A. Quintana & Walter Kuhn Grandma, Ga. & Uncle Kenny Dolan Huy Trinh Sean Gagen

Panther Pride up to \$99

Dawn & Tom Davis
Steven Adamson
Cheron Orthodontics



LOOKING FOR A CAREER? LOOKING FOR TALENT?

# HIRESTRATEGY IS YOUR PREMIER STAFFING FIRM IN THE WASHINGTON DC REGION

HireStrategy is a full-service professional staffing firm providing contract, direct hire and executive search solutions for employers in the Washington DC area.

Our recruiters specialize in providing candidates with personalized career management advice and placement services in the Technology, Finance & Accounting, Sales & Marketing, Recruiting & HR and Administrative fields.

Give us a call today! 703.547.6700 www.hirestrategy.com

# From the Desk of The Athletic Director



Welcome to the 2019 Baseball Season!

Across the board at PVI, we are blessed to have so many dedicated and decorated coaches leading our studentathletes. These

are coaches who teach accountability, understand and encourage academic success, support each other's programs and work hard to build great teams based in faith.

Coaches who are "teachers" and Christian leaders with character and integrity make a tremendous difference in the lives of our children. Teaching our student-athletes to be respectful and accountable is teaching them to be successful in life.

We are also very fortunate to have such a strong network of support from our alumni, boosters, parents, school staff, and our overall community. No doubt about it...PVI is truly a special place.

It is critical to recognize the value that athletics have as an extremely important part of the educational process. More importantly, to recognize that our sports programs at PVI are an extension of our mission and our ministry. As a college-prep school we strive to run college-prep athletic programs so that our student-athletes who are able to combine the right amounts of ability and desire can move to the next level thanks to the PVI athletic experience.

At the same time, a major focus of our athletic program is to help our student-athletes to develop lasting life skills to use as they move on in college, in a career, as productive members of society, as husbands and wives, and as parents. When you surround a child with the gospel, discipline, integrity, and truth you can make a difference in his or her life forever. That is the core of our mission. It is easier to build boys and girls than it is to mend men and women.

Finally, I'd like to remind all of our spectators to be "good sports." Be a fan, but let the coaches coach and let the players play. Let's create a positive environment for all involved. One where student-athletes and parents get the most out of their experiences. One where winning isn't the only thing. One where opponents and officials are not taunted or humiliated. We want an environment where the emphasis is on positive relationships and learning important life lessons through hard work, competition and faith.

It is an honor and a privilege to serve as the Director of Athletics at PVI. I am humbled by our community's sense of togetherness.

We are truly ONE TEAM! #TeamPVI

William H. Emerson III, RAA Director of Athletics Varsity Baseball Coach





Federal Government Affairs
Lobbying & Legislative Monitoring Services

# Hard work beats talent when talent doesn't work hard.

# Go Panthers!

Fred E. Starzyk
Founding Principal
(202) 660-1453

www.aronnaxps.com



# Panthers Baseball Titles & National Rankings

| 2018 | WCAC Regular Season Champions           | 2008 | Nationally Ranked                       |
|------|---|------|---|
| 2018 | Nationally Ranked                       | 2008 | WCAC Regular Season Champions           |
| 2016 | Southeastern Baseball Classic Champions | 2008 | Southeastern Baseball Classic Champions |
| 2016 | Nationally Ranked                       | 2007 | Nationally Ranked                       |
| 2012 | VISAA State Champions                   | 2007 | WCAC Regular Season Champions           |
| 2012 | WCAC Champions                          | 2007 | WCAC Champions                          |
| 2010 | DCSportsFan Challenge Champions         | 2005 | Nationally Ranked                       |
| 2010 | Nationally Ranked                       | 2005 | WCAC South Champions                    |
| 2009 | VISAA State Champions                   | 2004 | VISBA State Champions                   |
| 2009 | WCAC Champions                          | 1999 | WCAC South Champions                    |
| 2009 | Southeastern Baseball Classic Champions | 1994 | VISBA State Champions                   |
| 2009 | Nationally Ranked                       | 1993 | WMAC Champions                          |
| 2008 | VISAA State Champions                   |      |   |

### 2018 Awards

Congratulations to the 2018 Panthers on their selection for the following awards:

### **ALL-MET SELECTIONS:**

*1st team:* Thomas Russell

Honorable Mention: Sam Freeborne

### **VISAA ALL-STATE SELECTIONS:**

*1st team:* Sam Freeborne, Thomas Russell *2nd Team:* Carter Spivey, Jack Weeks

### **All-WCAC SELECTIONS:**

Player of the Year: Thomas Russell (P)

First Team:

Sam Freeborne (OF), Thomas Russell (P),

Jack Weeks (P)

**Second Team:** 

JP Ottariano (OF), Nick Ortega (P), Carter Spivey (UTL)

**Honorable Mention:** 

John Barrie (C), Jack Orr (INF), Devon Zavacky (OF)



To play the game is good, to win is better, but to love the game is best of all.

info@washfinancial.com www.washfinancial.com



Focused on You.

Securities offered through LPL Financial, Member FINRA/SIPC. Investment advice offered through Global Retirement Partners, LLC (GRP) a registered investment advisor GRP, LPL Financial and Washington Financial Group are separate non-affiliated entities.



# **History & Records**



St. Paul VI Catholic High School opened in the fall of 1983 and fielded its first baseball team at the JV level in the spring of 1984. The Panthers played their first season of Varsity baseball the following year in the spring of 1985.

PVI has competed in the highly regarded Washington Catholic Athletic Conference (WCAC) since 1986. The WCAC was formerly known as the Washington Metro Athletic Conference (WMAC) until the fall of 1993. The WCAC is now comprised of 13 Catholic high schools from Washington DC, Maryland and Virginia, 9 of which fielded teams in a single conference for baseball in 2018. Three different WCAC baseball teams (including Paul VI) have been Nationally ranked in the past 11 seasons. Starting in 2019, 10 WCAC members will again compete in the divisional format (North and South) previously employed in 1998-2000 and 2004-05.

Beyond conference play, PVI competed for the Virginia Catholic High School League (VCHSL) Championship from 1985 to 1991. In 1992, the Virginia Independent Schools Baseball Association (VISBA) was formed to provide a State Championship for all private high schools in the State of Virginia. In 2006, VISBA became VISAA, which stands for Virginia Independent Schools Athletic Association. Today, VISAA includes almost 80 private schools throughout the State.

In 34 seasons of Varsity Baseball, the Panthers have captured 18 titles including the WMAC Tournament/Conference Championship (1993), five WCAC Regular Season Conference/Divisional Championships (1999, 2005, 2007, 2008 & 2018), five VISBA/VISAA State Championships (1994, 2004, 2008, 2009 & 2012), three Southeastern Baseball Classic Championships (2008, 2009 & 2016), the DC Sportsfan Challenge Championship (2010) and three WCAC Tournament Conference Championships (2007, 2009 & 2012). All 18 championships were won in the past 26 years including 15 in the past 15 years.

### History of Media Rankings

#### **LOCAL**

Washington Post – Top 10: 1993, 1994, 1999, 2005-10, 2012-18 FINAL RANK: 1993 (#9), 2005 (#7), 2006 (#6), 2007-08 (#2),

2009 (#9), 2012 (#3), 2018 (#10+)

Washington Examiner – Top 10: 2005, 2006, 2007

FINAL RANK: 2005 (#2), 2006 (#3), 2007 (#1)

(Examiner rankings existed from 2005–2007)

DCSportsfan.Com Power Rankings: 2009-14, 2017

FINAL RANK: 2009 (#2), 2010 (#8), 2011 (#6), 2012 (#1), 2017 (#8)

(DCSportsfan Power Rankings began in 2009)

ESPN/RISE Magazine — DC Area Top 10 Rankings: 2005-2014

MAX PREPS – DC Area Final Rank: 2009 (#1)

NOVA Baseball Magazine - DC Area Final Rank: 2016 (#9, #1 in season)

NOVA Baseball Magazine - DC Area Final Rank: 2017 (Received votes; #2 in season)

NOVA Baseball Magazine - DC Area Final Rank: 2018 (#7; #1 in season)

Prep Baseball Report (PBR) - VA/DC Power 25+: 2016 (#26; #4 in season)

Prep Baseball Report (PBR) - VA/DC Power 25+: 2017 (#19; #12 in season)

Prep Baseball Report (PBR) - VA/DC Power 25+: 2018 (#8; #6 in season)

### **NATIONAL & REGIONAL**

ESPN High Elite National 25: 2008 (#9)

ESPN High Elite Regional Rank: 2008 (#6 in the SOUTH)

ESPN High Elite Final National 25: 2008 (#16)

ESPN High Elite Final Regional Rank: 2008 (#8 in the SOUTH)

SchoolSports.Com (Rivals) — National Top 25: 2005 (#17), 2008 (#6)

PGCrosschecker.Com – National Top 50: 2007 (#41), 2008 (#9)

PGCrosschecker.Com – National Final Top 100: 2007 (#68)

PGCrosschecker.Com — South Preseason Regional Top 40: 2007 (#26)

PGCrosschecker.Com - National Final Top 100: 2008 (#12)

BCA Baseball America — National Top 25: 2008 (#17)

BCA Baseball America — National Final Top 50: 2008 (#32)

BCA Baseball America – Preseason National Top 50: 2010 (#48), 2016 (#48)

BCA Baseball America District Rank: 2009 (#7), 2012 (#5)

For District 2 (VA, DC, MD, PA, DE, NJ, WV)

USA Today — National Super 25: 2008 (#6)

USA Today — Regional Rank: 2008 (#4 in the SOUTH),

USA Today — Regional Rank: 2018 (#8 in the NE & Mid Atlantic)

ESPN/RISE — National Top 25: 2008 (#3)

ESPN/RISE – Regional Rank: 2008 (#1 in the EAST), 2009 (#16 in the EAST)

Easton/Collegiate Baseball — National Top 30: 2008 (#10)

Easton/Collegiate Baseball — National Final Top 30: 2008 (#12)

BaseballVA.Net — State Top 40 AAA & Private Schools: 2007 (#3) (existed in 2007)

VISAA — State Final Top 8 (prior to tournament): 1992-94, 1996-2001, 2004-18 (Ranked #1 in 2005 & 2008)



### Yearly Team/Coach Records Through 2018

#### YEAR / (W-L) / HEAD COACH / POSTSEASON HIGHLIGHTS

Notes Conference semifinals or higher and/or State Tournament appearances. Championships listed in **bold**.

1984 (8-8) Rich Taylor (JV Level Team) 1985 (12-7) Rich Taylor 1986 (11-9) Rich Taylor

1987 (13-10) Art Von Herbulis - VCHSL Quarterfinal 1988 (9-12) Art Von Herbulis

1989 (11-11) Mickey Leap 1990 (13-12) Mickey Leap

1991 (16-11) Mickey Leap - WMAC Final

1992 (15-14) Mickey Leap - WMAC Semifinal, VISBA Semifinal

1993 (20-9) Mickey Leap - WMAC Conference Champions, VISBA Semifinal

1994 (18-13) Mickey Leap - VISBA State Champions

1995 (9-20) Mickey Leap

1996 (13-16) Mickey Leap - WCAC Final, VISBA Quarterfinal

1997 (14-13) Mickey Leap - VISBA Quarterfinal

1998 (15-13) Dan Lehman - VISBA Semifinal

1999 (20-11) Dan Lehman - WCAC South Division Champions, WCAC Semifinal, VISBA Semifinal

2000 (16-9) Dan Lehman - WCAC Semifinal, VISBA Quarterfinal

2001 (15-14) Dan Lehman - VISBA Quarterfinal

2002 (11-17) Keith Newcombe (7-8) & Tom Hall (4-9)

2003 (17-12) Billy Emerson

2004 (17-12) Billy Emerson - VISBA State Champions

2005 (26-5) Billy Emerson - WCAC South Division Champions, WCAC Final, VISBA Semifinal

2006 (24-8) Billy Emerson - WCAC Final, VISAA Final

2007 (27-4) Billy Emerson - WCAC Regular Season Champions, **WCAC Conference Champions**, VISAA Semifinal

2008 (27-3) Billy Emerson - SBC Champs, WCAC Regular Season Champions, WCAC Semifinal, VISAA State Champions

2009 (22-9) Billy Emerson - SBC Champions, WCAC Conference Champions, VISAA State Champions 2010 (19-10) Billy Emerson - DC Sportsfan Challenge Champions, WCAC Semifinal, VISAA Semifinal

2011 (17-12) Billy Emerson - VISAA Final

2012 (23-11) Billy Emerson - WCAC Conference Champions, **VISAA State Champions** 

2013 (18-11) Jeff Nolan - WCAC Semifinal, VISAA Quarterfinal

2014 (19-8) Jeff Nolan - VISAA Quarterfinal

2015 (16-10) Jeff Nolan - VISAA Quarterfinal

2016 (24-8) Jeff Nolan - **SBC Champions**, WCAC Semifinal, VISAA Final

2017 (19-11) Billy Emerson - WCAC Semifinal, VISAA Quarterfinal 2018 (24-7) Billy Emerson - WCAC Regular Season Champions WCAC Semifinal, VISAA Semifinal

OVERALL VARSITY RECORD: 1985-2018 (34 seasons)

590 wins, 362 losses ( .620 )

**NUMBER OF WINNING SEASONS: 29** 

**AVERAGE SEASON: 17.4 wins, 10.6 losses** 

(34 Varsity Seasons)

#### **TOP FIVE SEASONS in SCHOOL HISTORY**

Ranked by winning percentage (postseason accomplishments listed).

- #1 2008 27-3, .900, SBC Champions, Regular Season Champions, Conference Semifinalists, State Champions
- #2 2007 27-4, .871, Regular Season Champions, Conference Champions, State Semifinalists
- #3 2005 26-5, .839, Division Champions, Conference Finalists, **State Semifinalists**
- #4 2018 24-7, .774, Conference Semifinalists, State Semifinalists
- 2006 24-8, .750, Conference Finalists, State Finalists
- #5 2016 24-8, .750, SBC Champions, Conference Semifinalists, State Finalists

**MOST WINS: 27** (2007 & 2008)

#### HIGHEST WINNING PERCENTAGE: .900 (2008)

**CONFERENCE SEMIFINAL APPEARANCES: 16** 

(1991-93, 1999, 2000, 2005-2010, 2012-2013, 2016-2018)

CONFERENCE CHAMPIONSHIP GAME APPEARANCES: 8

(1991, 1993, 1996, 2005-2007, 2009, 2012)

OVERALL CONFERENCE CHAMPIONSHIP GAME RECORD: 4-4

(Champions in 1993, 2007, 2009 & 2012)

STATE TOURNAMENT APPEARANCES: 25

(1987, 1992-94, 1996-2001, 2004-2018)

STATE SEMIFINAL APPEARANCES: 16

(1992-94, 1998-99, 2004-2012, 2016, 2018)

OVERALL STATE TOURNAMENT RECORD: 28-17

(Champions in 1994, 2004, 2008, 2009 & 2012)

#### Paul VI Won-Loss Record vs All Opponents for 2001 thru 2018 **OPPONENT** Win% 1st Met Last Met **OPPONENT** W Win% 1st Met Last Met Archbishop Carroll (DC) 1.000 Louisville Male (KY) .000 Archbishop Spaulding (MD) 1.000 Loyola Blakefield (MD) 1.000 Averill Park 1.000 Madison .000 1.000 Avon Park (FL) .500 Madison (OH) Barnwell (SC) .000 Marlboro County (SC) 1.000 Belton-Honea Path (SC) .000 Marshall 1.000 Benedictine .857 McNamara (MD) .884 Miami Senior (FL) 1.000 Big Walnut (OH) 1.000 1.000 Mount Dora (FL) Bishop Hartley (OH) 1.000 Bishop Sullivan 1.000 Mount Vernon 1.000 Blanchester (OH) 1.000 Norfolk Academy .000 Blythewood (SC) 1.000 North Charleston (SC) .000 North Stafford 1.000 Broad Run 1.000 Calvert Hall (MD) Notre Dame Academy .500 .333 Cane Bay (SC) .500 NW Guilford (NC) 1.000 Cape Henry Collegiate .000 O'Connell .585 .750 Paramount (CA) 1.000 Centreville Collegiate .600 Park View O 1.000 1.000 .000 Λ Perry (AZ) Conway (SC) .750 Covenant School Perrysburg (OH) 1.000 .500 Cuthbertson (NC) Peters Township (PA) 1.000 DeMatha (MD) .523 Potomac School 1.000 1.000 Riverdale Baptist (MD) .000 Dominion Dr. Phillips (FL) 1.000 Robinson 1.000 Edison 1.000 San Dimas (CA) .000 Fairfax 1.000 Seton School 1.000 Flint Hill School .917 South Florence (SC) 1.000 1.000 .000 Fork Union Military Academy St. Alban's Fredericksburg Christian 1.000 St. Anne's-Belfield School .429 1.000 St. Christopher's School .625 Gaffney (SC) 1.000 1.000 George Mason St. Ignatius (OH) Georgetown Prep .625 St. John's (DC) .273 Gilbert (SC) 1.000 St. Mary's Ryken (MD) .844 Glenn (NC) .000 St. Stephens & St. Agnes .818 Stratford (SC) .000 Gonzaga (DC) .675 Good Counsel (MD) .450 Sumter (SC) 1.000 Great Neck (NY) 1.000 TC Williams 1.000 Hamilton Township (OH) 1.000 TL Hanna (SC) .000 1.000 Trinity Christian School 1.000 Hardee (FL) .800 .750 Hartsville (SC) Trinity Episcopal School 1.000 Unicoi County (TN) .000 Hearts Hesperia (CA) 1.000 Valley Stream (NY) 1.000 Horace Mann 1.000 Wakefield 1.000 Hylton 1.000 Washington & Lee 1.000 Ireton .775 West Florence (SC) 1.000 1.000 West Potomac 1.000 Jeb Stuart Jefferson Davis (TX) 1.000 Westfield .750 John Paul The Great 1.000 Williamsport (MD) 1.000 Lake Braddock .333 Woodberry Forest 1.000 Lamar (SC) Ω 1.000 Woodbridge .000 Woodgrove 1.000 Lancaster (OH) 1.000 Woodrow Wilson (DC) 1.000 Latta (SC) 1.000 Laurel Highlands (PA) 1.000 Word of Life Academy 1.000 Linfield Christian (CA) 1.000

All opponents are Virginia schools unless otherwise designated



### **Individual Coaching Records**

1985-1986 – Rich Taylor 23-16 – .590 in 2 years at Varsity Level 31-24 – .564 in 3 total years (including one 8-8 JV Season in 1984)

1987-1988 – Art Von Herbulis 22-22 – .500 in 2 years

1989-1997 – Mickey Leap 129-119 – .520 in 9 years

1993 Conference Champions, 1994 State Champions

1998-2001 — Dan Lehman 66-47 — .584 in 4 years 1999 Division Champions

2002 – Keith Newcombe 7-8 – .467 in 1/2 year

2002 – Tom Hall 4-9 – .308 in 1/2 year

2003-2012 & 2017-2018 — Billy Emerson 262-104 — .716 in12 years

2004 State Champions, 2005 Division Champions, 2007 Regular Season Champions, 2007 Conference Champions, 2008 SBC Champions, 2008 Regular Season Champions, 2008 State Champions, 2009 SBC Champions, 2009 Conference Champions, 2009 State Champions, 2010 DC Sportsfan Challenge Champions, 2012 Conference Champions, 2012 State Champions, 2018 Regular Season Champions

2013-2016 — Jeff Nolan 77-37 — .675 in 4 years 2016 SBC Champions



### Family and Cosmetic Dentistry

703 281-7104 Admin@ViennaFamilyDental.com 307 Maple Avenue West, Suite A Vienna, Virginia 22180



We've GOT DINNER delivered to your door, ready to heat or throw in the freezer for another day,

GOTDINNER.NET



#### Alice Veltri Miller

Agency Principal The Parks Insurance Agency

Allstate Insurance Company 13890 Braddock Road, Suite 110

13890 Braddock Road, Suite 110 Centreville, VA 20121

Phone 703-830-3600 / 800-775-0044 Fax 703-830-0827 alicemiller@allstate.com

24-Hour Customer Service www.allstateagencies.com/AliceMiller Auto, Home, Business, Life FELLA (703) 909-9189

DOLBY
CONSTRUCTION

Specializing in Decks and Basements (CALL FOR FREE ESTIMATES)





### **Banner Title Company**

Real Estate Title Insurance and Settlement Company 3141 Fairview Park Drive Suite 640

Falls Church, VA 22042

Seth T. Stark, Esquire: (703) 204-0020 ext 111 Kristy Antignano: (703) 204-0020 ext 118 www.bannertitle.com

#### Specialized Areas Include:

- . Residential and Commercial Closings
- . Modifications and Note Purchases
- . Commercial and Business Loans
- . Contract Prep/Deeds/Leases/Loan Document Prep
- . Organizational Documents
- . UCC Financing Statement Search,

Bankruptcy Search, Federal Lien Search

- . Corporate Asset Purchases
- . Construction and Developer Loans
- . Full Title Analysis (including easements, covenants and surveys)
- . Real Estate Title Searches
- . Document Recordation

Our staff has over 75 years of combined experience dealing with all phases of residential real estate closings involving sales and refinances, and all phases of commercial real estate closings with respect to hotels, restaurants, auto dealerships, casinos, gas stations, apartment buildings, new developments from land acquisition to outsales, warehouses and industrial properties, purchases out of bankruptcy or foreclosure, office park condominiums, single and multi unit retail spaces, and foreclosures. We can conduct closings for properties in any jurisdiction in Virginia or Maryland, as well as the District of Columbia. Recognized by the *Washington Business Journal* as a Top 25 Title Company in the Washington DC area for many years.

Affiliated Business: Seth T. Stark and Associates, LLC, corporate and real estate legal counsel.

Good Luck Paul VI Panthers Baseball!



### Cameron's Coffee and Chocolate

Where to find us- 9639 Fairfax Boulevard, Fairfax, Virginia

<u>Twitter</u>- CameronsChoc <u>Facebook</u>- CameronsCoffeeChocolates

Our Website- http://every1canwork.com/ Phone #-703 278 2627

<u>Every1 Can Work</u>
<u>Extraordinary Chocolates Made by Extraordinary People</u>

Our mission to provide permanent employment opportunities for young adults with developmental and intellectual disabilities while making excellent chocolate and energizing coffee!

Free I2oz coffee with the purchase of any muffin!



703 278 2627 9639 Fairfax Boulevard, Fairfax, VA 22030



### **Team Performances**

Best Seasons by statistical category. Covers the years 2001 through 2018.

### **GENERAL**

**GAMES PLAYED:** 

1st) 34 in 2012 2nd) 32 in 2006, 2007 & 2016

**GAMES WON:** 

1st) 27 in 2008 & 2007 3rd) 26 in 2005

WINNING PERCENTAGE:

1st) .900 (27-3) in 2008 2nd) .871 (27-4) in 2007

3rd) .839 (26-5) in 2005

### **BATTING**

BATTING AVERAGE:

1st) .372 in 2008 2nd) .371 in 2005 3rd) .363 in 2006

RUNS SCORED:

1st) 284 in 2006 2nd) 269 in 2005 3rd) 265 in 2008

HITS:

1st) 310 in 2005 2nd) 308 in 2008 3rd) 301 in 2006

DOUBLES:

1st) 70 in 2008 2nd) 67 in 2005 3rd) 60 in 2004

TRIPLES:

1st) 21 in 2005 2nd) 17 in 2008 3rd) 15 in 2007

**HOME RUNS:** 

1st) 33 in 2007 2nd) 31 in 2008 Tie for 3rd) 23 in 2005 & 2006

**RUNS BATTED IN:** 

1st) 253 in 2006 2nd) 237 in 2008 3rd) 227 in 2007

STOLEN BASES:

1st) 86 in 2004 2nd) 84 in 2003 Tie for 3rd) 82 in 2003 & 2018

STOLEN BASE PERCENTAGE:

1st) 98.1% (52 of 53) in 2015 2nd) 94.25% (82 of 87) in 2018 3rd) 93.5% (86 of 91) in 2004

ON BASE PERCENTAGE:

1st) .462 in 2008 2nd) .460 in 2006 3rd) .452 in 2005

**SLUGGING PERCENTAGE:** 

1st) .609 in 2008 2nd) .584 in 2005 3rd) .559 in 2007

OPS (Slugging % + On Base %)

1st) 1.071 in 2008 2nd) 1.036 in 2005 3rd) 1.005 in 2006

HR FREQUENCY (HR every X At Bats)

1st) 24.73 in 2007 2nd) 26.74 in 2008 3rd) 36.04 in 2005

WALKS:

1st) 142 in 2009 2nd) 139 in 2012 3rd) 137 in 2006

HIT BY PITCH:

1st) 38 IN 2007 TIE FOR 2ND) 34 IN 2018 & 2009

**PITCHING** 

ERA (Earned Runs Allowed per 7 IP)

1st) 1.35 in 2016 2nd) 1.44 in 2018 3rd) 1.73 in 2005

WHIP (Walks + Hits Allowed per Inning Pitched)

1st) 0.921 in 2005 2nd) 0.933 in 2018 3rd) 0.994 in 2016

STRIKEOUTS per GAME (Strikeouts per 7 IP)

1st) 9.03 in 2005 2nd) 8.09 in 2011 3rd) 7.86 in 2003

WALKS ALLOWED per GAME (Walks per 7 IP)

1st) 1.36 in 2005 2nd) 1.86 in 2016 3rd) 2.17 in 2013

STRIKEOUT to WALK RATIO (K/BB):

1st) 6.62 in 2005 2nd) 3.97 in 2016 3rd) 3.49 in 2018

TOTAL STRIKEOUTS:

1st) 245 in 2005 Tie for 2nd) 234 in 2018 & 2016

**COMPLETE GAMES:** 

1st) 13 in 2012 2nd) 12 in 2006 3rd) 10 in 2005

COMPLETE GAME PERCENTAGE (CG as % of Games Started):

1st) 38.2% (13 of 34) in 2012 2nd) 37.5% (12 of 32) in 2006

3rd) 32.3% (10 of 31) in 2005

SHUT OUTS:

1st) 13 in 2018 2nd) 11 in 2016 Tie for 3rd) 10 in 2015 & 2007

INNINGS PITCHED:

1st) 228 in 2012 2nd) 222 in 2016 3rd) 214 in 2018

SAVES:

1st) 13 in 2008 2nd) 9 in 2014 Tie for 3rd) 8 in 2005 & 2007

### **NO HITTERS**

```
4/11/18 vs. Gonzaga: Carter Spivey — 7 innings
```

4/10/18 vs. Bishop O'Connell: Thomas Russell — 8 innings

3/16/18 vs. Trinity Christian: 2 Pitchers: Thomas Russell (3, Win) & Richie Smiechowski (3, Save) — 6 innings (mercy rule)

3/29/17 vs. Bishop Ireton: Thomas Russell — 5 innings (mercy rule)

4/23/16 vs. Bishop Ireton: 2 Pitchers: Liam McDonnell (5, Win) & Carter Spivey (1) — 6 innings (mercy rule)

3/10/16 vs. Potomac School: 2 Pitchers: Tim Newell (4, Win) & Graeme Wright (1) — 5 innings (mercy rule)

3/28/15 vs. West Potomac: 2 Pitchers: Robert Riddick (4, Win) & Michael Coritz (1) — 5 innings (mercy rule)

3/24/15 vs. St. Mary's Ryken: 3 Pitchers: Jack Cunningham (4, Win), Kevin Kelly (2) & Trey Ramsey (1) — 7 innings

4/16/13 vs. Bishop Ireton: Braedon Lawson — 6 innings (mercy rule) 4/12/12 vs. Hartsville: Braedon Lawson — 5 innings (mercy rule)

3/17/09 vs. Fredericksburg Christian: 2 Pitchers: Eric McGee (4, Win) & Josh Ruffin (1) — 5 innings (mercy rule)

5/13/08 vs. Collegiate School: Mike Mitchell — 5 innings (mercy rule)

3/28/06 vs. St. Mary's Ryken: 2 Pitchers: Drew Shaw (4, Win) & Jack Sullivan (1) — 5 innings (mercy rule)

4/12/05 vs. Carroll: Scott Eastment — 5 innings (*mercy rule*)

4/21/04 vs. Carroll: 4 Pitchers: Ryne Bromley (1), J.D. Polcari (2, Win), Mike Geraghty (1) & J.T. Richardson (1) — 5 innings (mercy rule)

3/27/02 vs. Good Counsel: Steve Jones — 6 innings (*mercy rule*) 3/22/01 vs. Seton School: S teve Grodek — 5 innings (*mercy rule*)

4/02/86 vs. Episcopal: Mike Ludwick — 7 innings 5/03/85 vs. Congressional: Mike Ludwick — 7 innings

### PERFECT GAME

3/14/09 vs. Hearts: 2 Pitchers: Tyler Costello (4, Win) & Koji Marks (1) — 5 innings (mercy rule)

# Do Ordinary Things Extraordinarily Well! ~St. Francis de Sales





### PVI BASEBALL INDIVIDUAL SEASON BATTING RECORDS

| Bat | ting Average                   | (Min     | 75 Plat      | e Apps)        | Hor | ne Runs                          |             |              |           | Ru  | ns Batted In                   |          |              |          |
|-----|--------------------------------|----------|--------------|----------------|-----|----------------------------------|-------------|--------------|-----------|-----|--------------------------------|----------|--------------|----------|
|     | Player Name                    |          | Year         | Avg            |     | Player Name                      | Class       | Year         | HR        |     | Player Name                    | Class    | Year         | RBI      |
| _   | Chad Morgan                    | Sr       | 2009         | .483           | 1   | Alex Gregory                     | Sr          | 2005         | 8         |     | Zach Costello                  | Sr       | 2007         | 37       |
| 2   | Brett Moore                    | Sr       | 2006         | .481           | 2   | Dan Bracht                       | Jr          | 2001         | 7         | 2   | Alex Gregory                   | Sr       | 2005         | 35       |
| 3   | Matt Murakami                  | Sr       | 2008         | .479           |     | Zach Costello                    | Sr          | 2007         | 7         | 3   | Reed Bromley                   | Sr       | 2008         | 34       |
| 4   | Scott Eastment                 | Sr       | 2005         | .470           |     | Chad Morgan                      | Sr          | 2009         | 7         |     | Chad Morgan                    | Sr       | 2009         | 34       |
| 5   | Alex Gregory                   | Sr       | 2005         | .468           | 5   | Mike Mitchell                    | Sr          | 2008         | 5         | 5   | Will Salva                     | Sr       | 2017         | 33       |
| 6   | Alex Gregory                   | Jr       | 2004         | .459           |     | Brett Bowers                     | Sr          | 2008         | 5         | 6   | Lucas Martinez                 | Jr       | 2012         | 32       |
| 7   | Peter Verdin                   | Jr       | 2007         | .458           |     | Reed Bromley                     | Sr          | 2008         | 5         | 7   | Matt Murakami                  | Jr       | 2007         | 31       |
| 8   | Tyler Casagrande               | Jr       | 2017         | .454           |     | Brett Moore                      | Sr          | 2006         | 5         | 8   | Dan Delmore                    | Sr       | 2001         | 30       |
| 9   | Zach Costello                  | Sr       | 2007         | .448           |     | Lansing Veeder                   | Jr          | 2010         | 5         | 9   | Alex Gregory                   | Jr       | 2004         | 29       |
| 10  | Will Salva                     | Sr       | 2017         | .440           |     | Matt Murakami                    | Sr          | 2008         | 5         |     | Brett Bowers                   | Jr       | 2007         | 29       |
| 0   | Daga Daysantaga                | (0.01)   | 75 01.4      |                | Day | hlaa                             |             |              |           | Tui | alaa                           |          |              |          |
|     | Base Percentage                |          |              | re Apps)       |     | Ibles Player Name                | Class       | V            | 20        |     | ples                           | Class    | V            | 20       |
|     | Player Name<br>Chad Morgan     | Sr       | Year<br>2009 | .593           |     | Tim McCormick                    | Class<br>Sr | 2008         | 2B<br>12  |     | Player Name Tyler Casagrande   | Jr       | Year<br>2017 | 3B<br>5  |
|     | Scott Eastment                 | Sr       | 2005         | .571           | 1   | Peter Verdin                     | Jr          | 2003         | 12        | 1   | Matt Murakami                  | Sr       | 2008         | 5        |
|     | Alex Gregory                   | Sr       | 2005         | .556           | 3   | Jack Cunningham                  | Jr          | 2015         | 11        |     | Will Naylor                    | Sr       | 2005         | 5        |
|     | Matt Murakami                  | Sr       | 2008         | .545           | 3   | Zach Costello                    | Sr          | 2007         | 11        | 4   | Andrew Page                    | Sr       | 2014         | 4        |
|     | Peter Verdin                   | Jr       | 2003         | .544           |     | Alex Bryant                      | Sr          | 2007         | 11        |     | Ryan Murakami                  | Sr       | 2014         | 4        |
|     | Chad Morgan                    | Jr       | 2007         | .537           | 6   | Matt Kianka                      | Jr          | 2011         | 10        |     | Brett Bowers                   | Jr       | 2010         | 4        |
| 7   | Tyler Casagrande               | Jr       | 2017         | .525           |     | Mitchell Aker                    | Sr          | 2012         | 10        |     | Trey McMenamin                 | Sr       | 2005         | 4        |
|     | Zach Costello                  | Sr       | 2007         | .519           |     | Alex Gregory                     | Jr          | 2004         | 10        |     | Chad Morgan                    | Jr       | 2008         | 4        |
|     | Reed Bromley                   | Sr       | 2008         | .518           |     | Tyler Costello                   | Sr          | 2010         | 10        |     | Alex Bryant                    | Sr       | 2011         | 4        |
|     | Tim McCormick                  | Jr       | 2007         | .516           |     | Scott Eastment                   | Sr          | 2005         | 10        |     | Peter Verdin                   | Sr       | 2008         | 4        |
|     | Andrew Page                    | Jr       | 2013         | .516           |     | 3 More Players tied with         | 10          |              |           |     |                                |          |              |          |
| Slu | gging Percentage               | (Min     | 75 Plat      | e Apps)        | Rur | s Scored                         |             |              |           | Hit | s                              |          |              |          |
|     | Player Name                    | •        | Year         | Slg%           | Rnk | Player Name                      | Class       | Year         | Runs      | Rnk | Player Name                    | Class    | Year         | Hits     |
|     | Alex Gregory                   | Sr       | 2005         | .924           |     | Peter Verdin                     | Sr          | 2008         | 42        | 1   | Matt Murakami                  | Sr       | 2008         | 46       |
|     | Zach Costello                  | Sr       | 2007         | .885           | 2   | Peter Verdin                     | So          | 2006         | 41        | 2   | Peter Verdin                   | Jr       | 2007         | 44       |
| 3   | Chad Morgan                    | Sr       | 2009         | .865           | 3   | Matt Murakami                    | Sr          | 2008         | 39        |     | Tyler Casagrande               | Jr       | 2017         | 44       |
| 4   | Matt Murakami                  | Sr       | 2008         | .833           | 4   | Alex Gregory                     | Sr          | 2005         | 38        | 4   | Chad Morgan                    | Sr       | 2009         | 43       |
| 5   | Reed Bromley                   | Sr       | 2008         | .765           | 5   | Peter Verdin                     | Jr          | 2007         | 35        |     | Jack Cunningham                | Sr       | 2016         | 43       |
| 6   | Brett Moore                    | Sr       | 2006         | .753           | 6   | Tyler Casagrande                 | Jr          | 2017         | 34        | 6   | Peter Verdin                   | So       | 2006         | 41       |
| 7   | Alex Gregory                   | Jr       | 2004         | .741           |     | Will Naylor                      | Sr          | 2005         | 34        |     | Will Naylor                    | Sr       | 2005         | 41       |
| 8   | Will Salva                     | Sr       | 2017         | .714           | 8   | Lansing Veeder                   | So          | 2009         | 33        | 8   | Will Salva                     | Sr       | 2017         | 40       |
| 9   | Will Naylor                    | Sr       | 2005         | .700           |     | Zach Costello                    | Sr          | 2007         | 33        |     | Dan Delmore                    | Sr       | 2001         | 40       |
| 10  | Scott Eastment                 | Sr       | 2005         | .699           | 10  | Richard Mancari                  | Sr          | 2012         | 32        | 10  | Alex Gregory                   | Jr       | 2004         | 39       |
|     | •                              |          |              |                | _   |                                  |             |              |           |     | 6 More Players tied with       | 39       |              |          |
|     | S (On Base% + Slug %)          |          |              | e Apps)        |     | nes Played                       |             |              |           | Sto | len Bases                      |          |              |          |
|     | Player Name                    |          | Year         | OPS 1.400      |     | Player Name                      |             | Year         | GP<br>2.4 |     | Player Name                    |          | Year         | SB       |
|     | Alex Gregory                   | Sr       | 2005         | 1.480          | 1   | Lucas Martinez                   | Jr          | 2012         | 34        | 1   | Samuel Freeborne               | Sr       | 2018         | 31       |
|     | Chad Morgan                    | Sr<br>c- | 2009         | 1.458<br>1.404 |     | Blake McCrea                     | Sr          | 2012         | 34<br>34  | 2   | Peter Verdin                   | So       | 2006         | 30<br>26 |
|     | Zach Costello                  | Sr<br>Sr | 2007         |                | 4   | Andrew Page                      | So          | 2012         |           | 3   | Will Naylor                    | Sr       | 2005         |          |
|     | Matt Murakami                  | Sr       | 2008         | 1.378          |     | Richard Mancari                  | Sr<br>c-    | 2012         | 33<br>32  | 4   | Peter Verdin<br>Michael Morgan | Jr       | 2007         | 20       |
|     | Reed Bromley<br>Scott Eastment | Sr<br>Sr | 2008<br>2005 | 1.284<br>1.270 | 5   | Clayton Baine<br>Jack Cunningham | Sr<br>Sr    | 2016<br>2016 | 32        | 5   | Karl Weimer                    | Jr<br>Sr | 2016<br>2001 | 16<br>16 |
| 7   |                                | Sr       | 2005         | 1.264          |     | Michael Morgan                   | Jr          | 2016         | 32        | 7   | TJ Guinan                      | Jr       | 2001         | 15       |
|     | Alex Gregory                   | Jr       | 2006         | 1.241          |     | Blake Banet                      | Sr          | 2016         | 32        | 8   | Peter Verdin                   | Sr       | 2003         | 14       |
| 9   | Will Salva                     | Sr       | 2004         | 1.228          |     | Michael Coritz                   | Sr          | 2012         | 32        | 9   | Mike Geraghty                  | Sr       | 2008         | 13       |
|     | Peter Verdin                   | Jr       | 2007         | 1.190          |     | Matt Murakami                    | So          | 2006         | 32        |     | Jack Cunningham                | Jr       | 2015         | 13       |
| 10  | . 230. 70.000                  | 31       |              |                |     | Mitchell Aker                    | Sr          | 2012         | 32        |     | 2 More Players tied with       |          | _515         | 13       |
| HR  | Frequency (AB per HR)          | (Min     | 75 Plat      | e Apps)        | Wa  |                                  |             |              |           | Hit | by Pitch                       |          |              |          |
| Rnk | Player Name                    |          | Year         | AB/HR          | Rnk | Player Name                      | Class       | Year         | ВВ        |     | Player Name                    | Class    | Year         | HbP      |
|     | Alex Gregory                   | Sr       | 2005         | 9.88           | 1   | Chad Morgan                      | Jr          | 2008         | 24        | 1   |                                | Sr       | 2016         | 11       |
| 2   | Dan Bracht                     | Jr       | 2001         | 11.43          |     | Chad Morgan                      | Sr          | 2009         | 24        | 2   | TJ Guinan                      | Jr       | 2003         | 10       |
| 3   | Zach Costello                  | Sr       | 2007         | 12.43          | 3   | Scott Eastment                   | So          | 2003         | 21        | 3   | Clayton Baine                  | Jr       | 2015         | 9        |
| 4   | Chad Morgan                    | Sr       | 2009         | 12.71          | 4   | Scott Eastment                   | Sr          | 2005         | 20        |     | Cody Reeves                    | Sr       | 2009         | 9        |
| 5   | Mike Mitchell                  | Sr       | 2008         | 14.40          |     | Brett Bowers                     | Sr          | 2008         | 20        |     | Blake McCrea                   | Sr       | 2012         | 9        |
| 6   | Brett Bowers                   | Sr       | 2008         | 15.60          |     | Reed Bromley                     | Sr          | 2008         | 20        | 6   | Peter Verdin                   | Sr       | 2008         | 7        |
| 7   | Reed Bromley                   | Sr       | 2008         | 16.20          | 7   | Reed Bromley                     | So          | 2006         | 19        |     | Samuel Freeborne               | Sr       | 2018         | 7        |
|     | Brett Moore                    | Sr       | 2006         | 16.20          |     | Dan Bracht                       | Jr          | 2001         | 19        | 8   | Willie McGuigan                | Sr       | 2017         | 6        |
|     | Tim McCormick                  | Jr       | 2007         | 17.00          |     | Michael Morgan                   | Jr          | 2016         | 19        |     | Tim McCormick                  | Jr       | 2007         | 6        |
| 10  | Lansing Veeder                 | Jr       | 2010         | 17.40          | 10  | Tim McCormick                    | Jr          | 2007         | 18        |     | Tyler Costello                 | Sr       | 2010         | 6        |
|     |                                |          |              |                |     | 4 More Players tied with         | n 18        |              |           | 1   | 3 More Players tied with       | 6        |              |          |
|     |                                |          |              |                |     | Undertail through 30             |             |              |           |     |                                |          |              |          |

Updated through 2018 Season

### PVI BASEBALL INDIVIDUAL CAREER BATTING RECORDS

| <b>Batting Average</b>   | (Min 1   | 50 Plat   | e Apps)   | Ho  | ne Runs   |   |  |  | Rui  | ns Batted In  |   |  |  |
|--|--|---|---|---|---|---|--|--|--|---|---|--|--|
| Rnk Player Name  | Yrs Fro  |   | Avg   |   | Player Name   | Yrs   | From-To  | HR   |  | Player Name   | Yrs   | From-To  | RBI  |
| 1 Alex Gregory   |  | 04-05   | .463  |   | Lansing Veeder  | 4   | 2008-11  | 14   |  | Lansing Veeder  | 4   | 2008-11  | 86   |
| 2 Chad Morgan  |  | 06-09   | .434  | 1   | Alex Gregory  | 2   | 2004-05  | 12   |  | Matt Murakami   | 3   | 2006-08  | 76   |
| 3 Peter Verdin   |  | 06-08   | .428  |   | Brett Bowers  | 4   | 2005-08  | 11   |  | Peter Verdin  | 3   | 2006-08  | 73   |
| 4 Brett Moore  |  | 03-06   | .420  | 4   | Zach Costello   | 2   | 2006-07  | 10   | 4  | Brett Bowers  | 4   | 2005-08  | 71   |
| 5 Will Naylor  |  | 03-05   | .395  |   | Reed Bromley  | 3   | 2006-08  | 10   | 5  | Reed Bromley  | 3   | 2006-08  | 69   |
| 6 Zach Costello  | 2 20   | 06-07   | .387  | 6   | Chad Morgan   | 4   | 2006-09  | 9  |  | Scott Eastment  | 4   | 2002-05  | 68   |
| 7 TJ Guinan  | 3 20   | 02-04   | .386  | 7   | Dan Bracht  | 2   | 2001-02  | 8  | 7  | Lucas Martinez  | 3   | 2011-13  | 67   |
| 8 Scott Eastment   | 4 20   | 02-05   | .382  |   | Tim McCormick   | 3   | 2006-08  | 8  | 8  | Chad Morgan   | 4   | 2006-09  | 66   |
| 9 Jack Cunningham  | 4 20   | 13-16   | .374  |   | Peter Verdin  | 3   | 2006-08  | 8  |  | Will Salva  | 4   | 2014-17  | 66   |
| 10 Reed Bromley  | 3 20   | 06-08   | .367  | 10  | Tyler Costello  | 4   | 2007-10  | 7  | 10   | Alex Gregory  | 2   | 2004-05  | 64   |
|  |  |   |   |   | 5 More Players tied wit   | h 7   |  |  |  |   |   |  |  |
| On Base Percentage   | (Min 15  | 50 Plat   | e Apps)   | Do  | ubles   |   |  |  | Trip   | ples  |   |  |  |
| Rnk Player Name  | Yrs Fro  | m-To  | OB%   | Rnk   | Player Name   | Yrs   | From-To  | 2B   | Rnk  | Player Name   | Yrs   | From-To  | 3B   |
| 1 Chad Morgan  | 4 20   | 06-09   | .555  | 1   | Peter Verdin  | 3   | 2006-08  | 30   | 1  | TJ Guinan   | 3   | 2002-04  | 9  |
| 2 Alex Gregory   | 2 20   | 04-05   | .529  | 2   | Jack Cunningham   | 4   | 2013-16  | 25   | 2  | Andrew Page   | 3   | 2012-14  | 8  |
| 3 Peter Verdin   | 3 20   | 06-08   | .512  |   | Lansing Veeder  | 4   | 2008-11  | 25   |  | Matt Murakami   | 3   | 2006-08  | 8  |
| 4 Brett Moore  | 4 20   | 03-06   | .500  | 4   | TJ Guinan   | 3   | 2002-04  | 22   | 4  | Will Naylor   | 3   | 2003-05  | 7  |
| 5 Reed Bromley   | 3 20   | 06-08   | .492  | 5   | Jack Morgan   | 3   | 2012-14  | 20   | 5  | Chad Morgan   | 4   | 2006-09  | 6  |
| 6 Scott Eastment   |  | 02-05   | .488  |   | John Ralston  | 3   | 2005-07  | 20   |  | Peter Verdin  | 3   | 2006-08  | 6  |
| 7 Zach Costello  |  | 06-07   | .471  |   | Scott Eastment  | 4   | 2002-05  | 20   |  | Trey McMenamin  | 4   | 2002-05  | 6  |
| 8 Tim McCormick  | 3 20   | 06-08   | .463  | 8   | Reed Bromley  | 3   | 2006-08  | 19   | 8  | Tyler Casagrande  | 3   | 2016-17  | 5  |
| 9 TJ Guinan  |  | 02-04   | .462  | 1   | Alex Gregory  | 2   | 2004-05  | 18   |  | Jack Cunningham   | 4   | 2013-16  | 5  |
| 10 Brett Bowers  | 4 20   | 05-08   | .456  |   | Will Naylor   | 3   | 2003-05  | 18   | 10   | Thomas Van de Houten  | 2   | 2012-13  | 4  |
|  |  |   |   |   | 2 More Players tied wit   | h 18  |  |  |  | 9 More Players tied with 4  |   |  |  |
| Slugging Percentage  | (Min 15  | 50 Plat   | e Apps)   | Rur   | ns Scored   |   |  |  | Hit  | S   |   |  |  |
| Rnk Player Name  | Yrs Fro  |   | Slg%  | Rnk   | Player Name   | Yrs   | From-To  | Runs   |  | Player Name   | Yrs   | From-To  | Hits   |
| 1 Alex Gregory   |  | 04-05   | .829  |   | Peter Verdin  | 3   | 2006-08  | 118  |  | Matt Carullo  | 4   | 1996-99  | 127  |
| 2 Zach Costello  | 2 20   | 06-07   | .742  | 2   | Lansing Veeder  | 4   | 2008-11  | 96   | 2  | Peter Verdin  | 3   | 2006-08  | 124  |
| 3 Chad Morgan  | 4 20   | 06-09   | .736  |   | TJ Guinan   | 3   | 2002-04  | 87   | 3  | Lansing Veeder  | 4   | 2008-11  | 116  |
| 4 Peter Verdin   |  | 06-08   | .655  | 4   | Matt Murakami   | 3   | 2006-08  | 80   |  | Scott Eastment  | 4   | 2002-05  |  |
| 5 Reed Bromley   | 3 20   | 06-08   | .649  | 5   | Scott Eastment  | 4   | 2002-05  | 74   |  | Jack Cunningham   | 4   | 2013-16  | 102  |
| 6 Brett Moore  | 4 20   | 03-06   | .649  | 6   | Brett Bowers  | 4   | 2005-08  | 73   | 6  | TJ Guinan   | 3   | 2002-04  | 101  |
| 7 Tyler Costello   | 4 20   | 07-10   | .631  | 7   | Will Naylor   | 3   | 2003-05  | 71   | 7  | Matt Murakami   | 3   | 2006-08  | 96   |
| 8 TJ Guinan  | 3 20   | 02-04   | .618  |   | Trey McMenamin  | 4   | 2002-05  | 71   | 8  | Brett Bowers  | 4   | 2005-08  | 88   |
| 9 Will Naylor  | 3 20   | 03-05   | .596  | 9   | Tim McCormick   | 3   | 2006-08  | 69   | 9  | Will Naylor   | 3   | 2003-05  | 86   |
| 10 Tim McCormick   | 3 20   | 06-08   | .592  | 10  | Andrew Page   | 3   | 2012-14  | 68   | 10   | Chad Morgan   | 4   | 2006-09  | 79   |
|  |  |   |   |   | Clayton Baine   | 4   | 2013-16  | 68   |  | 2 More Players tied with 75   | 9   |  |  |
| OPS (On Base% + Slug %)  | (Min 15  | 50 Plat   | e Apps)   | Gar   | nes Played  |   |  |  | Sto  | len Bases   |   |  |  |
| Rnk Player Name  | Yrs Fro  | m-To  | OPS   |   | Player Name   | Yrs   | From-To  | GP   |  | Plaver Name   | Yrs   | From-To  | SB   |
| 1 Alex Gregory   |  | 04-05   | 1.358   |   | Lansing Veeder  | 4   | 2008-11  |  | 1  | Peter Verdin  | 3   | 2006-08  | 64   |
| 2 Chad Morgan  | 4 20   | 06-09   | 1.291   | 1   | Scott Eastment  | 4   | 2002-05  | 112  | 2  | Will Naylor   | 3   | 2003-05  | 42   |
| 3 Zach Costello  |  | 06-07   | 1.213   | 3   | Clayton Baine   | 4   | 2013-16  | 109  | l  | TJ Guinan   | 3   | 2002-04  | 38   |
| 4 Peter Verdin   |  | 06-08   | 1.167   |   | Brett Bowers  | 4   | 2005-08  | 105  |  |   | 4   | 2002-05  | 34   |
| 5 Brett Moore  |  | 03-06   | 1.149   | 5   | Trey McMenamin  |   | 2002-05  | 103  | _  | Samuel Freeborne  |   | 2017-18  | 33   |
|  | 4 20   |   |   |   |   | 4   |  |  | 5  |   | 2   |  |  |
| 6 Reed Bromley   |  | 06-08   | 1.141   | 6   | Jack Cunningham   | 4   | 2013-16  | 94   | 5  | Jack Cunningham   | 2<br>4  | 2013-16  | 33   |
| <ul><li>6 Reed Bromley</li><li>7 TJ Guinan</li></ul>   | 3 20   |   | 1.141<br>1.081  |   | Jack Cunningham<br>Matt Murakami  |   |  |  |  |   |   | 2013-16<br>2012-14   |  |
| •  | 3 20<br>3 20   | 06-08<br>02-04  |   |   | _   | 4   | 2013-16  | 94   | 7  | Jack Cunningham<br>Andrew Page  | 4   | 2012-14  |  |
| 7 TJ Guinan<br>8 Tim McCormick   | 3 20<br>3 20<br>3 20   | 06-08   | 1.081<br>1.056  | 7   | Matt Murakami   | 4   | 2013-16<br>2006-08<br>2014-17  | 94<br>92   | 7  | Jack Cunningham   | 4<br>3<br>2   |  | 26<br>22   |
| 7 TJ Guinan  | 3 200<br>3 200<br>3 200<br>3 200   | 06-08<br>02-04<br>06-08   | 1.081   | 7   | Matt Murakami<br>Will Salva   | 4<br>3<br>4   | 2013-16<br>2006-08   | 94<br>92<br>92   | 7  | Jack Cunningham<br>Andrew Page<br>Michael Morgan  | 4<br>3  | 2012-14<br>2016-17   | 26<br>22<br>22   |
| 7 TJ Guinan<br>8 Tim McCormick<br>9 Will Naylor  | 3 200<br>3 200<br>3 200<br>3 200   | 06-08<br>02-04<br>06-08<br>03-05  | 1.081<br>1.056<br>1.046   | 7   | Matt Murakami<br>Will Salva<br>Peter Verdin   | 4<br>3<br>4<br>3  | 2013-16<br>2006-08<br>2014-17<br>2006-08   | 94<br>92<br>92<br>91   | 7  | Jack Cunningham<br>Andrew Page<br>Michael Morgan<br>Matt Murakami   | 4<br>3<br>2<br>3                                      | 2012-14<br>2016-17<br>2006-08  | 26<br>22<br>22   |
| 7 TJ Guinan<br>8 Tim McCormick<br>9 Will Naylor  | 3 200<br>3 200<br>3 200<br>3 200<br>4 200  | 06-08<br>02-04<br>06-08<br>03-05<br>07-10   | 1.081<br>1.056<br>1.046   | 7   | Matt Murakami<br>Will Salva<br>Peter Verdin<br>Lucas Martinez   | 4<br>3<br>4<br>3  | 2013-16<br>2006-08<br>2014-17<br>2006-08   | 94<br>92<br>92<br>91   | 7 8  | Jack Cunningham<br>Andrew Page<br>Michael Morgan<br>Matt Murakami   | 4<br>3<br>2<br>3                                      | 2012-14<br>2016-17<br>2006-08  | 26<br>22<br>22   |
| 7 TJ Guinan<br>8 Tim McCormick<br>9 Will Naylor<br>10 Tyler Costello   | 3 200<br>3 200<br>3 200<br>3 200<br>4 200  | 06-08<br>02-04<br>06-08<br>03-05<br>07-10   | 1.081<br>1.056<br>1.046<br>1.039  | 7<br>9<br>10  | Matt Murakami<br>Will Salva<br>Peter Verdin<br>Lucas Martinez   | 4<br>3<br>4<br>3<br>3   | 2013-16<br>2006-08<br>2014-17<br>2006-08<br>2011-13  | 94<br>92<br>92<br>91   | 7<br>8   | Jack Cunningham<br>Andrew Page<br>Michael Morgan<br>Matt Murakami<br>Clayton Baine  | 4<br>3<br>2<br>3<br>4                                 | 2012-14<br>2016-17<br>2006-08<br>2013-16   | 26<br>22<br>22<br>22   |
| 7 TJ Guinan 8 Tim McCormick 9 Will Naylor 10 Tyler Costello  HR Frequency (AB per HR)  | 3 200<br>3 200<br>3 200<br>4 200<br>4 200<br>Yrs Fro   | 06-08<br>02-04<br>06-08<br>03-05<br>07-10   | 1.081<br>1.056<br>1.046<br>1.039  | 7<br>9<br>10<br><b>Wa</b><br>Rnk                          | Matt Murakami<br>Will Salva<br>Peter Verdin<br>Lucas Martinez   | 4<br>3<br>4<br>3<br>3   | 2013-16<br>2006-08<br>2014-17<br>2006-08   | 94<br>92<br>92<br>91<br>90   | 7<br>8<br><b>Hit</b><br>Rnk                      | Jack Cunningham<br>Andrew Page<br>Michael Morgan<br>Matt Murakami<br>Clayton Baine<br>by Pitch  | 4<br>3<br>2<br>3<br>4                                 | 2012-14<br>2016-17<br>2006-08<br>2013-16   | 26<br>22<br>22<br>22   |
| 7 TJ Guinan 8 Tim McCormick 9 Will Naylor 10 Tyler Costello  HR Frequency (AB per HR) Rnk Player Name  | 3 200<br>3 200<br>3 200<br>4 200<br>(Min 15<br>Yrs Fro   | 06-08<br>02-04<br>06-08<br>03-05<br>07-10<br>50 Plat<br>pm-To<br>04-05  | 1.081<br>1.056<br>1.046<br>1.039<br>e Apps)<br>AB/HR<br>13.67   | 7<br>9<br>10<br><b>Wa</b><br>Rnk<br>1                     | Matt Murakami Will Salva Peter Verdin Lucas Martinez  Iks Player Name Scott Eastment  | 4<br>3<br>4<br>3<br>3<br>Yrs                                  | 2013-16<br>2006-08<br>2014-17<br>2006-08<br>2011-13<br>From-To<br>2001-05  | 94<br>92<br>92<br>91<br>90   | 7<br>8<br><b>Hit</b><br><u>Rnk</u>               | Jack Cunningham Andrew Page Michael Morgan Matt Murakami Clayton Baine  by Pitch Player Name  | 4<br>3<br>2<br>3<br>4<br>Yrs                          | 2012-14<br>2016-17<br>2006-08<br>2013-16<br>From-To<br>2013-16   | 26<br>22<br>22<br>22<br>22<br>HbP  |
| 7 TJ Guinan 8 Tim McCormick 9 Will Naylor 10 Tyler Costello  HR Frequency (AB per HR) Rnk Player Name 1 Alex Gregory   | 3 200<br>3 200<br>3 200<br>4 200<br>(Min 19<br>Yrs Free<br>2 200<br>2 200  | 06-08<br>02-04<br>06-08<br>03-05<br>07-10<br>50 Plat  | 1.081<br>1.056<br>1.046<br>1.039<br>e Apps)   | 7<br>9<br>10<br><b>Wa</b><br>Rnk<br>1                     | Matt Murakami<br>Will Salva<br>Peter Verdin<br>Lucas Martinez<br>Iks<br>Player Name   | 4<br>3<br>4<br>3<br>3<br>Yrs                                  | 2013-16<br>2006-08<br>2014-17<br>2006-08<br>2011-13  | 94<br>92<br>92<br>91<br>90   | 7<br>8<br><b>Hit</b><br>Rnk<br>1<br>2            | Jack Cunningham Andrew Page Michael Morgan Matt Murakami Clayton Baine  by Pitch Player Name Clayton Baine TJ Guinan  | 4<br>3<br>2<br>3<br>4<br>Yrs                          | 2012-14<br>2016-17<br>2006-08<br>2013-16   | 26<br>22<br>22<br>22<br>22<br>HbP<br>22<br>19                              |
| 7 TJ Guinan 8 Tim McCormick 9 Will Naylor 10 Tyler Costello  HR Frequency (AB per HR) Rnk Player Name 1 Alex Gregory 2 Zach Costello   | 3 200<br>3 200<br>3 200<br>4 200<br>(Min 15<br>Yrs Fro<br>2 200<br>2 200<br>4 200  | 06-08<br>02-04<br>06-08<br>03-05<br>07-10<br>50 Plat<br>pm-To<br>04-05<br>06-07   | 1.081<br>1.056<br>1.046<br>1.039<br>e Apps)<br>AB/HR<br>13.67<br>15.50  | 7<br>9<br>10<br><b>Wa</b><br>Rnk<br>1<br>2                | Matt Murakami Will Salva Peter Verdin Lucas Martinez  Iks Player Name Scott Eastment Chad Morgan  | 4<br>3<br>4<br>3<br>3<br>Yrs                                  | 2013-16<br>2006-08<br>2014-17<br>2006-08<br>2011-13<br>From-To<br>2001-05<br>2006-09   | 94<br>92<br>92<br>91<br>90<br>88<br>55<br>51   | 7<br>8<br><b>Hit</b><br>Rnk<br>1<br>2<br>3       | Jack Cunningham Andrew Page Michael Morgan Matt Murakami Clayton Baine  by Pitch Player Name Clayton Baine TJ Guinan  | 4<br>3<br>2<br>3<br>4<br>Yrs<br>4<br>3                | 2012-14<br>2016-17<br>2006-08<br>2013-16<br>From-To<br>2013-16<br>2002-04  | 26<br>22<br>22<br>22<br>22<br>HbP<br>22<br>19<br>18                        |
| 7 TJ Guinan 8 Tim McCormick 9 Will Naylor 10 Tyler Costello  HR Frequency (AB per HR) Rnk Player Name 1 Alex Gregory 2 Zach Costello 3 Tyler Costello  | 3 200<br>3 200<br>3 200<br>4 200<br>(Min 15<br>Yrs Fro<br>2 200<br>4 200<br>3 200  | 06-08<br>02-04<br>06-08<br>03-05<br>07-10<br>50 Plat<br>0m-To<br>04-05<br>06-07<br>07-10  | 1.081<br>1.056<br>1.046<br>1.039<br>e Apps)<br>AB/HR<br>13.67<br>15.50<br>18.57   | 7<br>9<br>10<br><b>Wa</b><br>Rnk<br>1<br>2                | Matt Murakami Will Salva Peter Verdin Lucas Martinez  Iks Player Name Scott Eastment Chad Morgan Brett Bowers Reed Bromley  | 4<br>3<br>4<br>3<br>3<br>3<br>Yrs                             | 2013-16<br>2006-08<br>2014-17<br>2006-08<br>2011-13<br>From-To<br>2001-05<br>2006-09<br>2005-08<br>2006-08   | 94<br>92<br>92<br>91<br>90<br>88<br>55<br>51<br>51                                     | 7<br>8<br><b>Hitt</b><br>Rnk<br>1<br>2<br>3<br>4 | Jack Cunningham Andrew Page Michael Morgan Matt Murakami Clayton Baine  by Pitch Player Name Clayton Baine TJ Guinan Peter Verdin   | 4<br>3<br>2<br>3<br>4<br>Yrs<br>4<br>3<br>3           | 2012-14<br>2016-17<br>2006-08<br>2013-16<br>From-To<br>2013-16<br>2002-04<br>2006-08<br>2006-08                                  | 26<br>22<br>22<br>22<br>22<br>HbP<br>22<br>19<br>18<br>13                  |
| 7 TJ Guinan 8 Tim McCormick 9 Will Naylor 10 Tyler Costello  HR Frequency (AB per HR) Rnk Player Name 1 Alex Gregory 2 Zach Costello 3 Tyler Costello 4 Reed Bromley 5 Dan Bracht  | 3 200<br>3 200<br>3 200<br>4 200<br>(Min 15)<br>Yrs Fro<br>2 200<br>4 200<br>3 200<br>2 200<br>2 200   | 06-08<br>02-04<br>06-08<br>03-05<br>07-10<br>50 Plat<br>0m-To<br>04-05<br>06-07<br>07-10<br>06-08<br>01-02                            | 1.081<br>1.056<br>1.046<br>1.039<br><i>AB/HR</i><br>13.67<br>15.50<br>18.57<br>18.80<br>19.00   | 7<br>9<br>10<br><b>Wa</b><br>Rnk<br>1<br>2                | Matt Murakami Will Salva Peter Verdin Lucas Martinez  Iks Player Name Scott Eastment Chad Morgan Brett Bowers Reed Bromley Jack Morgan  | 4<br>3<br>4<br>3<br>3<br>Yrs<br>4<br>4<br>4<br>3<br>3<br>3    | 2013-16<br>2006-08<br>2014-17<br>2006-08<br>2011-13<br>From-To<br>2001-05<br>2006-09<br>2005-08<br>2006-08<br>2012-14                                  | 94<br>92<br>92<br>91<br>90<br>88<br>55<br>51<br>51<br>44<br>43                         | 7<br>8<br><b>Hitt</b><br>Rnk<br>1<br>2<br>3<br>4 | Jack Cunningham Andrew Page Michael Morgan Matt Murakami Clayton Baine  by Pitch Player Name Clayton Baine TJ Guinan Peter Verdin Tim McCormick Blake McCrea  | 4<br>3<br>2<br>3<br>4<br>Yrs<br>4<br>3<br>3<br>3<br>2 | 2012-14<br>2016-17<br>2006-08<br>2013-16<br>From-To<br>2013-16<br>2002-04<br>2006-08<br>2006-08<br>2011-12                       | 26<br>22<br>22<br>22<br>22<br>HbF<br>22<br>19<br>18<br>13                  |
| 7 TJ Guinan 8 Tim McCormick 9 Will Naylor 10 Tyler Costello  HR Frequency (AB per HR) Rnk Player Name 1 Alex Gregory 2 Zach Costello 3 Tyler Costello 4 Reed Bromley 5 Dan Bracht 6 Chad Morgan  | 3 200<br>3 200<br>3 200<br>4 200<br>(Min 15<br>Yrs Frod<br>2 200<br>4 200<br>3 200<br>4 200<br>4 200<br>4 200                                    | 06-08<br>02-04<br>06-08<br>03-05<br>07-10<br>50 Plat<br>0m-To<br>04-05<br>06-07<br>07-10<br>06-08<br>01-02<br>06-09                   | 1.081<br>1.056<br>1.046<br>1.039<br><i>AB/HR</i><br>13.67<br>15.50<br>18.57<br>18.80<br>19.00<br>20.22                                | 7<br>9<br>10<br><b>Wa</b><br>Rnk<br>1<br>2                | Matt Murakami Will Salva Peter Verdin Lucas Martinez  Iks Player Name Scott Eastment Chad Morgan Brett Bowers Reed Bromley Jack Morgan Devon Adams  | 4<br>3<br>4<br>3<br>3<br>3<br>Yrs                             | 2013-16<br>2006-08<br>2014-17<br>2006-08<br>2011-13<br>From-To<br>2001-05<br>2006-09<br>2005-08<br>2006-08<br>2012-14<br>2013-16                       | 94<br>92<br>92<br>91<br>90<br>88<br>55<br>51<br>51<br>44<br>43<br>42                   | 7<br>8<br>Hit<br>Rnk<br>1<br>2<br>3<br>4<br>5    | Jack Cunningham Andrew Page Michael Morgan Matt Murakami Clayton Baine  by Pitch Player Name Clayton Baine TJ Guinan Peter Verdin Tim McCormick Blake McCrea Lansing Veeder   | 4<br>3<br>2<br>3<br>4<br>Yrs<br>4<br>3<br>3<br>3      | 2012-14<br>2016-17<br>2006-08<br>2013-16<br>2013-16<br>2002-04<br>2006-08<br>2006-08<br>2011-12<br>2008-11                       | 26<br>22<br>22<br>22<br>22<br>Hbf<br>22<br>19<br>18<br>13<br>11            |
| 7 TJ Guinan 8 Tim McCormick 9 Will Naylor 10 Tyler Costello  HR Frequency (AB per HR) Rnk Player Name 1 Alex Gregory 2 Zach Costello 3 Tyler Costello 4 Reed Bromley 5 Dan Bracht 6 Chad Morgan 7 Tim McCormick                                | 3 200<br>3 200<br>3 200<br>4 200<br>(Min 15<br>Yrs Frod<br>2 200<br>4 200<br>3 200<br>4 200<br>3 200<br>4 200<br>3 200<br>3 200                  | 06-08<br>02-04<br>06-08<br>03-05<br>07-10<br>50 Plat<br>pm-To<br>04-05<br>06-07<br>07-10<br>06-08<br>01-02<br>06-09<br>06-08          | 1.081<br>1.056<br>1.046<br>1.039<br><i>e Apps)</i><br>AB/HR<br>13.67<br>15.50<br>18.57<br>18.80<br>19.00<br>20.22<br>23.00            | 7<br>9<br>10<br><b>Wa</b><br>Rnk<br>1<br>2                | Matt Murakami Will Salva Peter Verdin Lucas Martinez  Iks Player Name Scott Eastment Chad Morgan Brett Bowers Reed Bromley Jack Morgan Devon Adams Lucas Martinez                               | 4 3 3 3 4 4 3 3   | 2013-16<br>2006-08<br>2014-17<br>2006-08<br>2011-13<br>From-To<br>2001-05<br>2006-09<br>2005-08<br>2006-08<br>2012-14<br>2013-16<br>2011-13            | 94<br>92<br>92<br>91<br>90<br>88<br>55<br>51<br>51<br>44<br>43<br>42<br>42             | 7<br>8<br>Hit<br>Rnk<br>1<br>2<br>3<br>4<br>5    | Jack Cunningham Andrew Page Michael Morgan Matt Murakami Clayton Baine  by Pitch Player Name Clayton Baine TJ Guinan Peter Verdin Tim McCormick Blake McCrea Lansing Veeder Matt Kianka                             | 4 3 2 3 4 4 Yrs 4 3 3 3 2 4 4                         | 2012-14<br>2016-17<br>2006-08<br>2013-16<br>2013-16<br>2002-04<br>2006-08<br>2006-08<br>2011-12<br>2008-11<br>2008-11            | 26<br>22<br>22<br>22<br>22<br>19<br>18<br>13<br>11<br>11<br>10             |
| 7 TJ Guinan 8 Tim McCormick 9 Will Naylor 10 Tyler Costello  HR Frequency (AB per HR) Rnk Player Name 1 Alex Gregory 2 Zach Costello 3 Tyler Costello 4 Reed Bromley 5 Dan Bracht 6 Chad Morgan 7 Tim McCormick 8 Brett Bowers                 | 3 200<br>3 200<br>4 200<br>(Min 15<br>Yrs Frod<br>2 200<br>4 200<br>3 200<br>4 200<br>3 200<br>4 200<br>4 200<br>4 200<br>4 200<br>4 200         | 06-08<br>02-04<br>06-08<br>03-05<br>07-10<br>50 Plate<br>04-05<br>06-07<br>07-10<br>06-08<br>01-02<br>06-09<br>06-08<br>05-08         | 1.081<br>1.056<br>1.046<br>1.039<br><i>AB/HR</i><br>13.67<br>15.50<br>18.57<br>18.80<br>19.00<br>20.22<br>23.00<br>23.27              | 7<br>9<br>10<br><b>Wa</b><br>Rnk<br>1<br>2<br>4<br>5      | Matt Murakami Will Salva Peter Verdin Lucas Martinez  Iks Player Name Scott Eastment Chad Morgan Brett Bowers Reed Bromley Jack Morgan Devon Adams Lucas Martinez Lansing Veeder                | 4 3 3 4 4 3 4 4 3 4   | 2013-16<br>2006-08<br>2014-17<br>2006-08<br>2011-13<br>From-To<br>2001-05<br>2006-09<br>2005-08<br>2006-08<br>2012-14<br>2013-16<br>2011-13<br>2008-11 | 94<br>92<br>92<br>91<br>90<br>8B<br>55<br>51<br>51<br>44<br>43<br>42<br>42<br>42       | 7<br>8<br>Hit<br>Rnk<br>1<br>2<br>3<br>4<br>5    | Jack Cunningham Andrew Page Michael Morgan Matt Murakami Clayton Baine  by Pitch Player Name Clayton Baine TJ Guinan Peter Verdin Tim McCormick Blake McCrea Lansing Veeder Matt Kianka Reed Bromley                | 4 3 2 3 4 4 3 3 2 4 4 3 3                             | 2012-14<br>2016-17<br>2006-08<br>2013-16<br>2013-16<br>2002-04<br>2006-08<br>2001-12<br>2008-11<br>2008-11<br>2006-08            | 26<br>22<br>22<br>22<br>22<br>22<br>19<br>18<br>13<br>11<br>11<br>10<br>10 |
| 7 TJ Guinan 8 Tim McCormick 9 Will Naylor 10 Tyler Costello  HR Frequency (AB per HR) Rnk Player Name 1 Alex Gregory 2 Zach Costello 3 Tyler Costello 4 Reed Bromley 5 Dan Bracht 6 Chad Morgan 7 Tim McCormick 8 Brett Bowers 9 Mike Mitchell | 3 200<br>3 200<br>4 200<br>(Min 15<br>Yrs Fro<br>2 200<br>4 200<br>3 200<br>4 200<br>4 200<br>4 200<br>4 200<br>4 200<br>4 200<br>4 200<br>4 200 | 06-08<br>02-04<br>06-08<br>03-05<br>07-10<br>50 Plat<br>pm-To<br>04-05<br>06-07<br>07-10<br>06-08<br>01-02<br>06-09<br>06-08<br>05-08 | 1.081<br>1.056<br>1.046<br>1.039<br>e Apps)<br>AB/HR<br>13.67<br>15.50<br>18.57<br>18.80<br>19.00<br>20.22<br>23.00<br>23.27<br>23.86 | 7<br>9<br>10<br><b>Wa</b><br>Rnk<br>1<br>2<br>4<br>5<br>6 | Matt Murakami Will Salva Peter Verdin Lucas Martinez  Iks Player Name Scott Eastment Chad Morgan Brett Bowers Reed Bromley Jack Morgan Devon Adams Lucas Martinez Lansing Veeder Trey McMenamin | 4<br>3<br>4<br>3<br>3<br>4<br>4<br>4<br>3<br>3<br>4<br>4<br>4 | 2013-16<br>2006-08<br>2014-17<br>2006-08<br>2011-13<br>From-To<br>2001-05<br>2006-09<br>2005-08<br>2012-14<br>2013-16<br>2011-13<br>2008-11<br>2002-05 | 94<br>92<br>92<br>91<br>90<br>8B<br>55<br>51<br>51<br>44<br>43<br>42<br>42<br>42<br>39 | 7<br>8<br>Hit<br>Rnk<br>1<br>2<br>3<br>4<br>5    | Jack Cunningham Andrew Page Michael Morgan Matt Murakami Clayton Baine  by Pitch Player Name Clayton Baine TJ Guinan Peter Verdin Tim McCormick Blake McCrea Lansing Veeder Matt Kianka Reed Bromley Michael Morgan | 4 3 2 3 4 4 3 3 2 4 4 3 2                             | 2012-14<br>2016-17<br>2006-08<br>2013-16<br>2013-16<br>2002-04<br>2006-08<br>2011-12<br>2008-11<br>2008-11<br>2006-08<br>2016-17 | 26<br>22<br>22<br>22<br>22<br>19<br>18<br>13<br>11<br>11<br>10<br>10       |
| 7 TJ Guinan 8 Tim McCormick 9 Will Naylor 10 Tyler Costello  HR Frequency (AB per HR) Rnk Player Name 1 Alex Gregory 2 Zach Costello 3 Tyler Costello 4 Reed Bromley 5 Dan Bracht 6 Chad Morgan 7 Tim McCormick 8 Brett Bowers                 | 3 200<br>3 200<br>4 200<br>(Min 15<br>Yrs Fro<br>2 200<br>4 200<br>3 200<br>4 200<br>4 200<br>4 200<br>4 200<br>4 200<br>4 200<br>4 200<br>4 200 | 06-08<br>02-04<br>06-08<br>03-05<br>07-10<br>50 Plate<br>04-05<br>06-07<br>07-10<br>06-08<br>01-02<br>06-09<br>06-08<br>05-08         | 1.081<br>1.056<br>1.046<br>1.039<br><i>AB/HR</i><br>13.67<br>15.50<br>18.57<br>18.80<br>19.00<br>20.22<br>23.00<br>23.27              | 7<br>9<br>10<br><b>Wa</b><br>Rnk<br>1<br>2<br>4<br>5<br>6 | Matt Murakami Will Salva Peter Verdin Lucas Martinez  Iks Player Name Scott Eastment Chad Morgan Brett Bowers Reed Bromley Jack Morgan Devon Adams Lucas Martinez Lansing Veeder                | 4 3 3 4 4 3 4 4 3 4   | 2013-16<br>2006-08<br>2014-17<br>2006-08<br>2011-13<br>From-To<br>2001-05<br>2006-09<br>2005-08<br>2006-08<br>2012-14<br>2013-16<br>2011-13<br>2008-11 | 94<br>92<br>92<br>91<br>90<br>8B<br>55<br>51<br>51<br>44<br>43<br>42<br>42<br>42       | 7<br>8<br>Hit<br>Rnk<br>1<br>2<br>3<br>4<br>5    | Jack Cunningham Andrew Page Michael Morgan Matt Murakami Clayton Baine  by Pitch Player Name Clayton Baine TJ Guinan Peter Verdin Tim McCormick Blake McCrea Lansing Veeder Matt Kianka Reed Bromley                | 4 3 2 3 4 4 3 3 2 4 4 3 3                             | 2012-14<br>2016-17<br>2006-08<br>2013-16<br>2013-16<br>2002-04<br>2006-08<br>2001-12<br>2008-11<br>2008-11<br>2006-08            | 26<br>22<br>22<br>22<br>22<br>22<br>19<br>18<br>13<br>11<br>11<br>10<br>10 |



### PVI BASEBALL INDIVIDUAL SEASON PITCHING RECORDS

| ERA (Earned Runs per 7 IP) | (Mi      | nimum  | 25 IP)  | Wins                      |           |          |      | Strikeouts                   |          |       |        |
|----------------------------|----------|--------|---------|---------------------------|-----------|----------|------|------------------------------|----------|-------|--------|
| Rnk Pitcher Name           |          | Year   | ERA     | Rnk Pitcher Name          | Class     | Year     | Wins | Rnk Pitcher Name             | Class    | Year  | K's    |
| 1 Will Naylor              | Sr       | 2005   | 0.27    | 1 Will Naylor             | Sr        | 2005     | 9    | 1 Tyler Costello             | Jr       | 2009  | 78     |
| 2 Thomas Russell           | Sr       | 2018   | 0.39    | 2 Thomas Russell*         | Sr        | 2018     | 8    | 2 Robbie Kidd                | Sr       | 2011  | 70     |
| 3 Jack Cunningham          | Sr       | 2016   | 0.53    | Mike Mitchell             | Jr        | 2007     | 8    | 3 Braedon Lawson             | Sr       | 2013  | 68     |
| 4 Kevin Kelly              | Sr       | 2016   | 0.59    | 4 Tyler Costello*         | So        | 2008     | 7    | 4 Steve Grodek               | Sr       | 2003  | 66     |
| 5 Drew Shaw                | So       | 2006   | 0.86    | Joseph Salzano*           | Jr        | 2012     | 7    | 5 Thomas Russell             | Sr       | 2018  | 64     |
| 6 Jack Weeks               | Sr       | 2018   | 1.00    | Braedon Lawson*           | Jr        | 2012     | 7    | 6 Will Naylor                | Sr       | 2005  | 62     |
| 7 Scott Eastment           | So       | 2003   | 1.06    | JD Polcari                | Sr        | 2006     | 7    | 7 JT Richardson              | Sr       | 2005  | 61     |
| 8 JT Richardson            | Jr       | 2004   | 1.08    | 8 Jonathan Bitto          | Sr        | 2011     | 6    | 8 Carter Spivey              | Sr       | 2018  | 55     |
| 9 Drew Shaw                | Sr       | 2008   | 1.14    | Drew Shaw                 | Sr        | 2008     | 6    | 9 Brett Moore                | Sr       | 2006  | 53     |
| 10 Thomas Russell          | Jr       | 2017   | 1.19    | Drew Shaw                 | Jr        | 2007     | 6    | 10 Jonathan Bitto            | Sr       | 2011  | 52     |
|                            |          |        |         | 4 More Pitchers tied with | h 6 (* in | this gro | oup) | 2 More Pitchers tied with    | 1 52     |       |        |
| WHIP (BB + Hits per IP)    | (Mi      | nimum  | 25 IP)  | Saves                     |           |          |      | Strikeout/BB Ratio           | (Mi      | nimum | 25 IP) |
| Rnk Pitcher Name           | Class    | Year   | WHIP    | Rnk Pitcher Name          | Class     | Year     | SVs  | Rnk Pitcher Name             | Class    | Year  | K/BB   |
| 1 Will Naylor              | Sr       | 2005   | .706    | 1 Michael Coritz          | So        | 2014     | 4    | 1 JT Richardson              | Sr       | 2005  | 12.20  |
| 2 Kevin Kelly              | Sr       | 2016   | .729    | Greg Wiegand              | Sr        | 2008     | 4    | 2 Kevin Kelly                | Sr       | 2016  | 10.00  |
| 3 Thomas Russell           | Jr       | 2017   | .750    | Mitchell Aker             | So        | 2010     | 4    | 3 JD Polcari                 | Jr       | 2005  | 7.50   |
| 4 Tim Newell               | Sr       | 2016   | .769    | Robbie Kidd               | So        | 2009     | 4    | 4 Brett Moore                | Jr       | 2005  | 6.80   |
| 5 Thomas Russell           | Sr       | 2018   | .788    | Pat Commins               | Jr        | 2001     | 4    | 5 Will Naylor                | Sr       | 2005  | 5.64   |
| 6 Drew Shaw                | Sr       | 2008   | .811    | 6 Michael Coritz          | Sr        | 2016     | 3    | 6 Jack Weeks                 | So       | 2016  | 5.60   |
| 7 Scott Eastment           | Sr       | 2005   | .821    | Greg Wiegand              | Jr        | 2007     | 3    | 7 Brett Moore                | Sr       | 2006  | 5.30   |
| 8 Braedon Lawson           | Sr       | 2013   | .822    | Peter Verdin              | Jr        | 2007     | 3    | 8 Braedon Lawson             | Sr       | 2013  | 5.23   |
| 9 Jack Weeks               | Sr       | 2018   | .833    | Kevin Kelly               | So        | 2014     | 3    | 9 Tyler Costello             | Jr       | 2009  | 5.20   |
| 10 JT Richardson           | Sr       | 2005   | .910    | Brett Moore               | Jr        | 2005     | 3    | Jack Cunningham              | Sr       | 2016  | 5.20   |
|                            |          |        |         | Reed Bromley              | Sr        | 2008     | 3    | 2 More Pitchers tied with    | 1 5.2    |       |        |
| Strikeouts/Gm (K per 7 IP) | (Mi      | nimum  | 25 IP)  | Games Pitched             |           |          |      | Innings Pitched              |          |       |        |
| Rnk Pitcher Name           |          | Year   | K/Gm    | Rnk Pitcher Name          | Class     | Year     | GP   | Rnk Pitcher Name             | Class    | Year  | IP     |
| 1 JT Richardson            | Sr       | 2005   | 10.50   | 1 Kevin Kelly             | So        | 2014     | 14   | 1 Steve Jones                | Sr       | 2002  | 65.7   |
| 2 Robbie Kidd              | Sr       | 2011   | 10.28   | Steve Jones               | Sr        | 2002     | 14   | 2 Mark Gunst                 | Sr       | 2012  | 61.3   |
| 3 Steve Grodek             | Sr       | 2003   | 9.90    | Jack Weeks                | So        | 2016     | 14   | 3 Joseph Salzano             | Jr       | 2012  | 59.7   |
| 4 Kevin Kelly              | Sr       | 2016   | 9.81    | Braedon Lawson            | Jr        | 2012     | 14   | 4 JD Polcari                 | Sr       | 2006  | 59.3   |
| 5 Tyler Costello           | Jr       | 2009   | 9.41    | 5 Patrick Gartlan         | Sr        | 2003     | 13   | 5 Steve Jones                | Jr       | 2001  | 59.0   |
| 6 Jeff Manthe              | Sr       | 2004   | 9.33    | Graeme Wright             | Sr        | 2017     | 13   | 6 Tyler Costello             | Jr       | 2009  | 58.0   |
| 7 Scott Eastment           | Sr       | 2005   | 9.25    | Will Naylor               | Sr        | 2005     | 13   | 7 Brett Moore                | Sr       | 2006  | 56.0   |
| 8 Braedon Lawson           | Sr       | 2013   | 9.10    | Robert Newell             | Sr        | 2012     | 13   | 8 Braedon Lawson             | Jr       | 2012  | 55.3   |
| 9 Carter Spivey            | Sr       | 2018   | 9.09    | Joseph Salzano            | Jr        | 2012     | 13   | 9 Thomas Russell             | Sr       | 2018  | 53.3   |
| 10 Brett Moore             | Jr       | 2005   | 9.04    | 10 10 Pitchers tied with  | ٠.        |          | 12   | 10 Jack Cunningham           | Sr       | 2016  | 53.0   |
|                            |          |        |         |                           |           |          |      |                              |          |       |        |
| Walks/Gm (BB per 7 IP)     | (Mi      | nimum  | 25 IP)  | <b>Games Started</b>      |           |          |      | Shut Outs                    |          |       |        |
| Rnk Pitcher Name           | Class    | Year   | BB/Gm   | Rnk Pitcher Name          | Class     | Year     | GS   | Pitcher Name                 | Class    | Year  | Sho    |
| 1 JT Richardson            | Sr       | 2005   | .86     | 1 Steve Jones             | Sr        | 2002     | 12   | 1 Mike Mitchell              | Jr       | 2007  | 4      |
| 2 Kevin Kelly              | Sr       | 2016   | .98     | 2 Jack Cunningham         | Sr        | 2016     | 11   | 2 Will Naylor                | Sr       | 2005  | 3      |
| 3 Joseph Salzano           | Jr       | 2012   | 1.06    | 3 Tyler Costello          | Jr        | 2009     | 10   | Thomas Russell               | Sr       | 2018  | 3      |
| 4 Liam McDonnell           | Jr       | 2016   | 1.09    | JD Polcari                | Sr        | 2006     | 10   | 4 Tyler Costello             | So       | 2008  | 2      |
| 5 JD Polcari               | Jr       | 2005   | 1.11    | Braedon Lawson            | Jr        | 2012     | 10   | Steve Grodek                 | So       | 2001  | 2      |
| 6 Joseph Salzano           | Sr       | 2013   | 1.13    | 6 Steve Jones             | Jr        | 2001     | 9    | Mike Mitchell                | Sr       | 2008  | 2      |
| 7 Brett Moore              | Sr       | 2006   | 1.25    | Braedon Lawson            | Sr        | 2013     | 9    | Thomas Russell               | Jr       | 2017  | 2      |
| 8 JD Polcari               | Sr       | 2006   | 1.30    | Liam McDonnell            | Sr        | 2017     | 9    | Carter Spivey                | Sr       | 2018  | 2      |
| 9 Jack Cunningham          | Sr       | 2016   | 1.32    | Will Naylor               | Sr        | 2005     | 9    | Joseph Salzano               | Sr       | 2013  | 2      |
| 10 Brett Moore             | Jr       | 2005   | 1.33    | Thomas Russell            | Sr        | 2018     | 9    | Joseph Salzano               | Jr       | 2012  | 2      |
|                            |          |        |         | 4 More Pitchers tied with |           |          | -    | Drew Shaw                    | Jr       | 2007  | 2      |
| Winning Percentage         | (Min     | imum ' | 5 Wins) | Complete Games            |           |          |      | Complete Game %              |          | nimum |        |
| Rnk Pitcher Name           |          |        | Win %   | Rnk Pitcher Name          | Class     | Year     | CG   | Rnk Pitcher Name             |          | Year  | CG%    |
| 1 Will Naylor (9-0)        | Sr       | 2005   | 1.000   | 1 Will Naylor             | Sr        | 2005     | 6    | 1 Will Naylor                | Sr       | 2005  | 67%    |
| Jonathan Bitto (6-0)       | Sr       | 2011   | 1.000   | Brett Moore               | Sr        | 2005     | 6    | Brett Moore                  | Sr       | 2005  | 67%    |
| Drew Shaw (6-0)            | Sr       | 2008   | 1.000   | 3 Mike Mitchell           | Jr        | 2007     | 5    | Jonathan Bitto               | Sr       | 2011  | 67%    |
| Mike Mitchell (5-0)        | Sr       | 2008   | 1.000   | Joseph Salzano            | Jr        | 2012     | 5    | 4 Mike Mitchell              | Jr       | 2007  | 63%    |
| 5 Thomas Russell (8-1)     | Sr       | 2018   | .889    | Mark Gunst                | Sr        | 2012     | 5    | 5 Joseph Salzano             | Jr       | 2012  | 56%    |
| Mike Mitchell (8-1)        | Jr       | 2013   | .889    | 6 Jonathan Bitto          | Sr        | 2012     | 4    | Mark Gunst                   | Sr       | 2012  | 56%    |
| 7 Tyler Costello (7-1)     | So       | 2007   | .875    | Joseph Salzano            | Sr        | 2011     | 4    | 7 Joseph Salzano             | Sr       | 2012  | 50%    |
| Joseph Salzano (7-1)       | Jr       | 2012   | .875    | Tyler Costello            | اد<br>Jr  | 2013     | 4    | 8 Tyler Costello             | So       | 2013  | 43%    |
| 9 Drew Shaw (6-1)          | Jr<br>Jr | 2012   | .857    | JD Polcari                | Sr        | 2009     | 4    | 9 Tyler Costello             | Jr       | 2008  | 40%    |
| 10 Drew Shaw (5-1)         | So       | 2007   | .833    | Steve Jones               | Sr<br>Sr  | 2006     | 4    | JD Polcari                   | Jr<br>Sr | 2009  | 40%    |
| Lansing Veeder (5-1)       | Jr       | 2010   | .833    | Steve Jones               | اد        | 2002     | 7    | 2 More Pitchers tied at 4    |          | 2000  | 70/0   |
| ransing vector (3.1)       | JI       | 2010   | .033    | I                         |           |          |      | 1 2 Word Fittiners tied at 4 | 0.070    |       |        |
|                            |          |        |         | Updated through 2         | 018 Se    | ason     |      |                              |          |       |        |
|                            |          |        |         |                           |           |          |      |                              |          |       |        |

### PVI BASEBALL INDIVIDUAL CAREER PITCHING RECORDS

| EDA (5   | ,      |                      | 50 (5)        | M/imp                              |        |                    |          | Chuileacuta                         |        |                      |                |
|--|--------|----------------------|---------------|------------------------------------|--------|--------------------|----------|-------------------------------------|--------|----------------------|----------------|
| ERA (Earned Runs per 7 IP) Rnk Pitcher Name                |        | Minimum :<br>From-To | 50 IP)<br>ERA | Wins Rnk Pitcher Name              | Vrc    | From-To            | Minc     | Strikeouts Rnk Pitcher Name         | Vrc    | From To              | K's            |
| 1 Thomas Russell   | 2      | 2017-18              | 0.74          | 1 Drew Shaw                        | 3      | 2006-08            | 17       | 1 Tyler Costello                    | 4      | 2007-10              | 170            |
| 2 Kevin Kelly  | 3      | 2017-16              | 0.99          | 2 Tyler Costello                   | 4      | 2007-10            | 15       | 2 Brett Moore                       | 4      | 2003-06              | 132            |
| 3 Drew Shaw  | 3      | 2006-08              | 1.37          | JD Polcari                         | 3      | 2004-06            | 15       | 3 Drew Shaw                         | 3      | 2006-08              | 126            |
| 4 Will Naylor  | 3      | 2003-05              | 1.41          | 4 Thomas Russell                   | 2      | 2017-18            | 14       | 4 Steve Grodek                      | 3      | 2001-03              | 123            |
| 5 Mike Mitchell  | 2      | 2007-08              | 1.50          | Joseph Salzano                     | 3      | 2011-13            | 14       | 5 Scott Eastment                    | 4      | 2002-05              | 122            |
| 6 Tim Newell   | 3      | 2014-16              | 1.58          | 6 Mike Mitchell                    | 2      | 2007-08            | 13       | 6 Jack Cunningham                   | 4      | 2013-16              | 111            |
| 7 John Wiltshire   | 2      | 2013-14              | 1.72          | Braedon Lawson                     | 2      | 2012-13            | 13       | 7 JD Polcari                        | 3      | 2004-06              | 109            |
| 8 Jack Cunningham  | 4      | 2013-16              | 1.75          | Jack Cunningham                    | 4      | 2013-16            | 13       | 8 Braedon Lawson                    | 2      | 2012-13              | 108            |
| 9 JT Richardson  | 2      | 2004-05              | 1.79          | 9 Will Naylor                      | 3      | 2003-05            | 12       | 9 Thomas Russell                    | 2      | 2017-18              | 100            |
| 10 Braedon Lawson  | 2      | 2012-13              | 1.82          | Lansing Veeder                     | 4      | 2008-11            | 12       | 10 Steve Jones                      | 2      | 2001-02              | 99             |
| WILLID (no . un  | ,      |                      | 50 (5)        | Brett Moore                        | 4      | 2003-06            | 12       | Chuiles and /DD Datio               |        |                      | -0 (D)         |
| WHIP (BB + Hits per IP) Rnk Pitcher Name                   |        | Minimum :<br>From-To | WHIP          | Saves Rnk Pitcher Name             | Vrc    | From-To            | SVs      | Strikeout/BB Ratio Rnk Pitcher Name |        | Minimum 5<br>From-To | K/BB           |
| 1 Thomas Russell   | 2      | 2017-18              | .771          | 1 Michael Coritz                   | 3      | 2014-16            | 9        | 1 JT Richardson                     | 2      | 2004-05              | 7.55           |
| 2 Will Naylor  | 3      | 2003-05              | .888          | 2 Greg Wiegand                     | 2      | 2007-08            | 7        | 2 Tyler Costello                    | 4      | 2007-10              | 4.72           |
| 3 Tim Newell   | 3      | 2014-16              | .905          | 3 Peter Verdin                     | 3      | 2006-08            | 6        | 3 Kevin Kelly                       | 3      | 2014-16              | 4.33           |
| 4 JT Richardson  | 2      | 2004-05              | .960          | 4 Reed Bromley                     | 3      | 2006-08            | 5        | 4 Jonathan Bitto                    | 3      | 2009-11              | 4.29           |
| 5 Kevin Kelly  | 3      | 2014-16              | .972          | 5 Robbie Kidd                      | 3      | 2009-11            | 4        | 5 Brett Moore                       | 4      | 2003-06              | 4.26           |
| 6 Yianni Tsiamis   | 2      | 2014-15              | 1.007         | Mitch Aker                         | 3      | 2010-12            | 4        | 6 JD Polcari                        | 3      | 2004-06              | 4.19           |
| 7 Braedon Lawson   | 2      | 2012-13              | 1.040         | Pat Commins                        | 2      | 2001-02            | 4        | 7 Will Naylor                       | 3      | 2003-05              | 4.10           |
| 8 Joseph Salzano   | 3      | 2011-13              |               | 8 Kevin Kelly                      | 3      | 2014-16            | 3        | 8 Scott Eastment                    | 4      | 2002-05              | 3.94           |
| 9 Tyler Costello   | 4      | 2007-10              |               | Brett Moore                        | 4      | 2003-06            | 3        | 9 Tim Newell                        | 3      | 2014-16              | 3.80           |
| 10 Jack Cunningham   | 4      | 2013-16              | 1.154         | Ben Garner                         | 2      | 2010-11            | 3        | 10 Joseph Salzano                   | 3      | 2011-13              | 3.67           |
|  |        |                      |               | Robert Newell                      | 2      | 2011-12            | 3        |                                     |        |                      |                |
| Strikeouts/Gm (K per 7 IP)                                 |        | Minimum :            |               | Games Pitched                      |        |                    |          | Innings Pitched                     |        |                      |                |
| Rnk Pitcher Name   |        | From-To              | K/Gm          | Rnk Pitcher Name                   |        | From-To            | GP       | Rnk Pitcher Name                    |        | From-To              | IP             |
| 1 Carter Spivey  | 3      | 2016-18              | 9.73          | 1 Brett Moore                      | 4      | 2003-06            | 38       | 1 Brett Moore                       | 4      | 2003-06              | 134.0          |
| 2 Jonathan Bitto   | 3      | 2009-11              | 9.13          | 2 Scott Eastment                   | 4      | 2002-05            | 34       | 2 Jack Cunningham                   | 4      |                      | 131.7          |
| 3 Tyler Costello   | 4      | 2007-10              | 9.08<br>8.97  | 3 Jack Cunningham<br>4 Kevin Kelly | 4      | 2013-16<br>2014-16 | 33<br>31 | 3 Tyler Costello<br>4 Steve Jones   | 4<br>2 | 2007-10<br>2001-02   | 131.0<br>124.7 |
| 4 Kevin Kelly<br>5 JT Richardson                           | 3<br>2 | 2014-16<br>2004-05   | 8.72          | Jack Weeks                         | 3      | 2014-16            | 31       | JD Polcari                          | 3      |                      | 124.7          |
| 6 Robbie Kidd  | 3      | 2004-03              | 8.44          | 6 Tim Newell                       | 3      | 2010-18            | 30       | 6 Drew Shaw                         | 3      |                      | 117.7          |
| 7 Will Naylor  | 3      | 2003-05              | 8.10          | 7 JD Polcari                       | 3      | 2004-06            | 29       | 7 Joseph Salzano                    | 3      | 2011-13              |                |
| 8 Jack Weeks   | 3      | 2016-18              | 8.06          | 8 Steve Grodek                     | 3      | 2001-03            | 28       | 8 Scott Eastment                    | 4      | 2002-05              | 113.0          |
| 9 Steve Grodek   | 3      | 2001-03              | 7.95          | Drew Shaw                          | 3      | 2006-08            | 28       | 9 Steve Grodek                      | 3      | 2001-03              | 108.3          |
| 10 Scott Eastment  | 4      | 2002-05              | 7.56          | Tyler Costello                     | 4      | 2007-10            | 28       | 10 Braedon Lawson                   | 2      | 2012-13              | 107.7          |
|  |        |                      |               |                                    |        |                    |          |                                     |        |                      |                |
| Walks/Gm (BB per 7 IP)                                     |        | Minimum :            |               | Games Started                      |        |                    |          | Shut Outs                           |        |                      |                |
| Rnk Pitcher Name   |        | From-To              |               | Rnk Pitcher Name                   |        | From-To            | GS       | Pitcher Name                        |        | From-To              | Sho            |
| 1 Joseph Salzano   | 3      | 2011-13              | 1.10          | 1 Jack Cunningham                  | 4      | 2013-16            | 25       | 1 Mike Mitchell                     | 2      | 2007-08              | 6              |
| <ul><li>2 JT Richardson</li><li>3 John Wiltshire</li></ul> | 2      | 2004-05<br>2013-14   | 1.16<br>1.32  | 2 Drew Shaw<br>3 Brett Moore       | 3<br>4 | 2006-08<br>2003-06 | 23<br>22 | 2 Thomas Russell<br>3 Will Naylor   | 2      | 2017-18<br>2003-05   | 5<br>4         |
| 4 JD Polcari   | 3      | 2013-14              | 1.46          | 4 Steve Jones                      | 2      | 2003-06            | 21       | Joseph Salzano                      | 3      | 2003-05              | 4              |
| 5 Tim Newell   | 3      | 2014-16              | 1.58          | Tyler Costello                     | 4      | 2007-10            | 21       | Drew Shaw                           | 3      | 2006-08              | 4              |
| 6 Brett Moore  | 4      | 2003-06              | 1.62          | 6 Braedon Lawson                   | 2      | 2012-13            | 19       | 6 Scott Eastment                    | 4      | 2002-05              | 3              |
| 7 Yianni Tsiamis   | 2      | 2014-15              | 1.66          | Steve Grodek                       | 3      | 2001-03            | 19       | 7 Kevin Kelly                       | 3      | 2014-16              | 2              |
| 8 Liam McDonnell   | 3      | 2015-17              | 1.75          | JD Polcari                         | 3      | 2004-06            | 19       | Carter Spivey                       | 3      | 2016-18              | 2              |
| 9 Scott Eastment   | 4      | 2002-05              | 1.92          | 9 Joseph Salzano                   | 3      | 2011-13            | 18       | Steve Grodek                        | 3      | 2001-03              | 2              |
| 10 Tyler Costello  | 4      | 2007-10              | 1.92          | 10 Thomas Russell                  | 2      | 2017-18            | 17       | Braedon Lawson                      | 2      | 2012-13              | 2              |
|  |        |                      |               | 2 More Pitchers tied               | with 1 | 7                  |          | Tyler Costello                      | 4      | 2007-10              | 2              |
| Winning Percentage   | (۸     | ∕lin 10 Dec          | isions)       | Complete Games                     |        |                    |          | Complete Game %                     | (1)    | ∕Iinimum 1           | 0 GS)          |
| Rnk Pitcher Name   | Yrs    | From-To              |               | Rnk Pitcher Name                   | Yrs    | From-To            | CG       | Rnk Pitcher Name                    | Yrs    | From-To              | CG%            |
| 1 Mike Mitchell (13-1)                                     | 2      | 2007-08              | .929          | 1 Joseph Salzano                   | 3      | 2011-13            | 9        | 1 Will Naylor                       | 3      | 2003-05              | 54%            |
| 2 Will Naylor (12-1)                                       | 3      | 2003-05              | .923          | Tyler Costello                     | 4      | 2007-10            | 9        | 2 Joseph Salzano                    | 3      | 2011-13              | 53%            |
| 3 Jonathan Bitto (9-1)                                     | 3      | 2009-11              | .900          | 3 Will Naylor                      | 3      | 2003-05            | 7        | 3 Mike Mitchell                     | 2      | 2007-08              | 47%            |
| 4 Drew Shaw (17-2)   | 3      | 2006-08              | .895          | Mike Mitchell                      | 2      | 2007-08            | 7        | 4 Tyler Costello                    | 4      | 2007-10              | 43%            |
| 5 Thomas Russell (14-3)                                    |        | 2017-18              | .824          | Scott Eastment                     | 4      | 2002-05            | 7        | 5 Scott Eastment                    | 4      | 2002-05              | 41%            |
| Joseph Salzano (14-3)                                      |        | 2011-13              | .824          | Steve Grodek                       | 3      | 2001-03            | 7        | 6 Steve Grodek                      | 3      | 2001-03              | 37%            |
| 7 Tim Newell (8-2)<br>Yianni Tsiamis (8-2)                 | 3<br>2 | 2014-16<br>2014-15   | .800<br>.800  | Steve Jones<br>Brett Moore         | 2<br>4 | 2001-02<br>2003-06 | 7<br>7   | 7 JT Richardson<br>8 Thomas Russell | 2      | 2004-05<br>2017-18   | 36%<br>35%     |
| Eric McGee (8-2)   | 2      |                      | .800          | 9 Thomas Russell                   | 2      | 2003-06            | 6        | 9 Steve Jones                       | 2      | 2017-18              | 33%            |
| 10 Tyler Costello (15-6)                                   | 4      | 2003-10              | .714          | JD Polcari                         | 3      | 2004-06            | 6        | 10 Brett Moore                      | 4      | 2001-02              | 32%            |
| JD Polcari (15-6)  | 3      | 2004-06              | .714          | Drew Shaw                          | 3      | 2006-08            | 6        |                                     | •      |                      | /-             |
|  |        |                      |               |                                    | 2040   |                    |          | ·                                   |        |                      |                |
|  |        |                      |               | Updated through                    | 2018 5 | eason              |          |                                     |        |                      |                |




# 2018 Final Stats


| ## Communication   Paramary States   Paramary St |                            |        |                |          |       |        |              | 1            | 5              | m    | as    | ek    | Baseball |       | ta    | <b>Statistics</b> | ti<br>C | (1)          |      | N            | 2018  | $\infty$ |       |       |      |       |       |      |         |         |          |              |      |
|--|----------------------------|--------|----------------|----------|-------|--------|--------------|--------------|----------------|------|-------|-------|----------|-------|-------|-------------------|---------|--------------|------|--------------|-------|----------|-------|-------|------|-------|-------|------|---------|---------|----------|--------------|------|
| Control Cont   |                            |        |                |          |       | B      | Satt         | ing          | જ              |      | ling  | Sta   |          | Grou  | ped t | y Plat            | e Appe  | earai        | secu | & Sc         | orted | by 0     | (Sd   |       |      |       |       |      |         |         |          |              |      |
| Samuel Freedome 31 118 66 31 37 2 2 0 0 450 866 0 550 80 0 450 80 0 560 80 0 450 80  | All Games: FINAL           |        | 4              | rim      | ary   | Stat   | S            |              |                | S    | ash L | ine / | OPS      | BA    | -     | _                 | la!     |              | S    | ecor         | ndary | Stat     | S     |       | E    | ase l | Runni | ing  | 7       | ieldi.  |          | ats          |      |
| 1.   1.   1.   1.   1.   1.   1.   1.  | <i>u</i> # Players – 2018  |        |                |          |       |        |              |              |                | BAvg |       |       |          |       |       |                   | _       | 1            | В    | HbP          | K's   | ac SF    | RoE   |       |      |       |       |      | Н       |         | В        |              | %pI: |
| Cherentonic Spikery 31 11 11 20 12 12 4 3 13 22 4 20 8 342 8 8 44 2 8 54 1 5 1 2 1 2 1 3 1 1 1 1 1 1 1 1 1 1 1 1 1 1   | 19 Samuel Freeborne        |        |                |          |       | , ,    | 2 2          | 0            |                |      |       |       | L.       |       |       |                   |         |              |      | 7            | 8     |          |       | 31    |      |       | l     | %001 |         |         |          |              | 000  |
| Courte Chances  29 07 27 12 24 0 1 16 301 428 0 26 2 8 10 3 304 2 865 5 65 6 5 6 9 6 9 6 1 2 6 1 10 0 0 0 0 0 0 0 0 0 0 1 1 1 1 1 1  | 15 J.P. Ottariano          |        |                |          |       | 7 6    | 4            | 0            | 13             |      |       |       |          |       | 214   |                   |         |              |      |              | 13    | 8        | က     | 47    | 0    | 9 2   | 0     | 82%  |         |         | 2 1      | 0            | 966  |
| Octionar Bussell 28 89 72 2 12 12 0 13 20 83 73 89 88 1 65 1 6 1 1 0 1 0 10 10 10 10 10 10 10 10 10 10   |                            |        |                |          |       | 00     | 7            |              | 28             |      | .393  |       |          |       | 288   | 7 5               |         |              |      |              | 20    | 3 0      | 2     | 51    | 0    | 0 6   | 0     | %001 | 22      |         | 0 0      | <del>-</del> | 000  |
| Through Rusself   28   87   28   12   13   13   13   13   13   13   13   |                            |        |                |          |       | 2 2    | 4            | _            | 16             |      | .427  |       |          |       | 351   |                   |         |              |      | 7            | 15    | 1        | 2     | 42    | 0    | 1     | 0     | %001 |         | •       | 8 7      | 9            | 919  |
| Devon-Cavackyy 31 101 185 16 20 5 0 10 1 225 30 224 6 27 224 6 27 17 19 2 9 6 2 1 10 1 10 10 10 10 10 10 10 10 10 10 10  |                            |        |                |          | 8     | 5      | <del>ر</del> | 0            |                |      | .337  |       |          |       | 152   | 4                 |         |              |      | 2            | 0     | 2 0      | က     | 4     | 0    | 1     | 0     | %001 |         | 17 1    | 4        | 9            | .985 |
| Second Column   Second Colum   |                            |        |                |          |       | 0      | 5            | 0            |                |      |       |       |          |       | 167   | 7 4               |         |              |      | 4            | 16    | 0        | 10    | 28    | 0    | 2 2   | 0     | 20%  | 41      | 38      | 2        | 0            | 976  |
| abek Orn-  30 90 70 12 9 0 0 0 4 129 315 129 443 071 2 378 0 0 9 16 3 14 0 0 0 10 10 10 10 10 10 10 10 10 10 10  |                            |        |                |          | 9     | 5 (    | 0 0          | 0            | -              | .224 | .297  | ·     |          |       | 179   | 2 3               |         |              | 5    | 0            | 13    | 2 0      | 7     | 35    | _    | 0 4   | _     | %001 | 36      | 3       | 8        | က            | .861 |
| Patrick Achty    23   33   27   12   8   2   0   0   8   296   474   370   795   335   5   2   0   1   2   2   2   2   2   0   0   0   1   2   2   2   2   2   2   2   2   2   |                            |        |                |          | 2     | 6      | 0 (          | 0            | 4              | .129 |       |       |          |       | 171   | 2 3               |         | 0            | 9 16 | က            | 4     | 1        | 9     | 20    | 0    | 9     | _     | %06  |         | 32 5    | 5        | 9            | .946 |
| State Street-bounds    1   |                            |        |                |          | 2     | 00     | 2 0          | 0            | 00             | .296 |       |       |          |       | 333   | 5 5               | 2%      | 2 1          | 0    | က            | 2     | 0        | 0     | 15    | 0    | 1     | 0     | %001 | 20      | 4       | 3        | _            | .850 |
| December   State   S   |                            |        |                | CI       | 7 1   | 2      | 1            | 0            | 4              | .286 |       |       |          |       | 286   | 4                 | 2%      | <del>+</del> | 3    | 0            | က     | 0        | က     | 25    | 0    | 1     | 0     | %001 |         | 95      | 2 4      | 0            | 960  |
| Meth Contix  Holiana Villatine   |                            |        |                | 0        | 0     | 0      | 3 0          | 0            | 00             | .204 | .264  | ď     |          |       | 250   | 2 3               | 2%      | 3            | 3    | _            | 15    | 0        | 2     | 31    | 0    | 0 0   | 0     |      |         | 14      | 7 3      | _            | .987 |
| Handle   H   |                            |        |                | _        | 2     | ) /    | 0 (          | 0            |                | .226 | .286  |       |          |       | 231   | 2 3               | %9      | 0            | 7    | 0            | 4     | _        | _     | 21    | က    | 1     | 0     | %001 | 31      | 5       | 3        | 2            | .903 |
| Thomas Wilshift  |                            | 9      | 0              | 10       | 4     | 0      | 0 (          | 0            |                | 000  | .500  |       |          |       | 000   | 0 4               | %0      | 0            | 4    | _            | 7     | 0        | 0     | 4     | 0    | 0 0   | 0     | 1    | က       | က       | 0 0      |              | .000 |
| Netk-Orthery Samma   | _                          | 4      | е<br>е         | က        | 0     | 2 (    | 0 1          | 0            | 2              | 799. | .667  | _     |          |       | 200   | 2                 | 33%     |              | 0    | 0            | 0     | 0        | 0     | က     | 0    | 0 0   | 0     | 1    | 0       | 0       | 0 0      | 0            |      |
| Nich Chiegge 5 6 8 6 2 2 0 0 0 1 333 550 339 580 580 6 50 50 50 50 50 50 50 50 50 50 50 50 50  | 7 Walker Warren            | 2      | ) 2            | 0        | က     | 0      | 0            | 0            | _              |      | 1.000 | -     | 1.00     | 0(    | 1     | 9 0               | 30%     | 0            | 0    | 8            | 0     | 0        | 0     | 0     | 0    | 1 0   | 0     | %001 | _       | <u></u> | 0 0      | 0            | .000 |
| Lice      |                            | 2      | 8              | 9        | 2     | 2 (    | 0            | 0            |                | .333 |       |       |          |       | 200   | 0                 | 20%     | 0            | 2    | 0            | 0     | 0 0      | 0     | က     | 0    | 0 0   | 0     | 1    | 7       | 2       | 5 0      | 0            | .000 |
| Harty Checkade   Santa Checkade   Sant   |                            | 4      | 2              | 4        | 3     | _<br>_ | 0            | 0            | 2              | .250 | .40(  |       |          |       | 250   | _                 | 50%     | 0            | 1    | _            | 2     | 0 0      | 0     | 7     | 0    | 2 0   | 0     | %001 | 4       | 2       | 0 2      | 0            | .500 |
| Harry Chekklader  3 2 1 1 0 0 0 0 1 0 0 0 0 0 0 0 0 0 0 0 0  |                            | 4      | 9              | 2        | _     | _      | 0            | 0            |                | .200 | .33   |       |          |       | 000   | 0                 | 33%     | 0            | _    | 0            | 7     | 0        | 0     | 4     | 0    | 0 0   | 0     |      | က       | 0       | 3 0      | `            | .000 |
| Andreckaa 5 5 3 2 0 0 0 0 0 0 0 0 0 0 0 0 0 0 0 0 0 0  |                            | က      | 2              | _        | _     | 0      | 0            | 0            |                | 000  | .500  |       |          |       | 000   | 0                 |         | 0            | 0    | 0            | 0     | 0        | 0     | 2     | 0    | 0 0   | 0     |      | 0       | 0       | 0 0      | 0            |      |
| Andrew Artignamo   5   |                            | 2      | 2              | က        | 2     | 0      | 0            | 0            | 0              | 000  | .40(  |       |          |       | 000   | 0                 |         | 0            | 0    | 0            | 0     | 0        | _     | 9     | 0    | 0 0   | 0     | 1    | 0       | 0       | 0 0      | 0            |      |
| Name      |                            | 2      | <del>-</del>   | _        | 0     | 0      | 0            | 0            | 0              | 000  |       |       |          | _     | 000   | 0                 |         | 0            | 0    | 0            | 0     | 0        | 0     | 0     | 0    | 0     | 0     | 1    | 14      | 4       | 0 0      | _            | .000 |
| Formation   Form   |                            | 2      | <del>.</del> . | <u> </u> | 0 (   | 0      | 0 (          | 0 0          | ~ <del>_</del> | 000  |       |       |          | _     | 000   | 0                 |         | 0            | 0    | 0            | 0     | 0        | 0     | 7     | 0    | 0 0   | 0     | 1    | 0       | 0       | 0 0      | 0            |      |
| Figure   F   | Jac                        |        |                |          |       |        |              |              |                |      |       |       |          |       |       |                   |         |              | _    |              | n     | 0        | 0     | m     | 0    | 0     | 0     | _    | _       |         |          | _            | 000  |
| Cames: FINAL   | PVI Totals:                |        |                |          |       |        |              | 3            | 144            |      |       | 1     |          | ╝     |       |                   |         |              | _    |              | 144   | 24 2     | 47    | 213   | 4    | 2 5   | 7     | _    | _       |         |          | 20           | 960  |
| Il Games: FINAL         Gp. 63 et closes         Prinary Stats         Secondary Stats         Win-Loss-Sv / ERA         Performance Averages         Pitchers - 2018  |                            |        |                |          |       |        |              |              |                | Pitc | hin   |       | ats      | (Gro  | npea  | by IP             | - Sor   | rted         |      | RA)          |       |          |       |       |      |       |       |      |         |         |          |              |      |
| Pitchers – 2018         GP GS GF CG Sho         IP Rns His SO BB         FR H NB         SB CS PIK SBN         Wp R N W L         WINNS SV/O ERA         WHIP FIT OBA         WINN S V/O ERA         WHIP FIT OBA         WINN S V/O ERA         WHIP FIT OBA         WINN S V/O ERA  | All Games: FINAL           |        |                | F        | rime  | ary :  | Stat.        | S            |                |      |       | Se    | cond     | ary S | tats  |                   | Win-L   | oss-         | _    | ERA          |       | Pe       | rforn | nanc  | e Av | erage | Se    | Pi   | itches/ | Gm & 1  | lst Pite | sh Str       | ike  |
| Thomas Russell 9 9 0 3 3 53.3 11 22 64 20 3 0 100% 4 0 100% 4 0 8-1 889 — 0.39 0.79 1.79 1.70 1.80 1.70 1.80 1.70 1.70 1.70 1.70 1.70 1.70 1.70 1.7  | <i>u</i> # Pitchers – 2018 |        | Б              |          |       |        | ns F         |              |                | _    | -     | НВ    | CS       |       | П     | Bk                |         | Win%         |      | ш            | Н     | JHIP.    | FIP   | OBA   |      |       |       | ш    |         |         |          | .к% Т        | ot P |
| Jack Weeks         9         7         1         1         4         2         5         1         6         0         1         3         4-1         800         1/1         1         0         0         8         1         3         4-1         800         1/1         1         0         0         0         1         2         4-1         800         1/2         1         6         0         1         8         4-1         800         1/2         1         6         0         1         0         4-1         800         1         1         6         0         1         0         1         1         6         0         1         0         1         1         0         1         1         0         1         1         0         0         1         1         0         0         0         1         0   |                            | 6      | 0              | 3        | 53    |        |              |              | 64             | 20   |       | 4     | 2 0      |       | %00   | 0 4               | 8-1     | .889         |      | 0            |       | 62.      | 1.79  | .120  |      |       |       |      |         |         |          |              | 746  |
| Nick Ortega 12 5 6 1 1 4 0.7 18 30 33 12 7 1 1 6 0 0 100% 3 0 4-1 .800 2/2 1.20 1.03 2.54 .195 5.7 2.8 2.1 100 170 62% 65% Carter Spivey 8 8 0 3 2 42.3 16 24 55 16 10 0 6 6 2 0 75% 4 0 4-3 .571 — 1.65 0.94 1.76 .160 9.1 3.4 2.6 103 175 62% 65% Carter Spivey 8 8 0 3 2 42.3 16 24 55 16 10 0 6 6 2 0 75% 4 0 4-3 .571 — 1.65 0.94 1.76 .160 9.1 3.4 2.6 10 1 2 6 0 0 1 1.7 6 11 9 0 6 1 0 0 0 0 0 0 0 0 0 0 0 0 0 0 0 0 0   |                            | 6 7    | ·              | _        | 42    |        |              | 25           | 25             | 9    | 0     | 0     | 8        | 0     | %68   | 23                | 4-1     | .800         |      | 7.           |       | .83      | 1.15  | .166  |      |       |       |      |         |         |          | %0           | 590  |
| Carter Spivey  8 8 0 3 2 42.3 16 24 55 16 10 0 6 6 2 0 75% 4 0 4-3 .571 — 1.65 0.94 1.76 .160 9.1 3.4 2.6 10 176 6 8 6 8 6 8 8 8 8 8 8 9 8 8 9 8 8 8 9 8 8 8 8   |                            | 12 5   | 9              | _        | 40    |        |              |              | 33             |      | 7     | _     | 0 9      | 0 10  | %00   | 3 0               | 4-1     | .800         |      | 7.           |       | .03      | 2.54  | .195  |      |       |       | •    |         |         |          | 2%           | 583  |
| Lucas Dell'Anno 11 2 6 0 0 17.0 5 11 14 7 5 0 1 10 0 100% 1 0 2-0 1.000 — 2.06 1.06 2.67 .186 5.8 2.0 2.9 110 68 51% 62% Richiel Smiechowski 8 0 6 0 0 11.7 6 11 9 0 6 1 0 2 1 0 67% 0 0 — 1/1 0.00 0 0.50 0.04 2.40 2.44 5.4 -999 0.0 98 45 62% 77% Richiel Smiechowski 8 0 6 0 0 0 11.7 6 11 9 0 6 1 0 0 0 0 — 1/1 0.00 0 0.50 0.06 .143 10.5 -999 0.0 98 7 29% 57% Richiel Smiechowski 8 0 6 0 0 0 0 0 0 0 0 0 0 0 0 0 0 0 0 0  |                            | &<br>& | 0              | 3        |       |        |              |              | 22             |      | 0     | 9     | 6 2      | 0     | %92   | 0 4               | 4-3     | .571         |      | 7.           |       | .94      | 1.76  | . 160 |      |       |       |      |         |         |          | 2%           | 623  |
| Richie Smiechowski 8 0 6 0 0 11.7 6 11 9 0 0 6 1 0 0 7 0 0 0 0 0 0 0 0 0 0 0 0 0 0 0 0   |                            | 11 2   | 9              | 0 0      |       | 0:     | 2            | <del></del>  | 4              | 7    | 5     | _     | 1 0      | 0 10  | %0C   | 1 0               | 2-0     | 1.000        | 1    | 2.0          |       | 90.      | 2.67  | . 186 |      |       |       | _    |         |         |          | 2%           | 268  |
| Matt Coritz 1 0 1 0 0 2.0 0 1 3 0 0 0 0 0 0 0 0 0 0 0 0 0 0 0 0  |                            | 8      | 9              | 0 0      | 7     | 7.     | 9            | <del>_</del> | 0              | 0    | 6     | 0     | 2 1      | 0     | 92%   | 0 0               | ī       | -            | 1/2  | 3.6          |       | 94       | 2.40  | .244  |      | (     |       |      |         |         |          | 1%           | 164  |
| Cortland Lawson 3 0 3 0 3 0 0 3.3 2 2 4 2 1 0 1 2 0 0 100% 0 0 1-1 500 1/2 2.09 1.42 9.143 8.4 2.0 4.2 15 17 59% 60% Patrick Ashby 1 0 0 0 0 0 1.3 9 5 0 0 5 0 4 0 0 0 0 0 0 0 0 0 0 0 0 1.3 9 5 0 0 5 0 4 0 0 0 0 0 0 0 0 0 0 0 0 0 0   |                            | 1 0    | -              | 0 0      |       | 0      | 0            | ~            | က              | 0    | 0     | 0     | 0 0      | 0     |       | 0 0               | I       |              | 1/1  | 0.           | 00    | 0.50     | -0.06 | .143  |      |       |       |      | 98      | 7 29    |          | %/           | 28   |
| Patrick Ashby 1 0 0 0 0 0.7 1 2 0 0 1 0 0 0 0 0.7 1 2 0 0 1 0 0 1 0 0 0 0 0 0 0 0 0 0 0 0  |                            | 3 0    | e              | 0        |       | 3.3    | η.           | 7            | 4              | 7    | 0     | _     | 2 0      | 0 10  | %00   | 0 0               | <u></u> | .500         |      | 2            | 10    | 1.20     | 2.99  | .143  |      |       |       |      | 51 1    |         |          | %0           | 72   |
| PVI Totals: 31 31 23 8 13 214.3 77 133 234 67 44 2 17 31 4 0 89% 13 3 24-7 774 6/9 1.44 0.93 1.97 771 7.6 3.5 2.2 102 874 62% 66%  |                            |        | 0 0            |          |       | ).(    | <u> </u>     | N L          | 0              | 0    | - 4   | 0 1   | 0 0      | 0 0   | %00   | 0 0               | 1-0     | 1.000        |      | 10.          | 50    |          | 3.20  | .500  |      |       |       |      |         |         |          | % 6          | 10   |
| 31 51 52 8 13 514.3 // 155 254 6/ 44 2 1/ 31 4 0 89% 13 5 24-/ 7/ 4 6/9 1.44 0.95 1.97 1/1 7.6 5.5 2.2 102 8/4 62% 66%   | 2                          |        |                |          |       |        |              | 0            |                |      |       | 1 4   |          |       |       | 0                 | 1       |              |      | 70.          |       |          | 1.10  | .400  |      | `     |       |      |         |         |          |              | 67   |
|  | PVI I Otals:               |        | 3              | 22       | 5 Z14 | 2      | :            | 33           | 234            | , /9 | 7 44  | 1/    | 4 12     | 0     | 89% 1 | 3                 | 7-4-7   | 1/4          | 6/9  | <del>-</del> | 4     | 93       | 1.97  | .1    | -    | - 1   | - 1   | _    |         | - 1     |          |              | 113  |













### Klima Orthodontics

Braces & Invisalign for Children & Adults

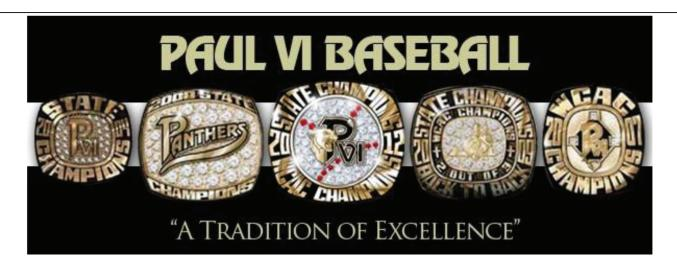
Dr. Rodney J. Klima & Dr. Kevin W. Toms

5204-B Lyngate Court, Burke, VA 22015

703-425-5125

www.klimaortho.com

**Complimentary Initial Consultation** 



# **MIAVERY Hess**



**Frances V. Irizarry** 

"All IN" with Frances Team

Top Producer, Certified Relocation Specialist Multi Million \$ Sales Club, 5 Star Professional Top Agents Washingtonian

5875 Trinity Pkwy., Suite 120 Centreville, VA 20120 703.967.7289

frances.irizarry.averyhess.com facebook.com/AllinwithFrancesTeam facebook.com/AveryHess Wishing our son
Carlos Irizarry #21,
all the players,
coaches and families
an AWESOME season.
GO PANTHERS!





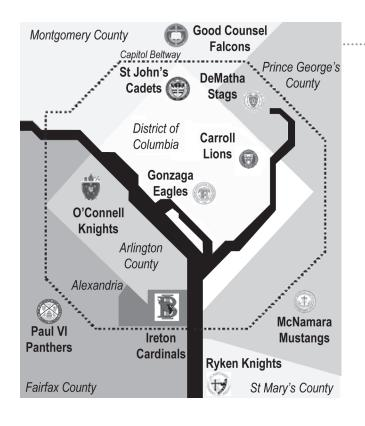


# Virginia Independent State Baseball Association of the VISAA

Virginia Independent State Baseball Association (VISBA) is comprised of approximately 80 different private high schools spanning the Commonwealth of Virginia. Schools are assigned to one of three different Divisions, based upon school size. Schools fielding VISBA Division I teams include:

| Benedictine                           | Bishop Ireton             | Bishop O'Connell         |
|---------------------------------------|---------------------------|--------------------------|
| Bishop Sullivan Catholic              | Blue Ridge School         | Cape Henry Collegiate    |
| Collegiate School                     | Episcopal High School     | Flint Hill               |
| Fork Union Military                   | Hargrave Military         | Liberty Christian School |
| Nansemond- Suffolk Academy            | Norfolk Academy           | Paul VI                  |
| Saint John Paul the Great Catholic HS | Potomac School            | Randolph Macon Academy   |
| St. Anne's- Belfield School           | St. Catherine's School    | St. Christopher's School |
| St. Gertrude's School                 | St. Stephen's & St. Agnes | The Madeira School       |
| Trinity Episcopal School              | Woodberry Forest School   |                          |

The diversity of VISBA participation precludes organized conference-style play during the regular season. A polling process based on team record and opponents issued to establish the top teams in each Division at several points during the regular season. At the close of the regular season, a single elimination tournament is conducted for the top eight teams to determine the State Champion for each Division.



# Washington Catholic Athletic Conference

Paul VI is a member of the Washington Catholic Athletic Conference (WCAC), widely regarded as one of the most competitive high school conferences in the Metro Area. WCAC teams regularly rank among the best in their sports, both locally and nationally. WCAC baseball is especially competitive, with multiple conference teams typically ranked among the area's finest. The ten high schools fielding WCAC baseball teams include:

| Bishop Ireton   | The Heights      |
|-----------------|------------------|
| Bishop McNamara | Bishop O'Connell |
| DeMatha         | Gonzaga          |

St. John's St. Mary's Ryken


Paul VI

**Good Counsel** 





### Panthers in the Pros

Paul VI Baseball has a rich history of sending players to the next level. Paul VI alumni have played in the SEC, the ACC and many other top conferences in the nation. Several have experienced the thrill of playing in the NCAA Regionals. Three have been drafted by MLB clubs and three have become pros. PVI is proud to have sent so many players to the college level and beyond.









**BRETT MOORE** 

### PVI Baseball alumni who have played (or been drafted by) professional baseball:

Mike Venafro '91 - Texas Rangers 29th Round (from James Madison University 1995); Played in the Major Leagues for the Rangers '99-01, A's '02, Rays '03, Dodgers '04 and Rockies '06. Mentioned in the movie "Money Ball."

Alex Gregory '05 - New York Mets 17th Round (from Radford University 2009); Played in the Minor Leagues (NY-Penn & South Atlantic) for NY Mets affiliates; Brooklyn Cyclones in 2009 and Savannah Sand Gnats in 2010.



Peter Verdin '08 - Washington Nationals 36th Round (from University of Georgia 2011); Did not sign and returned to UGA. Did not play professionally.

**Ben Garner '11** - Los Angeles Angels Free Agent (from James Madison University 2016)

Mitch Aker'12 - Arizona Diamondbacks Free Agent (from William & Mary and Utica Unicorns/USPBL 2016). Now with the Winnepeg Goldeyes of the American Association


**Robbie Kidd '11** - Birmingham-Bloomfield Beavers/United Shore Professional Baseball League (USPBL). Free Agent 2016. Now playing for Sullivan Explorers Empire Professional Baseball League.

Matt Kianka '11 - Fargo Morehead Redhawks/American Association (from U. South Carolina Beaufort) Free Agent 2016

**George Capen '13** - Seattle Mariners. Free Agent from Holy Cross.











# Panthers in College

### PVI Baseball alumni who are playing or played college baseball

### **NCAA Div. I**

Carter Spivey '18 - East Carolina

Thomas Russell'18 - Navy

Jack Weeks '18 - Georgetown

Michael Morgan'17 - James Madison University

Liam McDonnell'17 - James Madison University

Kevin Kelley '16 - James Madison University

Devon Adams '16 - Old Dominion University

Clayton Baine '16 - Radford University

Jack Cunningham '16 - Boston College

Michael Coritz'16 - U.S. Naval Academy

Trey Ramsey '15 - Princeton

George Capen '13 - College of the Holy Cross

Braedon Lawson '13 - St. Joseph's University

Thomas Van de Houten '13 - College of William & Mary

Mitch Aker'12 - College of William & Mary

Mark Gunst'12 - James Madison University

Damon Frezza '11 - Bucknell University

Ben Garner'11 - James Madison University

Robbie Kidd'11 - University of Tennessee

Lansing Veeder '11 - St. Joseph's University

Tyler Costello '10 - Radford University

Eric McGee'10 - Penn State

Josh Ruffin '10 - Duke University

Chad Morgan '09 - Virginia Tech

Cody Reeves '09 - Towson University

Brett Bowers'08 - East Carolina University, George Washington University

Ulliveisity

Mike McMenamin '08 - Virginia Tech

Matt Murakami '08- University of Maryland, George Washington

University

Peter Verdin '08 - University of Georgia

Greg Wiegand '08 - University of Dayton

Zach Costello '07 - University of Delaware, Radford University

Rob Lamas '06 - Virginia Military Institute, Radford University

Brett Moore '06 - Winthrop University, Mt. Saint Mary's University

Alex Gregory '05 - Radford University

Will Naylor '05 - Radford University

Sean Fitzgerald '04 - Marshall University

Jose Herrera '04 - University of Toronto (CANADA)

Dan Bracht '02 - George Mason University

Karl Weimer'01 - Lehigh University

Todd Boesson '00 - University of North Carolina - Chapel Hill

Tom McCarty '00 - College of Charleston

Matt Carullo '99 - Georgetown University

Chip Grawey '99 - University of North Carolina - Wilmington

### NCAA Div. I (cont.)

John McCarty '98 - College of Charleston

Dan Woodley '98 - James Madison & Western Carolina

Mike Venafro '91 - James Madison University

### **NCAA Div. II**

Brian Robbett '11 - Greensboro College

Dan Brosnan '05 - Wheeling Jesuit University

Chuck Evans '05 - Morehouse College

Trey McMenamin '05 - Wingate University

Ryne Bromley '04 - Shepherd University Greg Jones '00 - Emory University

Jimmy Torrell '98 - Emory University

### NCAA Div. III

Sam Freeborne '18 - University of Mary Washington

Will Salva '17 - Roanoke College

Jason Volpicelli'17 - Washington & Lee

Tim Newell '16 - Immaculatta University

Brady Moore '14 - Lynchburg College

Andy Page '14 - Millsaps College

Jon Wiltshire '14 - Millsaps College

Joe Salzano '13 - Catholic University of America

Tyler Alger '12 - Merchant Marine Academy

Alex Bryant'11 - St. Mary Washington University

Dan Savage '09 - Lynchburg College

Charles Beacom '09 - Ferrum College

Torey Mancari '09 - University of Mary Washington

Koji Marks '09 - Methodist University

Justin Puentes '09 - Lynchburg College

JD Polcari '06 - Salisbury University

JU FOICAIT OO - Salisbury Offiversity

JT Richardson '05 - Ferrum College

Brian Short '05 - Frostburg State University

Mike Geraghty '04 - Catholic University of America

Steve Grodek '03 - Mary Washington College

Aaron Ward '03 - Norwich University

Pat Commins '02 - Denison University

Steve Jones '02 - Ithaca College

Tim Bottomley '00 - Catholic University of America

Chris Bettini '98 - St. Mary's College

### Multiple/Mixed/NAIA/NJCAA

Stephen Adamson - Mercyhurst North East (NJCAA)

Matt Herzog '15 - Louisburg College (NJCAA)

Lucas Martinez'13 - Cal State San Bernadino (NCAA Div. II, Vanguard University (NAIA)

Reed Bromley '08 - Tennessee Wesleyan College (NAIA), Catawaba Valley CC (NJCAA), Frederick CC (NJCAA)

Tim McCormick '08 - St. John's University (NCAA Div. I), Frederick CC (NJCAA)

Mike Mitchell '08 - St. John's University (NCAA Div. I), Frederick CC (NJCAA), University of Maryland Baltimore County (NCAA Div. I)

Drew Shaw '08 - Temple University (NCAA Div. I), Eastern University (NCAA Div. III)

Scott Eastment '05 - Georgetown University (NCAA Div. I), Frostburg State University (NCAA Div. III)

T.J. Guinan '04 - Catonsville C.C. of Balt. Co. (NJCAA Div. II), Lander University (NCAA Div. II)

Gabe Ralston '03 - Frederick C.C. (NJCAA Div. II), Lebanon Valley College (NCAA Div. III)



### Panther Field

Baseball has been played at Panther Field since 1937, when the Fairfax High School Rebels first took the field at their newly built school. The construction of the campus was performed by the Works Progress Administration, providing badly needed jobs during the Great Depression. After World War II, the athletic complex was named "War Memorial Field" in honor of Fairfax graduates and other veterans lost during that conflict. The Fairfax staff developed a reputation during those years for thorough, careful maintenance of the baseball field, and it was used extensively for tournaments and other amateur play.

In the 1960s, when Fairfax High School moved to its current site, this facility was used as the North Campus of George Mason University. While the Patriots played here, fencing was improved and dugouts and batting cages installed. The dirt berm in left field that is a hallmark of the field—and the bane of many an outfielder over the years—was also installed to cover a low brick wall that had been a previous source of injuries.

The Diocese of Arlington purchased the facility in 1982, and the Paul VI Panthers first played here in the spring of 1983. Improvements from that period include the grandstand and lighting in left field, the pressbox, the flagpole, and the "Panther Pause" concession stand. The name "Panther Field" was added in 1999. Still recognized as one of the finest scholastic baseball venues in Northern Virginia and the WCAC, Panther Field continues its renewal process. A new scoreboard was installed in 2001; the playing surface underwent extensive rehabilitation in 2002, with installation of new dirt and sod in the infield and Bermuda grass in the outfield; and new netting was added above the backstop in 2003.

After completion of the new school gymnasium in the fall of 2003, the complex received a significant face lift entering the 2004 season. The dugouts were renovated and lengthened, and the press box was expanded to include clubhouse and locker facilities. 2005 saw improvements to the backstop netting and clubhouse interior, and a complete rebuild of the batting cages was completed in 2006. Significant portions of the year-to-year maintenance are performed on a volunteer basis by players, parents, and fans at two or three "Field Day" weekends in Late February and early March. The continuing generosity and hard work of the boosters, sponsors, and fans will permit Panthers Baseball to host opponents at one of the finest high school baseball facilities in the area for years to come. Truly a first-class field for a first-class program!

Paul VI is one of only two schools in the conference able to host a night game at all. Day games are great, but nothing beats the thrill and excitement of a game under the lights! While we are just a few years from moving to a beautiful new, state of the art campus and ballpark in Loudoun County, Paul VI Baseball currently boasts one of the finest baseball facilities in the area. Panther Field is an exciting and professional environment to practice and play. Home crowds regularly fill the bleachers around the complex!



### THE PANTHER FIELD BASEBALL COMPLEX INCLUDES:

- Fully enclosed, lighted, Major League size field with seating for over 2,500 fans.
- Professional grounds maintenance by Game Day Inc.
- Patriot Bermuda grass playing surface reinstalled in 2015.
- State of the art, underground irrigation and drainage system.
- Major League quality batting practice "turtle" and array of professional screens.
- 1,600 square foot "press box & clubhouse" facility directly behind home plate with lockers, storage space and a coaches office.
- Upgraded sound system for announcing and music.
- Enlarged home dugout with new benches, bat rack, helmet rack and adequate equipment space.
- Two 90'x 20' artificial turf batting and pitching facilities.
- Multiple hitting stations set up to accommodate 20 hitters at one time.

Panther Field is the only on-campus home field in the WCAC with lights!

### PANTHER FIELD DIMENSIONS

| Right Field Foul Line: 342' | Right Field Fence: 8'                         |
|-----------------------------|---|
| Right Center Field: 367'    | Center Field Fence: 16'                       |
| Center Field: 430'          | Left Field Fence: 4' (Plus Berm)              |
| Left Center Field: 345'     | Infield Surface: Bermuda & "Camden Yards Mix" |
| Left Field Foul Line: 305'  | Outfield Surface: Bermuda Grass               |




# **New Loudoun County Campus**


PVI's athletic facilities in Loudoun County will be unparalleled in the Greater Washington Metropolitan area. The baseball facility will include a brand new, major league size, fully lighted, artificial turf (Field Turf) baseball field with a press box, pa system, bleachers, and batting cage areas. As of now, Paul VI Catholic High School will be the only WCAC school with a lighted, artificial turf field on campus, and one of only two schools in the area to have such a luxury. The new school will also feature the Panther Athletic Center: housing two gymnasiums, a wrestling room, coaches and administrative offices, a weight room/fitness center, multiple locker rooms, classrooms, a dance studio, athletic training room, concessions, the athletic hall of fame,

and much more!



### New Baseball Field will be available for use in Spring 2020 "Field Turf" with Lights





# Varsity Head Coach


### **BILLY EMERSON**

### 17th year at PVI (13th as Varsity Head Coach)

Billy Emerson returned as varsity head coach 2 years ago after guiding the JV to perfect 20-0 record in 2016, following three years completely away from coaching. His 2018 Varsity Panthers finished 24-7, falling in the WCAC semifinals and the state semifinals, ranked locally and nationally. He was a finalist for NOVA Baseball Magazine Coach of the Year. After a standout area high school and college baseball career that ended at George Mason University, Emerson was drafted into professional baseball in 1994 and played for the Class 'A' Newark Buffalos of the Frontier League. In 1995 he was offered several opportunities to continue playing professional baseball but opted to complete his college degree, work as a scout for the Houston Astros while beginning a career in education and coaching.

Emerson's first varsity head coaching job was at T.C. Williams High School where he led the Titans to their best season in school history in 1998, earning him honors as Northern Virginia's Coach of the Year. Emerson stepped away from his head coaching duties in 1999 to accept a promotion as Assistant Athletic Director at his alma mater: James Madison High School in Vienna, VA. During this time he kept a hand in baseball, assisting at Madison and in the Clark Griffith Collegiate Baseball League.

Emerson left Madison in the summer of 2002 to become Head Coach at Paul VI. His 10 seasons at PVI were extremely successful, yielding an average of 22 wins per season, 3 Washington Catholic Athletic Conference Championships, 4 VISAA State Championships, and multiple national rankings. He is the all-time leader in coaching wins at PVI with a record of 262-104 (.716), and has an overall varsity head coaching record of 283-143 (.664). He has been named "Coach of the Year" by the WCAC (twice), The Washington Post (All Met), The Washington Examiner, the Washington DC Homeplate Club, the VISAA (twice), and was one of 8 finalists for Baseball America National Coach of the Year in 2008. His players have garnered numerous All-Conference, All-State, and All-Met honors along the way, including Academic All-State selections, as well as the 2008 and 2009 State Player of the Year selections. Emerson has guided hundreds of his student-athletes to college



and professional baseball in the past 20+ years.

Billy spent seven summers in the Clark Griffith Collegiate Baseball League as an Assistant Coach, Manager, and General Manager. From 2006-2009 he managed 315 games (high school and collegiate combined), winning 226. Emerson was the only coach in America to guide a nationally ranked high school team and a nationally ranked summer collegiate team in the same year, (2008 and 2009). He also coached the "South Team" in the Mid-Atlantic High School All-Star Game from 2005-2008 and has worked in scouting and operations for the Houston Astros, Detroit Tigers and the Washington Nationals. In the summer of 2010 Emerson assumed his role as Athletic Director at PVI where he has led a nationally recognized athletic program that has produced 30 Conference or State Championships and over 200 college studentathletes during his tenure. Billy has been married to his wife Lisa for 23 years. The couple resides in Vienna with their children: Amanda (PVI Class of '17), Haley (PVI Class of '19) and William IV (12 years old). Emerson's father Bill is a legendary hall of fame bluegrass musician.



### Elizabeth Sullivan, CFP<sup>TM</sup>

With so many voices clamoring for your attention, it's hard to know who really has your best interests at heart.

At Elizabeth Sullivan Financial, we believe in the power of one voice ... yours.

We're different because we don't do all the talking ... you do.

Elizabeth Sullivan, CFP<sup>TM</sup> Registered Principal

703-591-5021 <u>ESullivan@CeteraAdvisors.com</u> <u>www.ElizabethSullivan.com</u>

3600 Chain Bridge Road, Suite 16 Fairfax VA 22030

Securities and Advisory Services offered through Cetera Advisors LLC, *member FINRA*, *SIPC*, a broker/dealer and a Registered Investment Advisor. Cetera is under separate ownership from any other named entity.

# Varsity Assistant Coaches

### **GREG KNOWLES**

### VARSITY ASSISTANT COACH 2nd Year at PVI

Coach Knowles has been coaching baseball at the youth and high school level for more than two decades. In addition to coaching at the high school level, Coach Knowles has focused on youth baseball, coaching both travel baseball and



recreational baseball in Arlington, VA. In 2016, his 12U travel team, the Arlington Storm, won the Virginia State Championship, and was runner up in the Cooperstown Dreams Park tournament out of 104 teams. Coach Knowles has also taught high school biology and chemistry for 17 years.

Prior to his coaching and teaching career, Coach Knowles pitched 5 seasons in the minor leagues. He played for the St. Louis Cardinals and Baltimore Orioles organizations, reaching AA with the Bowie Baysox. Prior to his professional baseball career, Coach Knowles pitched for the University of Miami Hurricanes on a baseball scholarship. An All-American, he helped the Hurricanes reach the College World Series twice, winning a CWS game against Cal State Fullerton as a freshman. While at Miami, he played summer ball in the Great Lakes League and the premiere Cape Cod League.

As a senior at Cardinal Gibbons High School, he led his team to win the Florida State Championship, compiling a 17-1 record along the way, and earning All-State and All-Region first team honors. Coach Knowles was drafted by the Milwaukee Brewers following his senior year but chose to attend the University of Miami.

Greg has been married to his high school sweetheart, Kerry, for 26 years. The couple resides in Arlington with their children: Haley (18 years old), Nathan (15 years old), and Carson (12 years old); and fun-loving Dobermanns, Keira and Penny. Coach Knowles is in his first year teaching in the science department at PVI.

### STEVE ROBINSON

### VARSITY ASSISTANT COACH 11th year at PVI

Steve Robinson has been coaching baseball in Northern Virginia for more than two decades. An original member of Coach Emerson's PVI staff, he returns for his 10th season at PVI. Coach Robinson helped the varsity and was the



assistant head coach for the JV team at PVI from 2003 to 2010, posting three JV regular season championships and eight straight winning seasons, including a perfect 19-0 record in 2005.

Steve was also a member of Coach Emerson's staff at Annandale High School in the late 1990's. Additionally, he began coaching baseball in Vienna, taking Babe Ruth teams to 5 consecutive district championships.

Steve is a graduate of Marshall High School, where he was senior class president, and a graduate with honors from Kansas State and Virginia Tech with a Master's Degree in Architecture. He is an award winning Architect who resides in Vienna and has been married for almost 30 years to his college sweetheart, Colette.

# Varsity Assistant Coaches

# TONY SALGADO VARSITY ASSISTANT COACH 12th year at PVI

Tony Salgado grew up in Alexandria, played baseball at T.C. Williams High School and then attended George Mason University. Upon completing



his playing career, he began teaching kids his love of the game thru coaching. He began his coaching career at Annandale High School and then T.C. Williams High School. In 2003 he joined the coaching staff at Paul VI and coached for 9 years. He rejoined the staff at PVI for the 2016 season, working mainly with catchers in the program. Coach Salgado has also coached a few local youth teams, as well as with three different collegiate teams in the now defunct Clark Griffith Summer Wood Bat League (Vienna Senators, Fairfax Nationals and Carney Pirates). He is also on staff at Rip City in the Dulles South area. In addition to coaching, Coach Salgado works for Fairfax County Public Schools as a Middle School Administrator. Coach Salgado brings his wide array of experiences as a coach and teacher back to the PVI program in hopes of winning another Championship. Coach Salgado and his family live in South Riding, right near the future home of PVI. He and his wife, Suzie, have three kids: Emma (9), Shane (5), and Luke (4).

### LANSING VEEDER VARSITY ASSISTANT COACH 1st year at PVI

Paul VI alumnus, Lansing returns to coach at his alma mater. Born and raised in Falls Church, Lansing played four years for the PVI program as a




Varsity letterman each year before continuing his career at Saint Joe's University.

While at PVI he was a part of the 2008 State Championship team as well as the 2009 Conference and State Champions. At SJU, he used his versatility to play a utility role as a middle infielder, outfielder, and pitched out of the bullpen as the teams set-up man and closer.

Lansing has taken his experience as a player into his career as a coach, instructor, and consultant for players and teams from youth through the professional ranks. His passion for teaching and mentoring baseball players has brought him back to PVI where he looks to guide our players to become an asset to the team and contributing members of society. He will be marrying his high school sweetheart, Kristin, this spring.

# 2019 Varsity Team



## Paul VI Panthers 2019 Varsity Baseball Schedule

| Sunday    | March 10     | @ Hartsville, SC                                      | 2:00pm  |
|-----------|--------------|---|---------|
| Wednesday | March 13     | GEORGETOWN PREP                                       | 5:00pm  |
| Thursday  | March 14     | WILSON  | 4:00pm  |
| Thursday  | March 14     | WILSON  | 7:00pm  |
| Tuesday   | March 19     | @ Flint Hill  | 4:30pm  |
| Thursday  | March 21     | MCNAMARA*   | 5:00pm  |
| Saturday  | March 23     | RYKEN*  | 11:00am |
| Tuesday   | March 26     | @ Ireton*   | 6:00pm  |
| Wednesday | March 27     | @ Battlefield   | 6:00pm  |
| Friday    | March 29     | @ George Mason  | 6:00pm  |
| Saturday  | March 30     | BROOKE POINT  | 11:00am |
| Tuesday   | April 2      | @ McNamara*   | 4:30pm  |
| Thursday  | April 4      | @ O'Connell*  | 4:30pm  |
| Saturday  | April 6      | IRETON*   | 11:00am |
| Monday    | April 8      | @ DeMatha*  | 4:30pm  |
| Wednesday | April 10     | CENTREVILLE   | 5:30pm  |
| Saturday  | April 13     | @ Ryken*  | 11:00am |
| Tuesday   | April 16     | ST. JOHN'S*   | 5:00pm  |
| Thursday  | April 18     | @ Gonzaga*  | 7:00pm  |
| Saturday  | April 20     | @ Good Counsel*                                       | 11:00am |
| Tuesday   | April 23     | @ Miller School                                       | 4:30pm  |
| Wednesday | April 24     | @ Potomac School                                      | 4:30pm  |
| Thursday  | April 25     | O'CONNELL*  | 5:00pm  |
| Saturday  | April 27     | THE HEIGHTS*  | 11:00am |
| Monday    | April 29     | BENEDICTINE   | 5:30pm  |
| Thursday  | May 2        | WCAC Play-in Round (at higher seed)                   | TBD     |
| Saturday  | May 4        | WCAC Quarterfinal (at higher seed)                    | TBD     |
| Mo-Tu-We  | May 6-7-8    | WCAC Semifinal Series (at high-low-high)              | TBD     |
| Fr-Sa-Su  | May 10-11-12 | WCAC Championship Series (at Wash. Nationals Academy) | TBD     |
| Monday    | May 13       | VISAA Play-in Game (at higher seed)                   | TBD     |
| Tuesday   | May 14       | VISAA Quarterfinal (at higher seed)                   | TBD     |
| Friday    | May 17       | VISAA Semifinal (at Shepherd Stadium)                 | TBD     |
| Saturday  | May 18       | VISAA Championship (at Shepherd Stadium)              | TBD     |

Home games in **BOLD CAPS** 

@ away game

(s) denotes scrimmage

\* denotes WCAC game



### MMON CONDITIONS WE TREAT:

IOLIOSIS
IATICA
IJ DYSFUNCTION
ENATAL/POSTPARTUM BACK PAIN
ICK PAIN
BADACHES
DIATRICS
HIPLASH
RAIN/STRAIN
JMBNESS IN ARMS & LEGS

RPAL TUNNEL SYNDROME



#### MOVEMENT CHIROPRACTIC

#### JAMES GO, DC

10507 BRADDOCK RD., SUITE A FAIRFAX, VA 22032 (703) 832-0110 MOVEMENTCHIRO.COM



CHECK US OUT ON: @movementchiropractic















10911 Clara Barton Court Fairfax, Virginia 22032 571.281.7267 888.772.6501 888.478.7840 Fax Michael H. Torrey, CFP®, AIF®

Financial Advisor Registered Representative\*

#### mtorrey@tntfinancialservicesllc.com

\*Securities offered through Triad Advisors, LLC. Member FINRA/SIPC Advisory Services offered through Triad Advisors, LLC. A Registered Investment Adviser TNT Financial Services, LLC and Triad Advisors, LLC are not affiliated

- Customized Investment Management
  - Private Placement Offerings
    - Pension and 401k Plans
  - Fee for Service Financial Planning



### Paul VI Panthers Baseball



### **2019 Varsity Roster**

| <u>#</u> |                    | <u>YR</u> | B/T | POSITION(S) |
|----------|--------------------|-----------|-----|-------------|
| 1        | Matthew Cecka      | SR        | R/R | C-2B-OF     |
| 2        | Aidan McDonald     | FR        | R/R | INF-RHP     |
| 3        | Caelen Grange      | JR        | L/L | OF-LHP      |
| 5        | Garrett Appleton   | SO        | R/R | OF-INF-RHP  |
| 6        | John Barrie        | SR        | R/R | С           |
| 7        | Walker Warren      | SR        | R/R | INF         |
| 9        | Jack Gagen         | FR        | R/R | C-2B        |
| 10       | Richie Smiechowski | SR        | R/R | RHP-INF     |
| 11       | Nick Ortega        | SR        | R/L | LHP-OF      |
| 12       | Matt Coritz        | JR        | R/R | INF-RHP     |
| 13       | Lucas Dell'Anno    | SR        | R/R | RHP-INF     |
| 14       | Bradley Gagen      | FR        | L/L | LHP-OF      |
| 15       | JP Ottariano       | SR        | L/R | OF          |
| 16       | Patrick Ashby      | JR        | R/R | RHP-INF-OF  |
| 18       | Riley Cox          | SR        | R/R | INF-RHP     |
| 19       | Will Morgan        | JR        | L/R | 1B-RHP-OF   |
| 21       | Daniel Quintana    | SO        | R/R | RHP-INF     |
| 23       | Andrew Antignano   | JR        | R/R | C-RHP       |
| 24       | Devon Zavacky      | SR        | R/R | OF          |
| 33       | Jack Reno          | JR        | R/R | LHP-1B      |
| 34       | Jimmy Clark        | SR        | R/R | OF-RHP      |
| 51       | Bryce Dolby        | FR        | R/R | INF-RHP     |

**Head Coach:** Billy Emerson

Assistants: Paul Ciatti, Greg Knowles, Steve Robinson, Tony Salgado, Lansing Veeder '11

Student Assistant: Michael Rivera - SR

**Head of School**: Ginny Colwell **Principal:** Dr. Tom Opfer '96

**Athletic Director:** Billy Emerson, RAA **Associate Athletic Director:** Ken Kuberski

Athletic Trainers: Ken Kuberski, Dr. Mary Barron '99



### Matthew Cecka

## Senior/C-2B-OF

HEIGHT: 5'0" WEIGHT: 110 BATS: R THROWS: R

BORN: 3/9/01 HOMETOWN: Burke

NICKNAME: Cecka

COLLEGE OF CHOICE: Longwood University

OTHER SPORTS/ACTIVITIES: PVI Strings

CAREER HIGHLIGHT: 20-0 Freshman JV Season

FAVORITE...

FOOD: Steak & Cheese TV SHOW: American Pickers SPORTS TEAM: Nationals

MOVIE: Moneyball BASEBALL PLAYER: Ichiro Suzuki

QUOTE: "Be a good player inside the lines, and a better player outside them."

~Coach Nolan



### Aidan McDonald

## Freshman/SS-2B-P

HEIGHT: 5'8" WEIGHT: 145 BATS: R THROWS: R

BORN: 9/23/03 HOMETOWN: Aldie

NICKNAME: Amac

COLLEGES OF CHOICE: Notre Dame
OTHER SPORTS/ACTIVITIES: Football

FAVORITE...

FOOD: Spaghetti

TV SHOW: The Office SPORTS TEAM: Phillies

MOVIE: Benchwarmers BASEBALL PLAYER: Alex Bregman

QUOTE: "If I cannot do great things, I can do small things in a great way."

~MLK, Jr.



## Caelen Grange

## Junior/OF-LHP

HEIGHT: 5'7" WEIGHT: 150 BATS: L THROWS: L

BORN: 4/17/02 HOMETOWN: Reston

NICKNAME: C-Money, K-Dawg

OTHER SPORTS/ACTIVITIES: Hockey, Swimming

CAREER HIGHLIGHT: Making the team

FAVORITE...

FOOD: Chicken Alfredo TV SHOW: The Flash

SPORTS TEAM: Dallas Cowboys MOVIE: My All American **BASEBALL PLAYER: Mookie Betts** 

QUOTE: "Legs feed the wolves." ~ Herb Brooks



## Garrett Appleton

## Sophomore/U

BATS: R THROWS: R HEIGHT: 5'9" WEIGHT: 160

BORN: 11/29/02 HOMETOWN: Great Falls

NICKNAME: Appleboy

**COLLEGES OF CHOICE: Citadel** 

OTHER SPORTS/ACTIVITIES: Wrestling

CAREER HIGHLIGHT: Every time I get to step on the field

FAVORITE...

FOOD: Bacon Cheeseburgers TV SHOW: Hawaii Five-0

SPORTS TEAM(s): Nationals MOVIE:Talladega Nights: The Ballad of Ricky Bobby

**BASEBALL PLAYER: Dustin Pedroia** QUOTE: "It's a great day for baseball."



### John Barrie

## Senior/C-UTL

HEIGHT: 5'11" WEIGHT: 175 BATS: R THROWS: R

BORN: 07/29/01 **HOMETOWN: Sterling** 

NICKNAME: J.B.

**COLLEGE OF CHOICE: Marymount** 

OTHER SPORTS/ACTIVITIES: Spanish Club

CAREER HIGHLIGHT: Going 20-0 freshman year

FAVORITE...

FOOD: Steak, pizza SPORTS TEAM: New York Yankees TV SHOW: Friends, American Dad MOVIE: Top Gun

BASEBALL PLAYER: Mariano Rivera

QUOTE: "Catch the ball, Barrie!" ~ Coach Salgado



### Walker Warren

## Senior/INF-OF

THROWS: R

BORN: 08/01/2000 HOMETOWN: Burke

BATS: R

NICKNAME: Wawa, bbubba, GC

HEIGHT: 5'7" WEIGHT: 180

**COLLEGES OF CHOICE: Christopher Newport University** 

OTHER SPORTS/ACTIVITIES: Spanish Club

CAREER HIGHLIGHT: Going 20-0 freshman year

FAVORITE...

FOOD: Cantelope, Pineapple TV SHOW: The Office

SPORTS TEAM: Boston Red Sox

MOVIE: Coco

BASEBALL PLAYER: Mike Trout QUOTE: "Priorities"



## Jack Gagen

## Freshman/C-2B

HEIGHT: 6'0" WEIGHT: 150 BATS: R THROWS: R

BORN: 7/31/03 HOMETOWN: Ashburn

NICKNAMES: Jackie

**COLLEGE OF CHOICE: JMU** 

CAREER HIGHLIGHT: Making Varsity as a freshman

OTHER SPORTS/ACTIVITIES: Baskeball

FAVORITE...

FOOD: BBQ Wings TV SHOW: The Office

SPORTS TEAM: NY Mets

MOVIE: Good Fellas

BASEBALL PLAYER: Yadier Molina

QUOTE: "When you want to succeed as bad as you want to breathe then you will be

successful." ~ Eric Thomas



### Richie Smiechowski

## Senior/INF-RHP

HEIGHT: 5'10" WEIGHT: 175 BATS: R THROWS: R

BORN: 10/20/00 HOMETOWN: Reston

NICKNAME: Smiechowitz, Smiech, Chard

COLLEGES OF CHOICE: Pittsburgh, UVA

OTHER SPORTS/ACTIVITIES: Cellist Extraordinaire

CAREER HIGHLIGHT: 20-0 JV Baseball Season

FAVORITE...

FOOD: Hush puppies TV SHOW: Jeopardy

SPORTS TEAM: Philadelphia Phillies

MOVIE: Christmas Vacation BASEBALL PLAYER: Matthew Cecka

QUOTE: "Peace and Blessings on your day. And Go Panthers!" ~Dr. Thomas Opfer



## Nick Ortega

## Senior/LHP-OF

HEIGHT: 5'10" WEIGHT: 167 BATS: R THROWS: L

BORN: 3/26/01 HOMETOWN: Chantilly

NICKNAME: Tegyz, Iceman

**COLLEGES OF CHOICE: University of Mary Washington** 

CAREER HIGHLIGHT: Going 20-0 on JV

FAVORITE...

FOOD: Pizza TV SHOW: Impractical Jokers

SPORTS TEAM: Redskins, Nats, Caps MOVIE: Forrest Gump

BASEBALL PLAYER: Ryan Zimmerman QUOTE: "Yo, Xan get your boy, dawg" ~Bryce



### **Matthew Coritz**

## Junior/MIF-3B-P

HEIGHT: 5'10" WEIGHT: 150 BATS: R THROWS: R

BORN: 9/6/01 HOMETOWN: Clifton

NICKNAME: Coco, Ritzy, M Corizzy

COLLEGE OF CHOICE: Columbia, Johns Hopkins, Georgetown

OTHER SPORTS/ACTIVITIES: Golf, Basketball

CAREER HIGHLIGHT: Making the Varsity team

FAVORITE...

FOOD: Lasagna TV SHOW: The Blacklist SPORTS TEAM(s): New York Yankees

MOVIE: Creed 2 BASEBALL PLAYER: Robinson Cano

QUOTE: "Great moments are born from great opportunity." ~ Herb Brooks



### Lucas Dell'Anno

## Senior/U-RHP 3

HEIGHT: 6'0" WEIGHT: 185 BATS: R THROWS: R

BORN: 12/14/00 HOMETOWN: Leesburg

NICKNAME: D.A.

COLLEGE OF CHOICE: Virginia Tech, Purdue

OTHER SPORTS/ACTIVITIES: Spanish Club, Student Ambassadors

CAREER HIGHLIGHT: Undefeated JV season

FAVORITE...

FOOD: Chipotle TV SHOW: Top Gear

SPORTS TEAM(s): Nationals

MOVIE: Saving Private Ryan BASEBALL PLAYER: Anthony Rendon

QUOTE: "Be like water." ~Bruce Lee



## **Bradley Gagen**

## Freshman/LHP-OF

HEIGHT: 6'1" WEIGHT: 155 BATS: L THROWS: L

BORN:7/31/03 HOMETOWN: Ashburn

COLLEGE OF CHOICE: University of Virginia

OTHER SPORTS/ACTIVITIES: Baskeball

CAREER HIGHLIGHT: Making Varsity as a freshman and committing to play for UVA

FAVORITE...

FOOD: Bacon TV SHOW: House

SPORTS TEAM: NY Mets MOVIE: Pulp Fiction

BASEBALL PLAYER: Chris Sale

QUOTE: "When you come to a fork in the road, take it." ~ Yogi Berra



### JP Ottariano

## Senior/OF 15

HEIGHT: 5'10" WEIGHT: 170 BATS: L THROWS: R

BORN: 05/27/01 HOMETOWN: Reston

NICKNAME: Pizz, Japes, Frisbee Dog OTHER SPORTS/ACTIVITIES: Ice Hockey

COLLEGE OF CHOICE: Georgetown, Seton Hall, Christopher Newport

CAREER HIGHLIGHT: Making 2nd Team All-Conference

FAVORITE...

FOOD: Sushi TV SHOW: Breaking Bad

SPORTS TEAM: Washington Capitals, Washington Nationals MOVIE: Good Will Hunting BASEBALL PLAYER: Ichiro

QUOTE: "Get busy living, or get busy dying." ~ Shawshank Redemption



## Patrick Ashby

## Junior/OF-3B-2B-P

HEIGHT: 5'10" WEIGHT: 160 BATS: R THROWS: R

BORN: 12/10/01 HOMETOWN: Burke

NICKNAME: Pash

COLLEGE OF CHOICE: JMU

OTHER SPORTS/ACTIVITIES: Bowling

CAREER HIGHLIGHT: Playing alongside Riche Smiechowski

FAVORITE...

FOOD: Cheeseburger TV SHOW: Impractical Jokers

SPORTS TEAM(s): Nationals

MOVIE: Benchwarmers BASEBALL PLAYER: Walker Warren

QUOTE: "Athletes are born winners, they're not born losers, and the sooner you understand this, the faster you can take on a winning attitude and become succesful

in life." ~ Charles R. Sledge, Jr.





## Riley Cox

## Senior/2B-3B **18**

HEIGHT: 5'11" WEIGHT: 165 BATS: R THROWS: R

BORN: 5/6/01 HOMETOWN: Great Falls

NICKNAME: Coxey

COLLEGE OF CHOICE: Radford

OTHER SPORTS/ACTIVITIES: Ice Hockey

CAREER HIGHLIGHT: 20-0 JV season

FAVORITE...

FOOD: Burgers TV SHOW: The Umbrella Academy

**SPORTS TEAM: Capitals** 

MOVIE: Forrest Gump BASEBALL PLAYER: Jose Altuve



## Will Morgan

## Junior/P-1B 19

HEIGHT: 6'2" WEIGHT: 205 BATS: L THROWS: R

BORN: 2/12/02 HOMETOWN: Springfield

Nicknames: Willy Mo

COLLEGE OF CHOICE: JMU

OTHER SPORTS/ACTIVITIES: Ping Pong

FAVORITE...

FOOD: steak and mashed potatoes TV SHOW: PTI SPORTS TEAM: Nats, Caps and Skins MOVIE: Sandlot

BASEBALL PLAYER: Ryan Zimmerman

QUOTE: "Just keep going. Everybody gets better if they keep at it." ~Ted Williams



## **Daniel Quintana**

## Sophomore/3B-P 21

HEIGHT: 6'3" WEIGHT: 190 BATS: R THROWS: R

BORN: 12/12/02 HOMETOWN: Haymarket

NICKNAMES: DQ, Diago COLLEGE OF CHOICE: JMU

OTHER SPORTS/ACTIVITIES: Football

CAREER HIGHLIGHT: Playing in Under Armout All American Tournament

FAVORITE...

FOOD: Chicken

TV SHOW: Breaking Bad SPORTS TEAM: Yankees

MOVIE: Miracle BASEBALL PLAYER: Derek Jeter

QUOTE: "If you don't sacrifice for what you want, what you want becomes the

sacrifice."



## Andrew Antignano

## Junior/C-RHP 23

HEIGHT: 5'9" WEIGHT: 170 BATS: S THROWS: R

BORN: 9/10/01 HOMETOWN: Annandale

NICKNAME: Ant

COLLEGE OF CHOICE: JMU and Columbia

CAREER HIGHLIGHT: Playing catch with Matthew Coritz

FAVORITE...

FOOD(s): Cheeseburger TV SHOW: The Walking Dead
MOVIE: Saving Private Ryan BASEBALL PLAYER: Javier Baez

SPORTS TEAM: New York Mets

QUOTE: "Full send"



## Devon Zavacky

## Senior/OF 24

HEIGHT: 6'0" WEIGHT: 192.4 BATS: R THROWS: R

BORN: 06/18/01 HOMETOWN: South Riding

NICKNAME: Dev, Z, QB1

COLLEGES OF CHOICE: UVA, VT

OTHER SPORTS/ACTIVITIES: Football, House League Basketball, Calculus

CAREER HIGHLIGHT: 20-0 JV season

FAVORITE...

FOOD: Chicken Parmesan TV SHOW: Friends

SPORTS TEAM: Pittsburg Steelers, Washington Nationals, New Zealand All Blacks

MOVIE: The Benchwarmers BASEBALL PLAYER: Prince Fielder

QUOTE: "Again." ~ Herb Brooks



### Jack Reno

## Junior/P-1B 33

HEIGHT: 6'0" WEIGHT: 225 BATS: L THROWS: L

BORN: 9/21/01 HOMETOWN: Clifton

NICKNAME: Rhino

**COLLEGE OF CHOICE: Kansas State** 

OTHER SPORTS/ACTIVITIES: Football

CAREER HIGHLIGHT: Making the team

FAVORITE...

FOOD: Pizza

TV SHOW: South Park

SPORTS TEAM(s): Royals

MOVIE: Animal House

BASEBALL PLAYER: Salvador Perez

QUOTE: "If you ain't first...you're last." ~Talladega Nights`



## Jimmy Clark

## Senior/LF 34

HEIGHT: 6'0" WEIGHT: 200 BATS: R THROWS: R

BORN: 2/28/01 HOMETOWN: Oakton

NICKNAMES: Yim, Clarkie

COLLEGE OF CHOICE: Wilson College OTHER SPORTS/ACTIVITIES: Basketball

CAREER HIGHLIGHT: 20-0 freshman year final record

FAVORITE...

FOOD: Captain Pell's Blue Crabs TV SHOW: Hawaii Five-0

SPORTS TEAM: Washington Nationals

MOVIE: Washington Capitals Stanley Cup Video

Quote: "There's only one thing I hate more than lying: Skim milk, which is water lying

about being milk." ~Ron Swanson



## Bryce Dolby

## Freshman/P-3B-1B

HEIGHT: 6'4" WEIGHT: 165 BATS: R THROWS: R

BORN: 7/10/03 HOMETOWN: Ashburn

NICKNAME: Dolby

COLLEGE OF CHOICE: Maryland, Duke, UNC, Kentucky

OTHER SPORTS/ACTIVITIES: Basketball

FAVORITE...

FOOD: Steak TV SHOW: Friends

SPORTS TEAM: Red Sox

MOVIE: Happy Gilmore BASEBALL PLAYER: Mookie Betts

QUOTE: "Talent wins games, but teamwork and intelligence wins championships."

~Michael Jordan



.....

### Michael Rivera

## Senior/Student Assistant 3

HEIGHT: 5'4" WEIGHT: 108 BATS: R THROWS: R

BORN: 6/1/01 HOMETOWN: Clifton

NICKNAMES: Mike

COLLEGE OF CHOICE: Going to George Mason University

OTHER SPORTS/ACTIVITIES: Flag Football

CAREER HIGHLIGHT: 1st triple

FAVORITE...

FOOD: Pizza TV SHOW: The Runaways

SPORTS TEAM: NY Yankees

MOVIE: Black Panther BASEBALL PLAYER: Derek Jeter

QUOTE: "Respect all, fear none."







Hughes & Abarca Insurance, LLC Patricia Hughes & Yessica Abarca

703-291-0512

11250 Roger Bacon Dr, Suite #3 Reston, VA 20190

Insurance@HughesandAbarca.com

We service Virginia, Washington DC and Maryland.
The highest compliment we can receive is referrals from our clients!







### What can ERIE do for you?

HOME - protection for your apartment, condo or house, wherever you call home

AUTO - competitive pricing, vanishing deductibles and superior claims service

UMBRELLA - extra layer of personal liability protection

BOAT- protection for your boat, accessories and equipment

BUSINESS - liability and property coverage, worker's compensation, commercial auto and umbrella

LIFE- competitive options to best protect your family

### Best wishes for another GREAT season in 2019!



Go Panthers !..... From the Morgan's

### Additions, Kitchens, Bathrooms and Decks


Andy's Home Improvements. Inc.

No Job Too Small



6829 SILVER ANN DRIVE LORTON, VA 22079 Office/Fax: 703-550-9390 andyhic@cox.net

ANDY CASHMAN, Owner Licensed and Insured



## Lice Stoppers

Stop the lice, and be happy again.

Owned and operated by PVI mom Amy McConville,


Lice Stoppers helps the whole family get over the shock and get back to life.



licestoppers.net

703-474-6801

licestoppers@gmail.com



#### **LOCATION**

Battlefield SportsPlex 6966 Wellington Road, Bld 2 Manassas, VA 20109

**FIND US** 

Facebook & Twitter

#### **PHONE**

703.915.7106

#### **EMAIL**

info@snyderbaseball.com

#### WHO ARE WE

- Baseball & Softball Instruction
- Private Lessons
- Small Group Instruction
- Team Camps
- Winter, Spring & Summer Camps
- SBA Bucks Elite Travel Baseball Program



www.snyderbaseball.com



## **Junior Varsity Coaches**



#### MATTHEW LaBARGE '10

HEAD JV COACH 3rd Year at PVI

Matthew LaBarge is entering his second season at his alma mater as the new head coach for the JV team. In his first season, Coach LaBarge helped lead the JV team to a 12-7 record. Before returning, Coach LaBarge spend five years in Norfolk VA at Old Dominion University. While at Old Dominion University, Coach LaBarge assisted in starting the Old Dominion University Club Baseball program and went on to serve as vice president for a year and president for two years. While president, the ODU club baseball team made their first, and to date only, appearance to the NCBA Division II post-season.

While at PVI, Matt was a two year Varsity starter as a utility infielder/outfielder, winning the 2009 WCAC, South Eastern Baseball Classic and VISSA State Championships. During Matt's time at PVI on Varsity, the Panthers had a record of 41-19 (.683). Individually he earned 2010 Honorable Mention ALL-WCAC.

Matthew graduated from Old Dominion University in May 2015 with a Bachelor's Degree in Computer Engineering. He currently is an Information Assurance Engineer for the Department of State. His younger brother is also Paul VI alum, bother Mark ('15) who played baseball for two years. Coach LaBarge currently resides in Oakton, VA. He is engaged to Ashley Mauroff and the couple will be married in 2019.



#### BEN GARNER'11

JV ASSISTANT 2nd Year at PVI

Ben Garner enters his first year of baseball coaching at Paul VI. Originally, Ben was a player under Coach Emerson from 2008-2011, being part of the 2009 WCAC and State Champion baseball team. During his career at PVI, he was awarded team and conference accolades, such as PVI Rookie of the Year, PVI Pitcher of the Year, and 1st Team All-WCAC.


After graduating from Paul VI in 2011, Ben went on to play baseball at James Madison University as a right-handed pitcher. During his time as a Duke, Ben suffered 3 different season-ending injuries, requiring him to red shirt and play a 5th year. He was named a 1st Team All-Academic during college and earned the CAA Commissioners Academic Award 3 times. In his final year for the Dukes, he completed the season as the team's closer, tying the record for 3rd most saves in the school's single season history. After finishing his senior season, Ben signed a contract with the Los Angeles Angels and spent the summer playing in low-A baseball for the organization.

While at James Madison University, Ben completed a Bachelors of Science Degree in Kinesiology with a minor in Coaching, as well as a Masters Degree of Art in Teaching. Ben is 1 of 7 siblings, with 2 of his brothers being former collegiate baseball players and high school baseball coaches in Fairfax County. Ben is a welcome addition to our Panther family, in his first year teaching full-time at PVI.

Ben's brother Greg played baseball with Coach Emerson at George Mason University.



## 2018 Junior Varsity



### Paul VI Panthers Baseball



## **2019 Junior Varsity Roster**

| <u>#</u> |                       | <u>YR</u> | B/T | POSITION(S) |
|----------|-----------------------|-----------|-----|-------------|
| 1        | Brendan Cecka         | FR        | S/R | RHP-INF-OF  |
| 2        | DJ Duffy              | FR        | R/R | RHP-OF      |
| 3        | Remigio Ferrara       | SO        | R/R | RHP-INF     |
| 4        | Jayden Hill           | FR        | R/R | C-OF        |
| 5        | Alexander Hebenstreit | FR        | R/R | INF-OF      |
| 6        | Rixon Webb            | SO        | R/R | RHP-INF-OF  |
| 8        | Nathan Dion           | SO        | R/R | OF          |
| 9        | William Webb          | FR        | R/R | C-OF        |
| 10       | James Hamrick         | FR        | R/R | C-OF        |
| 11       | Nicholas Jones        | FR        | R/R | RHP-OF      |
| 12       | Kevin Adamson         | FR        | R/R | RHP-INF     |
| 13       | Brian Cerretani       | FR        | R/R | INF-OF      |
| 14       | Riley Mead            | FR        | R/R | INF         |
| 15       | Finbar Dermody        | SO        | R/R | OF          |
| 16       | Michael Torrey        | FR        | L/L | OF          |
| 17       | Owen Mead             | FR        | R/R | RHP-INF     |
| 21       | Carlos Irizarry       | FR        | R/R | RHP-INF     |
| 24       | Jack Starzyk          | FR        | L/R | INF         |
| 33       | Brian Bohn            | SO        | R/R | C-OF        |

Head Coach: Matt LaBarge '10

Assistants: Ben Garner '11, Paul Ciatti, Lansing Veeder '11

**Head of School:** Ginny Colwell **Principal:** Dr. Tom Opfer '96

**Athletic Director:** Billy Emerson, RAA **Associate Athletic Director:** Ken Kuberski

Athletic Trainers: Ken Kuberski, Dr. Mary Barron '99

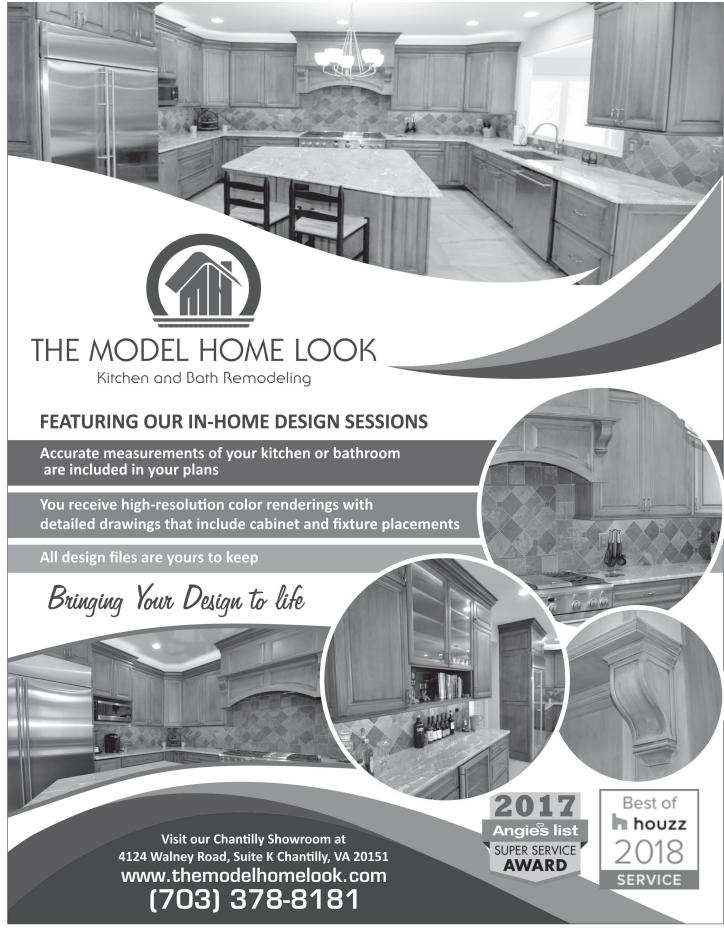
### Paul VI Panthers 2019 JV Baseball Schedule

|           |                         | /rac                              |  |
|-----------|-------------------------|-----------------------------------|--|
| Monday    | March 11                | ST. JOHN'S                        | 4:30pm   |
| Wednesday | March 13                | @ Georgetown Prep                 | 4:30pm   |
| Saturday  | March 16                | WILSON                            | 2:30pm   |
| Tuesday   | March 19                | BATTLEFIELD                       | 6:15pm   |
| Thursday  | March 21                | @ McNamara*                       | 4:30pm   |
| Saturday  | March 23                | @ Ryken*                          | 1:00pm   |
| Monday    | March 25                | IRETON*                           | 6:30pm   |
| Wednesday | March 27                | POTOMAC SCHOOL                    | 5:00pm   |
| Friday    | March 29                | GEORGE MASON                      | 5:00pm   |
| Wednesday | April 3                 | MCNAMARA*                         | 6:00pm   |
| Thursday  | April 4                 | O'CONNELL*                        | 5:00pm   |
| Saturday  | April 6                 | @ Ireton*                         | 5:00pm   |
| Monday    | April 8                 | DEMATHA*                          | 5:00pm   |
| Wednesday | April 10                | @ Centreville                     | 5:30pm   |
| Saturday  | April 13                | RYKEN*                            | 11:00am  |
| Tuesday   | April 16                | @ St. John's*                     | 4:30pm   |
| Thursday  | April 18                | GONZAGA*                          | 1:00pm   |
| Saturday  | April 20                | GOOD COUNSEL*                     | 11:00am  |
| Thursday  | April 25                | @ O'Connell*                      | 4:30pm   |
| Saturday  | April 27                | @ The Heights*                    | 11:00am  |
|           | 1/4                     |                                   |  |
| Home ga   | mes in <b>BOLD CAPS</b> | @ away game (s) denotes scrimmage | * denotes WCAC game  |
|           |                         |                                   |  |
|           |                         |                                   | and the same of th |
|           |                         |                                   |  |
|           |                         |                                   |  |
|           |                         |                                   |  |
|           | · W                     |                                   |  |
|           |                         |                                   |  |
|           |                         |                                   |  |





2019 PANTHERS BASEBALL MEDIA GUIDE 57



#### Baseball's Words of Wisdom

Baseball is a game where a curve is an optical illusion, a screwball can be a pitch or a person, stealing is legal and you can spit anywhere you like except in the umpire's eye or on the ball.

#### Jim Murray

My motto was always to keep swinging. Whether I was in a slump or feeling badly or having trouble off the field, the only thing to do was keep swinging.

#### Hank Aaron

Any baseball is beautiful. No other small package comes as close to the ideal design and utility. It is a perfect object for a man's hand. Pick it up and it instantly suggests its purpose; it is meant to be thrown a considerable distance — thrown hard and with precision.

#### Roger Angell

You gotta be a man to play baseball for a living, but you gotta have a lot of little boy in you, too.

#### Roy Campanella

What are we at the park for except to win? I'd trip my mother. I'd help her up, brusher her off, tell her I'm sorry. But mother don't make it to third.

#### Leo Durocher

People ask me what I do in winter when there's no baseball. I'll tell you what I do. I stare out the window and wait for spring.

#### Rogers Hornsby

I became a good pitcher when I stopped trying to make them miss the ball and started trying to make them hit it.

#### Sandy Koufax

The difference between the impossible and the possible lies in a mans determination

#### **Tommy Lasorda**

Just take the ball and throw it where you want to. Throw strikes. Home plate don't move.

#### Satchel Paige

I see great things in baseball. It's our game – the American game. It will take our people out-of-doors, fill them with oxygen, give them a larger physical stoicism. Tend to relieve us from being a nervous, dyspeptic set. Repair these losses, and be a blessing to us.

#### **Walt Whitman**

You see, you spend a good piece of your life gripping a baseball, and in the end it turns out that it was the other way around all the time.

#### Jim Bouton



### **Visitor Score Card**

| L.          | Notes: Start Time: |                      |                      |          |                       |                    |                    |                       |                    |                    |                    |                    |          |     |          |          |           |
|-------------|--------------------|----------------------|----------------------|----------|-----------------------|--------------------|--------------------|-----------------------|--------------------|--------------------|--------------------|--------------------|----------|-----|----------|----------|-----------|
|             | Visitor:           |                      |                      |          | Date:                 |                    |                    | End Time:             |                    |                    | Wind:              |                    |          |     |          |          |           |
|             | Home:              |                      |                      |          | Scorer:               |                    |                    | Time of Game:         |                    |                    | Weather:           |                    |          |     |          |          |           |
|             |                    | _                    |                      | _        | _                     |                    |                    | _                     |                    |                    | _                  |                    |          |     |          |          | _         |
| #           | Line Up Po         | os                   | 1                    | 2        | 3                     | 4                  | 5                  | 6                     | 7                  | 8                  | 9                  | 10                 | AB       | К   | Н        | K        | 31        |
|             |                    | 干                    |                      |          |                       |                    |                    |                       |                    |                    |                    |                    |          |     |          | H        | ┨         |
|             |                    | ┪                    | $\langle \rangle$    |          |                       |                    |                    |                       |                    |                    |                    |                    |          |     |          | t        | ٦         |
|             |                    | ⇉                    |                      |          | $\mathbf{H}$          |                    |                    |                       |                    |                    |                    |                    |          |     |          |          |           |
|             |                    | _[                   |                      |          |                       |                    | $\Box$             |                       |                    |                    |                    |                    |          |     |          |          |           |
|             |                    | 4                    | $\overline{}$        |          |                       |                    |                    |                       |                    |                    |                    |                    |          |     |          | ┡        | 4         |
|             |                    | 4                    | #_                   |          |                       |                    |                    |                       |                    |                    |                    |                    |          |     | <u> </u> | ⊢        | $\dashv$  |
|             |                    | $\dashv$             | $\langle \rangle$    |          | $ \langle\rangle $    |                    | $ \langle\rangle $ | $ \langle\rangle $    |                    |                    |                    |                    |          |     |          | H        | ┨         |
|             |                    | ┪                    | ŦŤ                   | ШŤ       | ЩŤ                    | ШŤ                 | ĦŤ                 | ШŤ                    | ШŤ                 | ШŤ                 | ШŤ                 | ШŤ                 |          |     |          | H        | ┪         |
|             |                    |                      |                      |          |                       |                    |                    |                       |                    |                    |                    |                    |          |     |          |          |           |
|             |                    | ]                    |                      |          |                       |                    |                    |                       |                    |                    |                    |                    |          |     |          |          | $\rfloor$ |
|             |                    | 4                    | #                    | ЩŢ       | $\boxplus \downarrow$ | HT,                | ĦŢ.                | $\boxplus$            | ĦŢ,                | ĦŢ.                | H                  | ĦŢ,                | <u> </u> |     |          | $\vdash$ | 4         |
|             |                    | $\dashv$             | $\langle \rangle$    |          | $ \langle\rangle $    | $ \langle\rangle $ | $ \langle\rangle $ | $ \langle\rangle $    | $ \langle\rangle $ |                    | $ \langle\rangle $ | $ \langle\rangle $ | $\vdash$ |     |          | $\vdash$ | $\dashv$  |
| -           |                    | $\dashv$             |                      |          |                       |                    |                    | <del>III -</del>      |                    |                    |                    |                    | $\vdash$ |     | _        | $\vdash$ | $\dashv$  |
|             |                    | ┥                    | $\perp \setminus$    |          | $\square$             |                    |                    |                       |                    |                    |                    |                    |          |     |          | T        | $\dashv$  |
|             |                    |                      |                      |          |                       |                    |                    |                       |                    |                    |                    |                    |          |     |          |          |           |
|             |                    | $\Box$               |                      |          |                       |                    |                    |                       |                    |                    |                    |                    |          |     |          |          |           |
|             |                    | _                    | $\langle \rangle$    | $\wedge$ | $\wedge$              | $\wedge$           | $\langle \rangle$  | $\wedge$              | $\langle \rangle$  | $  \wedge \rangle$ | $\langle \rangle$  | $\wedge$           |          |     |          | ┡        | 4         |
|             |                    | $\dashv$             | $\overline{}$        |          |                       |                    |                    |                       |                    |                    |                    |                    |          |     | <u> </u> | ⊢        | $\dashv$  |
|             |                    | ┦                    |                      |          |                       |                    |                    |                       |                    |                    |                    |                    |          |     |          | ┢        | $\dashv$  |
|             |                    | 1                    | $\langle \rangle$    |          |                       |                    |                    |                       |                    |                    |                    |                    |          |     |          | H        | ┨         |
|             |                    | 7                    |                      |          |                       |                    | H.                 |                       |                    |                    |                    |                    |          |     |          | T        | ٦         |
|             |                    | ╝                    |                      |          |                       |                    |                    |                       |                    |                    |                    |                    |          |     |          |          |           |
|             |                    | 4                    |                      |          |                       |                    |                    |                       |                    |                    |                    |                    |          |     |          |          | 4         |
|             |                    | 4                    |                      |          |                       |                    |                    |                       |                    |                    | ĦŢ.                |                    |          |     | <u> </u> |          | 4         |
|             |                    | ┪                    | $\langle \rangle$    |          | $\langle \rangle$     |                    |                    | $ \langle\rangle $    |                    |                    |                    |                    |          |     |          | H        | ┨         |
|             |                    | 1                    | ŦŤ                   | ТŤ       | HÌ                    | HÌ                 | ΗŤ                 | HĽ                    | ĦŤ                 | ĦŤ.                | ĦŤ                 | ĦŤ                 |          |     |          |          | ┨         |
|             |                    |                      |                      |          |                       |                    |                    |                       |                    |                    |                    |                    |          |     |          |          |           |
|             |                    | ┙                    |                      |          |                       |                    |                    |                       |                    |                    |                    |                    |          |     | <u></u>  | L        | ┙         |
|             |                    | 4                    | $\mathbb{H}_{1}^{2}$ | HT,      | $\boxplus \downarrow$ |                    | H                  | $\boxplus \downarrow$ | HT,                | ĦĻ                 | ĦŢ,                | ĦŢ,                |          |     |          | ⊢        | 4         |
|             |                    | -                    | $\langle \rangle$    |          | $ \langle\rangle $    |                    |                    | $ \langle\rangle $    |                    |                    |                    |                    |          |     | <u> </u> | ┝        | $\dashv$  |
|             | <u> </u>           | _                    |                      |          | <u> </u>              |                    |                    |                       |                    |                    |                    |                    |          |     |          | H        | ┨         |
|             |                    |                      |                      |          |                       |                    |                    |                       |                    |                    |                    |                    |          |     |          |          | _         |
| s           | Runs<br>Hits       | 4                    |                      |          |                       |                    |                    |                       |                    |                    |                    |                    |          |     |          |          |           |
| U<br>M      | Errors             | $\dashv$             |                      |          |                       |                    |                    |                       |                    |                    |                    |                    |          |     |          |          |           |
| s           | Left on Base       |                      |                      |          |                       |                    |                    |                       |                    |                    |                    |                    |          |     |          |          |           |
| <i>,,</i> 1 | Ditalage           | _                    | W// /O               | ID       |                       |                    |                    | - DD                  | 00                 | LUD                | DIC                | I WD               |          | - I |          |          |           |
| #           | Pitchers           | $\dashv$             | W/L/S                | IP       | Н                     | R                  | ER                 | BB                    | SO                 | HB                 | BK                 | WP                 | TE       | 3F  |          |          |           |
|             |                    |                      |                      |          |                       |                    |                    |                       |                    |                    |                    |                    |          |     |          |          |           |
|             |                    | 4                    |                      |          |                       |                    |                    |                       |                    |                    |                    |                    |          | _   |          |          |           |
|             |                    | $\dashv$             |                      |          |                       |                    |                    |                       |                    |                    |                    |                    |          |     |          |          |           |
| <u>μ</u> Ι  | Catabara           |                      | DD 1                 |          | Umpires               | -                  |                    |                       | -                  |                    |                    |                    |          |     |          |          |           |
| #           | Catchers           | +                    | PB                   |          | HP:                   |                    |                    | 3B:                   |                    |                    |                    |                    |          |     |          |          |           |
|             |                    |                      |                      |          | 1B:                   |                    |                    |                       |                    |                    |                    |                    |          |     |          |          |           |
|             |                    | $\prod_{\mathbf{r}}$ |                      |          | 2B:                   |                    |                    |                       |                    |                    |                    |                    |          |     |          |          |           |
|             | Copyright © 2000   | Pat                  | trick A Mc(          | iovern   |                       |                    |                    |                       |                    |                    |                    |                    |          |     |          |          |           |

Copyright © 2000 Patrick A. McGovern All Rights Reserved

This page may be freely reprinted or photocopied

http://www.baseballscorecard.com

### Home Score Card

|   | Notes:              |                         |                    |              |            | Start Time: Attendance: |               |                     |                         |                    |                    |                 |           |           |          |
|---|---------------------|-------------------------|--------------------|--------------|------------|-------------------------|---------------|---------------------|-------------------------|--------------------|--------------------|-----------------|-----------|-----------|----------|
|   | Visitor:            |                         |                    | Date:        |            |                         | End Time:     |                     |                         | Wind:              |                    |                 |           |           |          |
|   | Home:               |                         |                    | Scorer:      |            |                         | Time of G     | iame:               |                         | Weather:           |                    |                 |           |           |          |
| - | lp                  |                         |                    |              |            |                         |               |                     |                         |                    | 1 40               | LADI            | ь Г.      | . 1.      | 201      |
| # | Line Up Pos         | 1                       | 2                  | 3            | 4          | 5                       | 6             | 7                   | 8                       | 9                  | 10                 | AB              | K I I     | 7         | (BI      |
|   |                     |                         |                    |              |            |                         |               |                     |                         |                    |                    | H               | 1         | +         | _        |
|   |                     |                         |                    |              |            |                         |               |                     |                         |                    |                    | П               |           | $\top$    |          |
|   |                     |                         |                    |              |            |                         |               |                     |                         |                    |                    |                 |           | I         |          |
|   |                     |                         |                    |              | $\wedge$   | $\wedge$                | $\wedge$      |                     |                         | $  \wedge \rangle$ | $  \wedge \rangle$ | $\sqcup$        | _         | _         |          |
|   |                     |                         | $\overline{}$      |              |            |                         |               | $\overline{\cdots}$ | $\overline{\mathbf{H}}$ |                    |                    | $\vdash$        | _         | +         | _        |
|   |                     |                         |                    |              |            |                         |               |                     |                         |                    |                    | $\vdash$        | +         | +         | _        |
|   |                     |                         |                    |              |            |                         |               |                     |                         |                    |                    |                 |           | 1         | _        |
|   |                     |                         |                    |              |            |                         |               |                     |                         |                    |                    |                 |           | 1         |          |
|   |                     |                         |                    |              |            |                         |               |                     |                         |                    |                    |                 |           |           |          |
| Ш |                     |                         |                    |              |            |                         |               |                     |                         |                    |                    | $\vdash$        | _         | 4         | _        |
|   |                     |                         |                    |              |            | Ħ,                      | Ħ,            |                     | Ħ,                      | Ħ,                 |                    | $\vdash$        | +         | +         | _        |
|   |                     | $\langle \cdot \rangle$ |                    |              |            |                         |               |                     |                         |                    |                    | $\vdash$        | +         | +         | _        |
|   |                     | ШŤ                      | ĦŤ                 | ШŤ           | ШŤ         | ШŤ                      | ШŤ            | ĦŤ                  | ШŤ                      | ШŤ                 | ШŤ                 | $\vdash$        | $\top$    | +         | _        |
|   |                     |                         |                    |              |            |                         |               |                     |                         |                    |                    |                 |           |           |          |
|   |                     |                         |                    |              |            |                         |               |                     |                         |                    |                    |                 |           |           |          |
|   |                     | ĦŢ                      | H                  | HT,          | H          | HT,                     | HT,           | ĦŢ,                 | H,                      | HT,                | ĦŢ.                | $\vdash$        | _         | 4         |          |
|   |                     | $\langle \rangle$       |                    |              |            |                         |               |                     |                         |                    |                    | $\vdash$        | +         | +         | _        |
| Н |                     |                         |                    |              |            | HŤ                      |               | HŤ                  | HŤ                      |                    |                    | $\vdash$        | +         | +         | _        |
|   |                     |                         |                    |              |            |                         |               |                     |                         |                    |                    | П               |           | $\top$    |          |
|   |                     |                         |                    |              |            |                         |               |                     |                         |                    |                    |                 |           |           |          |
|   |                     |                         | $\boxplus$         | $\boxplus$   | HĽ.        | HĻ.                     | HĻ.           | ĦŢ.                 | H,                      | HĻ.                | ĦŢ.                | $\sqcup$        | _         | 4         | _        |
| - |                     |                         |                    |              |            |                         |               |                     |                         |                    |                    | $\vdash$        | +         | +         |          |
| Н |                     |                         |                    |              |            |                         |               | <del>l III -</del>  |                         |                    |                    | $\vdash$        | +         | +         | _        |
|   |                     |                         |                    |              |            | $\square$               |               |                     |                         |                    |                    |                 | 1         | 1         |          |
|   |                     |                         |                    |              |            |                         |               |                     |                         |                    |                    |                 |           |           |          |
|   |                     |                         | $\boxplus$         | $\mathbb{H}$ | HH.        | ₩.                      | HH.           | ĦŢ.                 | HH.                     | HH                 | H!                 | $\vdash \vdash$ | _         | 4         |          |
|   |                     |                         |                    |              |            |                         |               |                     |                         |                    |                    | $\vdash$        | _         | +         | _        |
| Н |                     |                         |                    |              |            |                         |               |                     |                         |                    |                    | $\vdash$        | +         | +         | $\dashv$ |
|   |                     |                         |                    |              |            |                         |               |                     |                         | $\Box$             | $\Box$             | H               | T         | $\dagger$ |          |
|   |                     |                         |                    |              |            |                         |               |                     |                         |                    |                    |                 |           |           |          |
|   |                     | •                       | •                  | •            | •          | •                       | •             | •                   |                         | •                  | •                  |                 |           |           |          |
| s | Runs                | <u> </u>                | 1                  | 1            |            | <u> </u>                | <u> </u>      | Τ                   | Ι                       | I                  | <u> </u>           | T               | $\neg$    |           |          |
| U | Hits                |                         |                    |              |            |                         |               |                     |                         |                    |                    |                 | -         |           |          |
| М | Errors              |                         |                    |              |            |                         |               |                     |                         |                    |                    |                 |           |           |          |
| s | Left on Base        |                         |                    |              |            |                         |               |                     |                         |                    |                    |                 |           |           |          |
| # | Pitchers            | W/L/S                   | IP                 | Н            | R          | ER                      | BB            | SO                  | НВ                      | BK                 | WP                 | TBF             | =         |           |          |
|   |                     |                         |                    |              |            |                         |               |                     |                         |                    |                    |                 |           |           |          |
|   |                     |                         | -                  |              |            |                         |               | -                   |                         |                    |                    | -               | $\dashv$  |           |          |
|   |                     |                         |                    |              |            |                         |               |                     |                         |                    |                    |                 | $\exists$ |           |          |
|   |                     |                         |                    |              |            |                         |               |                     |                         |                    |                    |                 |           |           |          |
| # | Catchers            | PB                      | ]                  | Umpires      |            |                         |               |                     |                         |                    |                    |                 |           |           |          |
|   |                     |                         |                    | HP:          |            |                         | 3B:           |                     |                         |                    |                    |                 |           |           |          |
|   |                     |                         |                    | 1B:<br>2B:   |            |                         |               |                     |                         |                    |                    |                 |           |           |          |
|   | Copyright © 2000 Pa | Latrick A. Mo           | <b>J</b><br>Govern | ∠D:          |            |                         | <u> </u>      |                     |                         | I                  |                    |                 |           |           |          |
|   | Copyright © 2000 Pa |                         |                    | This         | s page may | be freely re            | eprinted or p | ohotocopied         |                         | http://www.        | baseballsc         | orecar          | d.con     | n         |          |

## THE EXPERT FOR ALL YOUR

HOME FINANCING NEEDS



Are you looking to buy a new home, refinance or renovate your home?

Call me, I would love to help you.



O: (571) 419-6632

M: (703) 622-6999

rferrara@mcleanmortgage.com www.RemigioFerrara.com



62

Not an offer to lend.

McLean Mortgage Corporation | NMLS ID: 99665 (www.nmlsconsumeraccess.org

### **Advertisers Index**


Please support the businesses that sponsor Panthers Baseball!

| Alice Veltri Miller, Allstate         | 14 | Hughes & Abarca Insurance, LLC     | 49            |
|---------------------------------------|----|------------------------------------|---------------|
| Andy's Home Improvements              |    | Klima Orthodontics                 |               |
| Aronnax Public Strategies             |    | Lice Stoppers, LLC                 |               |
| Banner Title Company                  |    | McCabes Printing Group             |               |
| Burke & Herbert Bank                  |    | Model Home Look                    | 58            |
| Cameron's Coffee and Chocolates       |    | Movement Chiropractic              | 36            |
| Dempsey Young, Allstate Insurance     |    | Northern Virginia Center for Oral, | Facial and    |
| Dominion Maids                        |    | Implant Surgery                    | 57            |
| Elizabeth Sullivan Financial          |    | Remigio Ferrara                    | 62            |
| Farrish of Fairfax                    |    | Rudolph & Paino, DDS, PLLC         | 14            |
| Fella Dolby Construction              |    | Snyder Baseball and Softball       | 52            |
| Fisher Custom Homes, LLC              |    | Susie Warren, Rodan and Fields     | 17            |
| Frances Irizarry, Avery Hess Realtors |    | TNT Financial Services, LLC        | 36            |
| Glory Days Grill Restaurants          |    | Vienna InnInside                   | e Front Cover |
| Got Dinner?                           |    | Washington Financial Group         | 10            |
| HireStrategy                          |    | WheelsOnSite                       | 2             |

# Thank you for your generous support!



### PROSPECTIVE STUDENT-ATHLETE BOOKLET



## Excellence Never Graduates

WCAC CHAMPIONS 1993, 2007, 2009, 2012
VISAA STATE CHAMPIONS 1994, 2004, 2008, 2009, 2012
14 CHAMPIONSHIP TITLES SINCE 2004
18 CHAMPIONSHIP GAMES: 2004 – 2017
NATIONALLY RANKED: '05, '07, '08, '09, '10, '16, '18
OVER 100 ALUMNI TO COLLEGE & PRO BASEBALL SINCE 2003

www.pvibaseball.com

## **Table of Contents**

#### Section 1-

-Paul VI Baseball Program Philosophy

#### Section 2-

-Quality School, Quality Education

#### Section 3-

-Great Facilities

#### Section 4-

-More Games equals More Experience... On a Higher Level

#### Section 5-



#### Section 6-

- -A Staff with Experience, Integrity & Connections
- -WHAT THEY'RE SAYING ABOUT PVI BASEBALL...

#### Section 7-

- -Contacts and Admissions Information
- -Prospective Player Survey

### Paul VI Baseball Philosophy

The focus of the baseball program is not just winning and producing baseball players. The staff at PVI believes that the game of baseball can be used to develop successful and productive members of society. Life skills such as time management, teamwork and commitment are just a few of the lessons that are stressed to all players. PVI baseball players are held to a higher set of standards and are expected to be first-class citizens, students, and gentlemen. Along with those ideals, the PVI staff feels that the purpose of high school itself is to prepare kids for college, so the purpose of our high school baseball program is to also prepare kids for college baseball. A key philosophy in the PVI Baseball Program is that academic performance strengthens athletic performance. If a player "gets it done" in the classroom, baseball will take care of itself.

The basic goals of our coaching staff for our players are as follows:

- To have fun, while appreciating the gift and glory of every day.
- To produce high achieving, college bound students.
- To produce gentlemen who are respectful, successful and productive members of society.
- To help each student-athlete reach his maximum potential and play baseball at the next level.

Priorities for those who participate in our program are as follows (in order):

- 1) Faith and Family
- 2) School and Baseball
- 3) Everything Else





2



## Quality School, Quality Education

## Pride Values Integrity

Paul VI Catholic High School is unique and our staff recognizes the uniqueness of each student. To this end, we offer the opportunity of a Catholic Education to a broad spectrum of students. Our school has a positive and encouraging atmosphere, allowing our students to benefit and achieve. Located in the heart of Fairfax County, PVI is the only Catholic High School in Fairfax County. Since it's opening in 1983, PVI has made a commitment to a superb overall high school experience for young men just like you.

Paul VI is the place to be! Christian values are intertwined with academic excellence, enthusiastic spirit, championship athletics, award winning fine arts, enriching clubs and many other great activities.

Quality is better than quantity and the schedule at PVI is more conducive to overall success. PVI offers study halls during the school day, along with more student holidays and more half days than most other schools, thus making it easier to manage your time.

PVI is committed to excellence. We guide nearly 99% of our students to the best colleges in the nation. PVI graduates take **P**ride, **V**alues and **I**ntegrity to the next level. We are always striving to make our students and our school even greater. **By having you become a "Panther" we can do both!** 



- Enrollment: 1000
- Christian Environment
- Academic Excellence
- Winning Athletic Tradition
- Excellent Facilities
- Friendly, Family Atmosphere
- Central Location
- Enthusiasm and School Spirit
- A Sense of Community
- A Place You Can Call Home

4

#### **Great Facilities**

While we are just a few years from moving to a beautiful new, state of the art campus and ballpark in Loudoun County, Paul VI Baseball currently boasts one of the finest baseball facilities in the area. Panther Field is an exciting and professional environment to practice and play. Home crowds regularly fill the bleachers around the complex!

#### The Panther Field Baseball Complex includes:

- A fully enclosed Major League size field with seating for over 2500 fans.
- Professional grounds maintenance by *Game Day Inc.*, providing the top natural Bermuda grass and Camden Yards dirt playing surface in the area.
- A state of the art, underground irrigation and drainage system.
- Batting practice "turtle" and array of professional screens.
- A 1600 square foot "press box & clubhouse" facility directly behind home plate with lockers, storage space and a coaches office.
- An upgraded sound system for announcing and music.
- An enlarged home dugout with large benches, bat rack, helmet rack and adequate equipment space.
- Two 90' x 20' artificial turf batting and pitching facilities.
- Multiple hitting stations set up to accommodate 20 hitters at one time.

#### Panther Field is the only on-campus home field in the WCAC with lights!

Panther Field is the only on-campus home field in the WCAC with lights! Paul VI is one of only three schools in the conference able to host a night game at all. Day games are great, but not all fans can make a day game and nothing beats the thrill and excitement of a game under the lights!



Panther Field: One of the Area's Best Natural Surfaces

## SEE PAGE 27 FOR FACILITIES AT OUR NEW CAMPUS, OPENING IN 2020



A day game view of the Panthers in action at Nellis Stadium at Panther Field from the RF foul line. The playing surface is pro-quality and hundreds of fans regularly fill the bleachers behind home plate and in parts of the outfield, giving Paul VI Baseball one of the highest attendance rates in the area for high school baseball.



Students fill the left field bleachers in the area known as "The Left Field Lounge."

#### More Games equals More Experience... On a Higher Level

The PVI Baseball Program plays as many games as any program in the area. Including scrimmages and post-season play, the Varsity team can play up to 35 games every year. After the regular season, the Varsity plays in the WCAC Tournament. Plus, if the Varsity finishes in the top eight of the Virginia Independent Schools Athletic Association (VISAA) Poll, they advance to the VA State Tournament for a chance to play at Richmond's historic Shepherd Stadium. The Panthers have won 4 State Championships and 3 WCAC Titles in the past 14 seasons along with being nationally ranked in 2005, 2007, 2008, 2009, 2010, 2016 and 2018. PVI's astounding record of 339-141 (.706) is evidence that PVI has played and won more games than any other area program from 2003 to 2018.

The JV team schedules at least 20 regular season contests per year (along with 3 to 4 scrimmages). That equates to at least seven more games than area public school J.V. teams will play. The JV has played and won as many games as any other area JV team since 2003, finishing every season but one with a winning record - including undefeated seasons in 2005 and 2016.

The quality of opponents at PVI is very high. As a member of the Washington Catholic Athletic Conference (WCAC), the Panthers always face a challenging conference schedule. PVI Baseball also schedules some of the best non-conference opponents from the Washington Metropolitan Area. The varsity team travels to California, Florida and/or South Carolina during spring break for additional non-conference games. Our fundraising program covers the expense of our trip.

#### Within the WCAC from 2003 to 2018:

- ☐ Seven of the WCAC's 10 teams have been ranked in the Washington Post Top 10.
- ☐ All three WCAC Virginia teams have been ranked in the VISAA Top 5
- □ Four WCAC teams have been Nationally Ranked by USA Today, ESPN and/or Baseball America, PVI, St. Johns, DeMatha and Good Counsel

The high level of competition not only makes you a better baseball player, it also draws the attention of college coaches and Major League scouts.

#### Other facts demonstrating our strength of schedule include:

- Multiple games (annually) against Nationally Ranked opponents.
- ☐ Multiple games (annually) against Washington Post Top 10 opponents.
- Every WCAC Varsity team has won at least 12 games and/or finished .500 since 2003.
- Over 65% of our opponents from 2003-2016 had a winning record.



#### The Washington Catholic Athletic Conference

The WCAC is comprised of the 10 largest Catholic High Schools in the Washington Metropolitan Area.

#### **VIRGINIA**

- -Bishop Ireton HS Cardinals
- -Bishop O'Connell HS Knights
- -Paul VI Catholic HS Panthers

#### MARYLAND

- -DeMatha Catholic HS Stags
- -Good Counsel HS Falcons -Bishop McNamara HS Mustangs
- -St. Mary's Ryken HS Knights The Heights

#### WASHINGTON, DC

- -Archbishop Carroll HS Lions\* -Gonzaga College HS Eagles
- -St. John's College HS Cadets

\* JV only



#### The Virginia Independent Schools Athletic Association

The VISAA consists of over 80 private high school baseball teams within the State of Virginia. The schools are grouped by size into three divisions. Paul VI plays at the most competitive, largest level... Division I Teams are ranked weekly throughout the season, with the final top eight earning an at large bid to the State Tournament.





Playing baseball at Paul VI Catholic High School gives you the "total package." It's something we like to call "The PVI Way."

At PVI we make a year-round effort for our program and our players. Although the coaching staff encourages participation in other sports at PVI, there are opportunities for baseball players to improve all year through team baseball camps and baseball specific weight training & conditioning. In other words, we have all the camps you need. The staff also monitors the academic progress of baseball players throughout the school year. Our high school program is more like a college program. The idea is to prepare you for the next level. Those who plan to participate in other sports, are not disadvantaged or looked down upon by missing off-season baseball activities. We encourage multi-sport athletes.

Our off-season conditioning program runs from late November through the start of baseball season and focuses on flexibility, cardiovascular strength & endurance, muscular strength & endurance, speed, plyo-metric power and nutrition. The coaching staff is well educated in the latest techniques to improve athletic performance. From late November through late February the PVI Baseball Staff coordinates camps for the players at local indoor baseball facilities. Players have a chance to improve skills with the coaching staff and prepare themselves for the upcoming season. In the summer, the staff co-coordinates at least 1-2 weeks of baseball camps in order for players to once again improve skills in the presence of PVI coaches and college coaches. The staff also produces a master schedule of PVI players' summer teams and makes regular visits to summer games.

The staff monitors academic progress year round through communication with the Dean of Academics and regular checks by the head coach on the school's intranet grading system. Players are typically referred to tutors and teachers who provide assistance if necessary. A major emphasis is placed on the idea of academic performance strengthening athletic performance. Players often attend after-school study hall with the coaching staff throughout the course of the season. This not only gives the players extra-time for schoolwork, it also further emphasizes our philosophies. The Principal, the Dean of Students and the Dean of Academics also visit the players once a year during practice to make sure each student-athlete fully understands the expectations of the institution.

Coaches meet with players before the season to set roles and goals. Following the each season, players have a post season meeting with coaches to set new goals. The idea is to continue successes and improve upon weaknesses. Coaches also meet with players and parents to discuss college options. The coaching staff provides information on college recruiting, NCAA rules & standards and a realistic expectation for all interested players. The coaching staff is in constant contact with colleges throughout the country to ensure that every player who wants to go to the next level can get there.

"The PVI Way" takes high school baseball to a new level. The PVI coaching staff brings a collegiate approach and a professional approach to the program. The high standards, academic monitoring, personal interest in each player, study halls, off-season conditioning and organized practices mirror the protocol for college baseball. Players are told "If you want to be a pro, act like one now". On that accord, our coaching staff makes every effort to run a program on a professional level. Although well experienced, the coaching staff is always looking for professional development opportunities. By attending clinics and collaborating with other high school coaches, college coaches and professionals, the PVI Staff focuses on properly teaching fundamentals with the latest techniques and the finer nuances of the game.



#### A Staff with Experience, Integrity & Connections

Now in his 16th year at PVI, **Head Coach Billy Emerson** and his staff have established Paul VI Baseball as one of the most successful and respected programs in America.

Panther Baseball is a family. Paul VI has maintained an amazing group of assistants for years. Assistants at the JV and Varsity levels bring years of high level playing and coaching experience to the program. The program features two alumni/former players, Matt LaBarge '10 and Ben Garner '11 who have returned to coach at Paul VI after college baseball careers. **Consistency breeds success!** 

The baseball staff is loaded with professionals who take their positions very seriously and realize the impact that their actions and decisions make on young lives. The staff also believes in the principles of a Catholic Education and focuses on using baseball as a tool to teach important life lessons. The coaches strongly believe in a wholesome, family atmosphere. Players at PVI aren't simply looked at as baseball players; they are members of a family and each member is just as important as the next. Success off the field is clearly evident as well. Grade point averages rise as rapidly as winning percentages and the Panthers have built a reputation as a dedicated, respectful and hard working group of young men.

\_\_\_\_\_\_

#### The PVI Baseball Coaching Staff includes:

- 3 former college baseball players, 2 former pros, and one former major league scout.
- 2 Paul VI Alums.
- 9 college degrees, including 3 master's degrees.
- 2 certified strength and conditioning instructors.
- · 4 coaches certified in first aid, CPR, and life saving techniques.
- 3 coaches who are married with children.
- Over 100 years combined coaching and teaching experience
- 3 coaches who work full-time in the building

Paul VI baseball has a rich history of sending players to the next level. Since 2003, that tradition has simply grown stronger. Along with numerous "walk-on" invitees, **the PVI staff has helped dozens of PVI players land a college roster spot**. First and foremost, PVI baseball players will go on to college. Secondly, if the player is willing to find the "best fit," he will go on to play college baseball.

See pages **24-25** in this media guide for a list of players who have gone on to play college baseball and beyond.



#### WHAT THEY'RE SAYING ABOUT PVI BASEBALL...

"Paul VI is the best baseball program I've ever been associated with. From the experience of our coaches, to the level of competition, to our off-season workouts; this is a high school program that rivals a top college program. I am very grateful for my experiences at PVI."



- Alex Gregory Infielder, Class of 2005 All-Met in 2005, All-State in 2004 & 2005, All-WCAC in 2004 & 2005, Co-MVP 2005, Four Year Starter at Radford University. Drafted by the New York Mets, 17<sup>th</sup> Round, 2009.

"Paul VI is a program that will continually produce good players, good students and good people. Billy Emerson and his staff are well experienced in every aspect of running a high quality operation. I've seen the highs and lows of high school programs throughout the country and anyone who has the chance to play at PVI should feel blessed."



- Bill Buck Regional Scout, Detroit Tigers, Retired 2002 Mid-Atlantic Scout of the Year, Mid-Atlantic Hall of Fame

"It's a pleasure watching PVI play baseball. It's refreshing to go to a high school game where people do things the right way. PVI kids play hard, hustle and compete... all the qualities needed to be successful in life. Hats off to the coaching staff for being good mentors to young people and ambassadors of the game."



- Karl Kuhn Pitching Coach, University of Virginia 2015 National Champions

"Billy was an easy player to coach because of his desire to win and passion for the game. I'm not surprised to see him running a successful program."



- Dayton Moore GM & Vice President Kansas City Royals 2015 World Series Champions

#### Contacts & Admissions Information

St. Paul VI Catholic High School 10675 Fairfax Boulevard Fairfax, VA 22030 703-352-0925

School Website: <a href="www.paulvi.net">www.paulvi.net</a>
Athletics Website: <a href="www.pvisports.net">www.pvisports.net</a>
Baseball Website: <a href="www.pvibaseball.com">www.pvibaseball.com</a>

Head Baseball Coach- Billy Emerson, phone: 703-352-0925

email: bemerson@paulvi.net

Director of Admissions- Eileen Hanley, office phone: 703-352-0925 ext.331

email: ehanley@paulvi.net

#### **Tuition Assistance**


By rule, no school within the WCAC is permitted to award athletic scholarships.

Needs-based tuition assistance and other scholarships are available at PVI.

#### **PAUL VI CATHOLIC H.S.TUITION RATES (2018-2019)**


|                         | Catholic Rate | Non-Catholic Rate |
|-------------------------|---------------|-------------------|
| 1 <sup>st</sup> Student | \$15,975.00   | \$19,975.00       |
| 2 <sup>nd</sup> Student | \$12,780.00   | \$19,975.00       |
| 3 <sup>rd</sup> Student | \$9,585.00    | \$19,975.00       |
|                         |               |                   |

Tuition may be paid in full or in installments (typically monthly) through FACTS Tuition Management (FACTS Tuition Management will bill an annual fee directly to the family for this service)




2012 WCAC and VISAA State Champs





2008 VISAA STATE CHAMPIONS – FINAL NATIONAL RANKING #12



2009 WCAC & VISAA STATE CHAMPIONS - RANKED #1 in Washington DC



## PAUL VI PANTHERS BASEBALL

### Prospective Player Survey


Please complete what applies to you and print clearly.

RETURN TO: PVI BASEBALL OFFICE – 10675 Fairfax Blvd. – Fairfax, VA 22030

| Your Name  | Too                 | lay's date                 |
|--|---------------------|----------------------------|
| Current School   | Locati              | on                         |
| Parent(s) full names   |                     |                            |
| Parent(s) home phoneP  | arent(s) email      |                            |
| Parent work phone(s)/  | mergency Phone_     | (Who) (Where) (#)          |
| Home address_  |                     |                            |
| (Street address)   | (City)              | (State) (Zip code)         |
| Your phone your email  |                     |                            |
| Gradeaged.o.b  |                     |                            |
| Height primary position  | on(s)               |                            |
| Secondary positionsbat:  | s (check one): [] L | ] R [] S throws: [] L [] R |
| Briefly describe your goal(s) for the upcoming season (pe                    | rsonal and/or team  | goals):                    |
|  |                     |                            |
| I intend to tryout for (check one): [] JV [] Vars                            |                     |                            |
| I will not miss any winter workouts/camps (check one): If FALSE, why?        | [] TRUE             | [] FALSE                   |
| I will not miss any portion of the spring season (check one): If FALSE, why? |                     |                            |
| FOR NEW PLAYERS ONLY   |                     |                            |
| How many years have you played organized baseball?                           |                     |                            |
| For what team and what league did you play last?                             |                     |                            |













## Richie Smiechowski #10

Richie,

Thank you for providing us with 15 years of outstanding baseball memories through your athleticism, leadership and sportsmanship!

We're so very proud of you!

All the best to you and the Panthers for a standout 2019 Season!

Love, Mom & Dad







## Proud to Support PVI Baseball





At Farrish of Fairfax you'll find hundreds of the latest Chrysler, Jeep, Dodge & RAM models to choose from, including Chrysler Pacifica minivans, Jeep Cherokee & Grand Cherokee SUVs, Jeep Wranglers, Dodge Chargers and RAM 1,500 trucks...all available for immediate delivery.

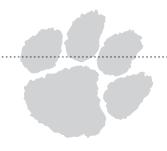
You'll also find a large inventory of pre-owned cars, SUVs and trucks to choose from, including Certified Pre-Owned Chrysler, Dodge, Jeep and RAM vehicles.

Whether you're looking for a new or used vehicle at Farrish of Fairfax, you'll experience our straightforward no-hassle approach in all of your dealings, along with our 5-Star Award Winning Customer Service.

Farrish of Fairfax is honored to be named DealerRater.com's Dealer Of The Year Award for three or more consecutive years starting in 2015.

Conveniently located at Fairfax Circle: 9610 Fairfax Blvd, Fairfax, VA 22031

## Panther Autographs













## John Barrie #6



















Good luck in your senior season at PVI and we are so excited for next year!

## McCabe's Printing AD