

WCAC CHAMPIONS: 1993, 2007, 2009, 2012 VISAA STATE CHAMPIONS: 1994, 2004, 2008, 2009, 2012 RANKED IN THE WASHINGTON POST: 1993-1994, 1999, 2005-2016 NATIONALLY OR REGIONALLY RANKED: 2005, 2007-2010, 2012, 2016 14 TOTAL CHAMPIONSHIP TITLES IN THE PAST 13 YEARS WINS IN 12 OF 17 CHAMPIONSHIP GAMES IN THE PAST 13 YEARS 75+ ALUMNI TO COLLEGE & PRO BASEBALL IN THE 21ST CENTURY

Paul VI Panthers Baseball



"A Tradition of Excellence" 2017 MEDIA GUIDE

www.pvibaseball.com




Washingtonian Top Orthodontist // Northern Virginia Magazine Top Orthodontist // Invisalign Top 1% Provider Official Orthodontist of the Washington Capitals, Wizards & Mystics

Paul VI High School

DR. ZACH CASAGRANDE & DR. ELVI BARCOMA

Schedule your complimentary smile analysis 703.574.2174 // nvorthodontics.com



NVORTHODONTICS.COM



2017 Panthers Baseball MEDIA GUIDE

Contents

| Paul VI Catholic High School | 3 |
|--|----|
| From the Desk of Head Coach Billy Emerson | 4 |
| Panther Patrons | 5 |
| From the Desk of the Athletic Director | 8 |
| Panthers Baseball Titles | 11 |
| 2016 Awards | 11 |
| History & Records | 13 |
| 2016 Final Stats | 22 |
| Virginia Independent State Baseball Association of the VISAA | 25 |
| Washington Catholic Athletic Conference | 25 |
| Panthers in the Pros and College | 26 |
| Panther Field | 29 |
| Varsity Head Coach | |
| Varsity Assistant Coaches | |
| 2017 Varsity/JV Baseball Schedule | |
| 2017 Varsity Roster | |
| Player Bios | 41 |
| Junior Varsity Coaches | 52 |
| 2017 Junior Varsity Roster | 56 |
| Blank Score Cards | 66 |
| Index of Advertisers | 69 |
| Prospective Student Athlete Booklet | 72 |

This Media Guide is produced by Paul VI staff and local businesses as a means of supporting and highlighting Panthers Baseball, particularly the young men of which we are all so proud. GO PANTHERS!!!



FOCUS on what's important to you.

That's what we do.

Washington Financial Group

Wealth Management • 401(k)

1410 Spring Hill Rd, Suite 425, McLean, VA 22102 703-847-4500 www.washfinancial.com

Securities offered through LPL Financial, Member FINRA/SIPC. Investment advice offered through Global Retirement Partners, LLC (GRP) a registered investment advisor. GRP, LPL Financial and Washington Financial Group are separate non-affiliated entities.



Paul VI Catholic High School



| Head of School | Virginia Colwell |
|-------------------------------------|-------------------------|
| Principal | Thomas Opfer |
| Chaplain | Rev. Michael J.R. Kelly |
| Dean of Students | Patrick McGroarty |
| Chief Financial Officer | Don La Velle |
| Director of Admissions/Student Life | Eileen Hanley |
| Director of Guidance | Dan Kochis |
| Director of Security | Mark Collier |
| | |

| Athletic Director | Billy Emerson |
|-----------------------------|----------------------|
| Assistant Athletic Director | Ken Kuberski |
| Varsity Baseball Coach | Billy Emerson |

Paul VI Catholic High School

10675 Fairfax Blvd, Fairfax, VA 22030

Phone: (703) 352-0925 • Fax: (703) 273-9845

Sports Hotline: (703) 352-0927

Admissions Email: ehanley@paulvi.net School Website: www.paulvi.net

Baseball Website: www.pvibaseball.com

Athletics Website: www.pvisports.net

From the Desk of Head Coach Billy Emerson

Dear PVI Baseball Supporters,

Welcome to PVI Baseball 2017. My coaching staff and I are honored to coach at such a great school with a warm and caring community and staff. Personally I have been amazingly blessed to be a part of PVI for the last 15 years and I am looking forward to the continued success of our baseball program.

Over 15 years ago, we all set out to rebuild a great high school baseball program. Since that time, Paul VI Baseball has risen to area and national prominence. Players, parents, supporters and coaches alike have worked tirelessly to keep our dreams alive and to provide the best for our student-athletes. We have accomplished much of what was planned and built one of the top baseball programs in the Mid-Atlantic region.

After winning our first State Championship in a decade in 2004, we have been regularly atop area rankings, nationally ranked and a staple of the Virginia State rankings over the past eight years. More recently, the 2009 Panthers became the first and only team to win the WCAC and State titles in the same season, followed by a repeat in 2012. Through 2016, PVI Baseball has won 14 championship titles in the last 13 years. Along the way, we have played and won more games than any team in the area, having compiled an astounding record of 296-123 (.706) over the past 14 seasons. Another byproduct of our progress is the collection of 75 student-athletes who have continued their baseball careers in college. More will join the collegiate baseball ranks following this season and all of our alumni (college players or not) have enjoyed success in their post high school endeavors. We like to feel that we played a part in that success and that the life lessons learned on the diamond at PVI will forever be applied to our players' daily lives. We are very proud of our former players, their families and their contributions to our success.

The more we accomplish, the more driven we are to succeed. Our ultimate goal, just as it was in 2002, is to build the best high school baseball program in America with the best young men in America. Within our structure our players are held to higher standards in and out of school. One of our goals is to build quality human beings through the sport of baseball by stressing the importance of life skills.

I hope all of you are as excited as our players and staff about this season and the potential of this year's team. Since November, the players have



been working hard in the classroom, the weight room, on the track and at indoor baseball facilities to bring you a championship season. This year's group could be the best team PVI history!

In further strengthening our program, we will continue to foster strong relationships with the PVI community and parochial schools to let every young man know that PVI has the best baseball program not only in the WCAC, but also in the entire area.

Thank you to all the businesses and patrons who have donated to our program through advertising. I would also like to thank those of you who have put in so much effort to make our program great. From fieldwork, to donations, communications, event planning, media guides, scorekeeping, announcing and more. . . without the Parents of PVI Baseball, we'd be nowhere! Your involvement is greatly appreciated! I especially want to thank my wife Lisa, my two daughters Amanda & Haley, my son William IV, and my family. You all afford me the time and support to do my best.

Thanks for coming and we'll see you at the next game.

God Bless, Billy Emerson



Panther Patrons

Thank you for your generosity!

| Grand Slan | n Club | \$1,000+ |
|-------------------------|--|---|
| Bria | n and Pat McDonnell | Arthur Tsiamis |
| Home Run | Club | \$500+ |
| | and Randy Lawson Ir and Mary Ann Adamson | Kathy and Adam Mejia Jill Foster and Brian Roach |
| RBI Club | | \$100+ |
| John Joe Ro Freeb | orne Family st Family | Alison Spivey Ann K. Ganzer Betty and Robert Clark Don and Cheryl Royal Nicole Tomlinson Michael and Margaret Reno |
| Panther Pric | de | |
| Holly | d Mrs. Al Bonner Markovich A. Valluzzo | Robert Wilson Karen New The Bonner Family |





LOOKING FOR A CAREER? LOOKING FOR TALENT?

HIRESTRATEGY IS YOUR PREMIER STAFFING FIRM IN THE WASHINGTON DC REGION

HireStrategy is a full-service professional staffing firm providing contract, direct hire and executive search solutions for employers in the Washington DC area.

Our recruiters specialize in providing candidates with personalized career management advice and placement services in the Technology, Finance & Accounting, Sales & Marketing, Recruiting & HR and Administrative fields.

> Give us a call today! 703.547.6700 www.hirestrategy.com



Building a better working world

Good luck to the Panthers from your friends at Ernst & Young!



2017 PANTHERS BASEBALL MEDIA GUIDE

From the Desk of The Athletic Director

Welcome to the 2016-2017 Baseball Season!

Across the board at PVI, we are blessed to have so many dedicated and decorated coaches leading our studentathletes. These are coaches who teach accountability, understand and encourage academic success, support each other's programs and work hard to build great teams based in faith.

Coaches who are "teachers" and Christian leaders with character and integrity make a tremendous difference in the lives of our children. Teaching our student-athletes to be respectful and accountable is teaching them to be successful in life.

We are also very fortunate to have such a strong network of support from our alumni, boosters, parents, school staff, and our overall community. No doubt about it...PVI is truly a special place.

It is critical to recognize the value that athletics have as an extremely important part of the educational process. More importantly, to recognize that our sports programs at PVI are an extension of our mission and our ministry. As a college-prep school we strive to run college-prep athletic programs so that our student-athletes who are able to combine the right amounts of ability and desire can move to the next level thanks to the PVI athletic experience.

At the same time, a major focus of our athletic program is to help our student-athletes to develop lasting life skills to use as they move on in college, in a career, as productive members of society, as husbands and wives, and as parents. When you surround a child with the gospel, discipline, integrity, and truth you can make a difference in his or her life forever. That is the core of our mission. It is easier to build boys and girls than it is to mend men and women.



Finally, I'd like to remind all of our spectators to be "good sports." Be a fan, but let the coaches coach and let the players play. Let's create a positive environment for all involved. One where student-athletes and parents get the most out of their experiences. One where winning isn't the only thing. One where opponents and officials are not taunted or humiliated. We want an environment where the emphasis is on positive relationships and learning important life lessons through hard work, competition and faith.

It is an honor and a privilege to serve as the Director of Athletics at PVI. I am humbled by our community's sense of togetherness. We are truly ONE TEAM! #TeamPVI

William H. Emerson III, RAA Director of Athletics Varsity Baseball Coach









Custom Kitchen & Bath Cabinets

Visit our Chantilly Showroom 4124 Walney Rd, Suite K Chantilly, VA 20151

(703) 378-8181

www.themodelhomelook.com



Panthers Baseball Titles & National Rankings

- 2016 Southeastern Baseball Classic Champions
- 2016 Nationally Ranked
- 2012 VISAA State Champions
- 2012 WCAC Champions
- 2010 DCSportsFan Challenge Champions
- 2010 Nationally Ranked
- 2009 VISAA State Champions
- 2009 WCAC Champions
- 2009 Southeastern Baseball Classic Champions
- 2009 Regionally Ranked
- 2008 VISAA State Champions
- 2008 Nationally Ranked

- 2008 WCAC Regular Season Champions
- 2008 Southeastern Baseball Classic Champions
- 2007 Nationally Ranked
- 2007 WCAC Regular Season Champions
- 2007 WCAC Champions
- 2005 Nationally Ranked
- 2005 WCAC South Champions
- 2004 VISBA State Champions
- 1999 WCAC South Champions
- 1994 VISBA State Champions
- 1993 WMAAC Champions

2016 Awards

Congratulations to the 2016 Panthers on their selection for the following awards:

ALL-MET SELECTIONS: 1st team: Jack Cunningham Honorable Mention: Michael Coritz

ALL-STATE SELECTIONS: 1st team: Jack Cunningham, Michael Coritz 2nd Team: Devon Adams, Kevin Kelly All-WCAC SELECTIONS: First Team: Jack Cunningham OF Devon Adams C Michael Coritz INF Second Team: Timmy Newell P, Kevin Kelly INF Honorable Mention: Jason Volpicelli INF, Clayton Baine INF, Michael Morgan UTIL, Liam McDonnell P

WCAC PLAYER OF THE YEAR: Jack Cunningham, PVI



At Your Service Since 1852

Daniel Adamson Assistant Vice President - Branch Manager

302 Maple Avenue West • Vienna, Virginia 22180 t: 703.684.1655 • d: 703.837.3737 • f: 703.281.0208 e: dadamson@burkeandherbertbank.com w: burkeandherbertbank.com



Stephan Tisseront, DDS, MS Specialist in Orthodontics for Children and Adults

Specialist in Orthodontics for Children and Adults High quality orthodontic care in a fun environment! © Lingual Braces placed behind the teeth! © Invisalign®. Straight teeth. No braces. © Clear ceramic braces

Complimentary consultation with this ad! Call (703) 773-1200 Conveniently located in the Plaza America Shopping Center 11720 Plaza America Drive, Suite 110, Reston, VA 20190 www.TisserontOrthodontics.com







Come see why we're the area's **most awarded** dental practice!

Dr. Shane Costa Cosmetic & Family Dentist

Dr. Stephenie Browning Family Dentist

Dr. Jonathan Konz Pediatric Dentist

Dr. Neha Garge Family Dentist





GREAT FALLS 10135 Colvin Run Road Great Falls, VA 22066

703.757.0833 costasmiles.com




BRAMBLETON 42395 Ryan Road Brambleton, VA 20148

703. 542. 7000 littlesmilesashburn.com



History & Records



Paul VI Catholic High School opened in the fall of 1983 and fielded its first baseball team at the JV level in the spring of 1984. The Panthers played their first season of Varsity baseball the following year in spring of 1985.

PVI has competed in the highly regarded Washington Catholic Athletic Conference (WCAC) since 1986. The WCAC was formerly known as the Washington Metro Athletic Conference (WMAC) until the fall of 1993. The WCAC is now comprised of 10 Catholic high schools from Washington DC, Maryland and Virginia. Three different WCAC baseball teams (including Paul VI) have been Nationally ranked in the past 9 seasons. The Conference used a divisional format (North and South) from 1998-2000 and from 2004-2005. The divisional format was dropped again in 2006 and the WCAC is now a straight 9-team conference.

Beyond conference play, PVI competed for the Virginia Catholic High School League (VCHSL) Championship from 1985 to 1991. In 1992, The Virginia Independent Schools Baseball Association (VISBA) was formed to provide a State Championship for all private high schools in the State of Virginia. The VISBA changed its acronym to VISAA in 2006 which stands for Virginia Independent Schools Athletic Association. Today, the VISAA includes almost 80 private schools throughout the State.

In 32 seasons of PVI Varsity Baseball, the Panthers have captured seventeen titles including the WMAC Tournament/Conference Championship (1993), two WCAC South Division Championships (1999 & 2005), two VISBA State Championships (1994 & 2004), three VISAA State Championships (2008, 2009 & 2012), three Southeastern Baseball Classic Championships (2008, 2009 & 2016), the DC Sportsfan Challenge Championship (2010), two WCAC Regular Season Championships (2007 & 2008), and three WCAC Tournament 'Conference Championships' in 2007, 2009 & 2012. All 17 championships were won in the past 24 years , including fourteen in the past thirteen years.

History of Rankings

LOCAL

Washington Post – Local Top 10: 1993, 1994, 1999, 2005-2010, 2012-16 FINAL RANKINGS: 1993 (#9), 2005 (#7), 2006 (#6), 2007-08 (#2), 2009 (#9), 2012 (#3) Washington Examiner – Local Top 10: 2005, 2006, 2007 FINAL RANKINGS: 2005 (#2), 2006 (#3), 2007 (#1) (Examiner rankings existed from 2005-2007)

DCSportsfan.Com Power Rankings: 2009-2014 FINAL RANKINGS: 2009 (#2), 2010 (#8), 2011 (#6), 2012 (#1) (DCSportsfan Power Rankings began in 2009)

ESPN/RISE Magazine – DC Area Top 10 Rankings: 2005-2014

MAX PREPS - DC Area Final Rankings: 2009 (#1), 2012 (#1)

NOVA Baseball Magazine - DC Area Final Rank: 2016 (#9, reached #1 in season)

Prep Baseball Report (PBR) - VA/DC Power 25+: 2016 (#26; reached #4 in season)

NATIONAL & REGIONAL

ESPN High Elite National 25: 2008 (#9)

ESPN High Elite Regional Rankings: 2008 (#6 in the SOUTH)

ESPN High Elite Final National 25: 2008 (#16)

ESPN High Elite Final Regional Rankings: 2008 (#8 in the SOUTH)

SchoolSports.Com (Rivals) - National Top 25: 2005 (#17), 2008 (#6)

PGCrosschecker.Com - National Top 50: 2007 (#41), 2008 (#9)

PGCrosschecker.Com – National Final Top 100: 2007 (#68)

PGCrosschecker.Com - South Preseason Regional Top 40: 2007 (#26) (existed in 2007)

PGCrosschecker.Com - National Final Top 100: 2008 (#12)

BCA Baseball America – National Top 25: 2008 (#17)

BCA Baseball America – National Final Top 50: 2008 (#32)

BCA Baseball America District 2 (VA, DC, MD, PA, DE, NJ, WV): 2009 (#7), 2012 (#5)

BCA Baseball America - Preseason National Top 50: 2010 (#48), 2016 (#48)

USA Today – National Super 25: 2008 (#6)

USA Today – Regional Rankings: 2008 (#4 in the SOUTH)

ESPN/RISE - National Top 25: 2008 (#3)

ESPN/RISE – Regional Rankings: 2008 (#1 in the EAST), 2009 (#16 in the EAST)

Easton/Collegiate Baseball – National Top 30: 2008 (#10)

Easton/Collegiate Baseball – National Final Top 30: 2008 (#12)

BaseballVA.Net - State Top 40 AAA & Private Schools: 2007 (#3) (existed in 2007)

VISAA – State Final Top 8 (prior to tournament): 1992-1994, 1996-2001, 2004-2015 (Ranked #1 in 2005 & 2008)

Yearly Team/Coach Records Through 2016

YEAR / (W-L) / HEAD COACH / POSTSEASON HIGHLIGHTS

Notes conference semifinals or higher and/or state tournament appearances. Championships listed in **bold.**

| 1984* (8-8) Rich Taylor (*denotes Junior Varsity level team) |
|--|
| 1985 (12-7) Rich Taylor |
| 1986 (11-9) Art Von Herbulis |
| 1987 (13-10) Art Von Herbulis – VCHSL Quarterfinal |
| 1988 (9-12) Art Von Herbulis |
| 1989 (11-11) Mickey Leap |
| 1990 (13-12) Mickey Leap |
| 1991 (16-11) Mickey Leap – WMAC Final |
| 1992 (15-14) Mickey Leap – WMAC Semifinal, VISBA Semifinal |
| 1993 (20-9) Mickey Leap – WMAC Conference Champions, VISBA Semifinal |
| 1994 (18-13) Mickey Leap – VISBA State Champions |
| 1995 (9-20) Mickey Leap |
| 1996 (13-16) Mickey Leap – WCAC Final, VISBA Quarterfinal |
| 1997 (14-13) Mickey Leap – VISBA Quarterfinal |
| 1998 (15-13) Dan Lehman – VISBA Semifinal |
| 1999 (20-11) Dan Lehman – WCAC South Division Champions , WCAC Semifinal, VISBA Semifinal |
| 2000 (16-9) Dan Lehman – WCAC Semifinal, VISBA Quarterfinal |
| 2001 (15-14) Dan Lehman — VISBA Quarterfinal |
| 2002 (11-17) Keith Newcombe (7-8) & Tom Hall (4-9) |
| 2003 (17-12) Billy Emerson |
| 2004 (17-12) Billy Emerson – VISBA State Champions |
| 2005 (26-5) Billy Emerson – WCAC South Division Champions , WCAC Final, VISBA Semifinal |
| 2006 (24-8) Billy Emerson – WCAC Final, VISAA Final |
| 2007 (27-4) Billy Emerson – WCAC Regular Season Champions, WCAC Conference Champions, VISAA Semifinal |
| 2008 (27-3) Billy Emerson – SBC Champions, WCAC Regular Season Champions, WCAC Semifinal, VISAA State Champions |
| 2009 (22-9) Billy Emerson - SBC Champions, WCAC Conference Champions, VISAA State Champions |
| 2010 (19-10) Billy Emerson — DC Sportsfan Challenge Champions , WCAC Semifinal, VISAA Semifinal |
| 2011 (17-12) Billy Emerson - VISAA Final |
| 2012 (23-11) Billy Emerson -WCAC Conference Champions, VISAA State Champions |
| 2013 (18-11) Jeff Nolan - WCAC Semifinal, VISAA Quarterfinal |
| 2014 (19-8) Jeff Nolan - WCAC Quarterfinal, VISAA Quarterfinal |
| 2015 (16-10) Jeff Nolan - WCAC Quarterfinal, VISAA Quarterfinal |
| 2016 (24-10) Jeff Nolan - SBC Champions, WCAC Semifinal, VISAA Final |
| |

OVERALL VARSITY RECORD 1985-2016 (32 seasons) 547 wins, 344 losses (.614) NUMBER OF WINNING SEASONS: 27

AVERAGE SEASON: 17.1 wins, 10.8 losses

(32 Varsity Seasons)

TOP FIVE SEASONS IN SCHOOL HISTORY Seasons with 20 or more games played. Ranked by winning percentage (postseason accomplishments listed).

- #1 2008 27-3, .900, SBC <u>Champions</u>, Regular Season <u>Champions</u>, Conference Semifinalists, State <u>Champions</u>
- #2 2007 27-4, .871, Regular Season <u>Champions</u>, Conference <u>Champions</u>, State Semifinalists
- #3 2005 26-5, .839, Division <u>Champions</u>, Conference Finalists, State Semifianlists
- #4 2006 24-8, .750, Conference Finalists, State Finalists
- #5 2016... 24-8, .750, SBC <u>Champions</u>, Conference Semifinalists, State Finalists

MOST WINS: 27 (2007 & 2008)

HIGHEST WINNING PERCENTAGE: .900 (2008)

CONFERENCE SEMIFINAL APPEARANCES: **16** (1991-93, 1999, 2000, 2005-14, 2016)

CONFERENCE CHAMPIONSHIP GAME APPEARANCES: 8

(1991, 1993, 1996, 2005-2007, 2009, 2012)

OVERALL CONFERENCE CHAMPIONSHIP GAME RECORD: **4-4** (Champions in 1993, 2007, 2009 & 2012)

STATE TOURNAMENT APPEARANCES: 23 (1987, 1992-94, 1996-2001, 2004-2016)

STATE SEMIFINAL APPEARANCES: **15** (1992-94, 1998-99, 2004-2012, 2016)

OVERALL STATE TOURNAMENT RECORD: 27-16 (Champions in 1994, 2004, 2008, 2009 & 2012)

Individual Coaching Records

1984-1985 – RICH TAYLOR (2 YEARS) 20-15 / .571 (includes one 8-8 JV season)

1986-1988 – ART VON HERBULIS (3 YEARS) 33-31/.516

1989-1997 – MICKEY LEAP (9 YEARS) 129-119 / .520 – 1993 Conference Champions, 1994 State Champions

1998-2001 – DAN LEHMAN (4 YEARS) 66-47 / .584 - 1999 Division Champions

2002 – KEITH NEWCOMBE (1/2 YEAR) 7-8/.467

2002 – TOM HALL (1/2 YEAR) 4-9/.308

2003-2012 – BILLY EMERSON (10 YEARS)

(219-86) (.718) – 2004 State Champions, 2005 Division Champions, 2007 Regular Season Champions, 2007 Conference Champions, 2008 Southeastern Baseball Classic Champions, 2008 Regular Season Champions, 2008 State Champions, 2009 SBC Champions, 2009 Conference Champions, 2009 State Champions, 2010 DCSportsfan.com Challenge Champions, 2012 Conference Champions, 2012 State Champions

2013-2016 -- JEFF NOLAN (4 YEARS) (77-37) (.675) 2016 SBC Champions



Here's our different:

We pay your fees at every ATM in America.

Ask about a Convenient Checking Account.

Bank to a different

703.684.1655 burkeandherbertbank.com or visit your nearest branch today.



FDIC Minimum deposit to open \$25. ©2017 Burke & Herbert Bank.







Team Performances

Best seasons by statistical category. Covers the years 2001 through 2016. GENERAL

GAMES PLAYED: 1st) 34 in 2012 2nd) 32 in 2006, 2007 & 2016

GAMES WON: 1st) 27 in 2008 & 2007 3rd) 26 in 2005

WINNING PERCENTAGE: 1st) .900 (27-3) in 2008 2nd) .871 (27-4) in 2007 3rd) .839 (26-5) in 2005

BATTING

BATTING AVERAGE: 1st) .372 in 2008 2nd).371 in 2005 3rd) .363 in 2006

RUNS SCORED: 1st) 284 in 2006 2nd) 269 in 2005 3rd) 265 in 2008

HITS: 1st) 310 in 2005 2nd) 308 in 2008 3rd) 301 in 2006

DOUBLES: 1st) 70 in 2008 2nd) 67 in 2005 3rd) 60 in 2004

TRIPLES: 1st) 21 in 2005 2nd) 17 in 2008 3rd) 15 in 2007

HOME RUNS: 1st) 33 in 2007 2nd) 31 in 2008 3rd) 23 in 2005 & 2006

RUNS BATTED IN: 1st) 253 in 2006 2nd) 237 in 2008 3rd) 227 in 2007

STOLEN BASES: 1st) 86 in 2004 2nd) 84 in 2003 3rd) 82 in 2003

STOLEN BASE PERCENTAGE: 1st) 98.1% (52 of 53) in 2015 2nd) 93.5% (86 of 91) in 2004 3rd) 90.9% in 2008 (50 of 55) & 2011 (30 of 33)

SLUGGING PERCENTAGE: 1st) .609 in 2008 2nd) .584 in 2005 3rd) .559 in 2007 ON BASE PERCENTAGE: 1st) .462 in 2008 2nd) .460 in 2006 3rd) .452 in 2005

OPS (SLUGGING % + ON BASE %): 1st) 1.071 in 2008 2nd) 1.036 in 2005 3rd) 1.005 in 2006

HR FREQUENCY (HR EVERY X AT BATS) 1st) 24.73 in 2007 2nd) 26.74 in 2008 3rd) 36.04 in 2005

WALKS: 1st) 142 in 2009 2nd) 139 in 2012 3rd) 137 in 2006

HIT BY PITCH: 1st) 38 in 2007 2nd) 34 in 2009 3rd) 31 in 2008

PITCHING

ERA (EARNED RUNS ALLOWED PER 7 IP) 1st) 1.35 in 2016 2nd) 1.73 in 2005 3rd) 1.80 in 2008

WHIP (WALKS + HITS ALLOWED PER INNING PITCHED) 1st) 0.92 in 2005 2nd) 0.99 in 2016 3rd) 1.10 in 2008

STRIKEOUTS PER GAME (STRIKEOUTS PER 7 IP) 1st) 9.03 in 2005 2nd) 8.09 in 2011 3rd) 7.86 in 2003

WALKS ALLOWED PER GAME (WALKS PER 7 IP) 1st) 1.36 in 2005 2nd) 1.86 in 2016 3rd) 2.17 in 2013

STRIKEOUT TO WALK RATIO (K/BB): 1st) 6.62 in 2005 2nd) 3.97 in 2016 3rd) 2.99 in 2008

TOTAL STRIKEOUTS: 1st) 245 in 2005 2nd) 234 in 2016 3rd) 220 in 2011

COMPLETE GAMES: 1st) 13 in 2012 2nd) 12 in 2006 3rd) 10 in 2005

COMPLETE GAME PERCENTAGE (CG as % of Games Started): 1st) 38.2% (13 of 34) in 2012 2nd) 37.5% (12 of 32) in 2006 3rd) 32.3% (10 of 31) in 2008

SHUT OUTS: 1ST) 11 in 2016 2ND) 10 in 2015 & 2007

INNINGS PITCHED: 1st) 228 in 2012 2nd) 222 in 2016 3rd) 208 in 2009

SAVES: 1st) 11 in 2005 & 2008 2nd) 10 in 2006

NO HITTERS

4/23/16 vs. Bishop Ireton: 2 Pitchers: Liam McDonnell (5, W) & Carter Spivey (1) - 6 innings (mercy rule)

3/10/16 vs. Potomac School: 2 Pitchers: Tim Newell (4, W) & Graeme Wright (1) - 5 innings (mercy rule)

3/28/15 vs. West Potomac: 2 Pitchers: Robert Riddick (4, W) & Michael Coritz (1) - 5 innings (mercy rule)

3/24/15 vs. St. Mary's Ryken: 3 Pitchers: Jack Cunningham (4, W), Kevin Kelly (2) & Trey Ramsey (1) – 7 innings

4/16/13 vs. Bishop Ireton: Braedon Lawson -- 6 innings (mercy rule)

4/12/12 vs. Hartsville: Braedon Lawson -- 5 innings (mercy rule)

3/17/09 vs. Fredericksburg Christian: 2 Pitchers Eric McGee (4, W)

& Josh Ruffin (1) - 5 innings (mercy rule)

5/13/08 vs. Collegiate School: Mike Mitchell - 5 innings (mercy rule)

3/28/06 vs. St. Mary's Ryken: 2 Pitchers Drew Shaw (4, W) & Jack Sullivan

(1) - 5 innings (mercy rule)

4/12/05 vs. Carroll: Scott Eastment - 5 innings (mercy rule)

4/21/04 vs. Carroll: 4 Pitchers Ryne Bromley (1), J.D. Polcari (2, W),

Mike Geraghty (1) & J.T. Richardson (1) - 5 innings (mercy rule)

- 3/27/02 vs. Good Counsel: Steve Jones 6 innings (mercy rule)
- 4/2/86 vs. Episcopal: Mike Ludwick 7 innings

5/3/85 vs. Congressional: Mike Ludwick - 7 innings

PERFECT GAME

3/14/09 vs. Hearts: 2 Pitchers Tyler Costello (4, W) & Koji Marks (1) - 5 innings (mercy rule)

Do Ordinary Things Extraordinarily Well! ~St. Francis de Sales





PVI BASEBALL INDIVIDUAL SEASON BATTING RECORDS

| Bat | ting Average | (Min 7 | 75 Plate | e Apps) |
|-----|-----------------------|--------|----------|---------|
| Rnk | Player Name | Class | Year | Avg |
| 1 | Chad Morgan | Sr | 2009 | .483 |
| 2 | Brett Moore | Sr | 2006 | .481 |
| 3 | Matt Murakami | Sr | 2008 | .479 |
| 4 | Scott Eastment | Sr | 2005 | .470 |
| 5 | Alex Gregory | Sr | 2005 | .468 |
| 6 | Alex Gregory | Jr | 2004 | .459 |
| 7 | Peter Verdin | Jr | 2007 | .458 |
| 8 | Zach Costello | Sr | 2007 | .448 |
| 9 | Jack Cunningham | Jr | 2015 | .438 |
| 10 | 0 | So | 2015 | .436 |
| 10 | Peter veruin | 30 | 2000 | .450 |
| On | Base Percentage | (Min 7 | 75 Plate | Annel |
| | Player Name | Class | Year | |
| | | Sr | 2009 | .593 |
| 1 | Chad Morgan | | | |
| 2 | Scott Eastment | Sr | 2005 | .571 |
| 3 | Alex Gregory | Sr | 2005 | .556 |
| 4 | Matt Murakami | Sr | 2008 | .545 |
| 5 | Peter Verdin | Jr | 2007 | .544 |
| 6 | Chad Morgan | Jr | 2008 | .537 |
| 7 | Zach Costello | Sr | 2007 | .519 |
| 8 | Reed Bromley | Sr | 2008 | .518 |
| 9 | Tim McCormick | Jr | 2007 | .516 |
| | Andrew Page | Jr | 2013 | .516 |
| | U U | | | |
| Slu | gging Percentage | (Min 7 | 75 Plate | Apps) |
| Rnk | Player Name | Class | Year | Slg% |
| 1 | Alex Gregory | Sr | 2005 | .924 |
| 2 | Zach Costello | Sr | 2007 | .885 |
| 3 | Chad Morgan | Sr | 2009 | .865 |
| 4 | Matt Murakami | Sr | 2003 | .833 |
| | | | | |
| 5 | Reed Bromley | Sr | 2008 | .765 |
| 6 | Brett Moore | Sr | 2006 | .753 |
| 7 | Alex Gregory | Jr | 2004 | .741 |
| 8 | Will Naylor | Sr | 2005 | .700 |
| 9 | Scott Eastment | Sr | 2005 | .699 |
| 10 | Jack Cunningham | Jr | 2015 | .688 |
| | | | | |
| | S (On Base% + Slug %) | • | 75 Plate | |
| Rnk | Player Name | | Year | |
| 1 | Alex Gregory | Sr | 2005 | 1.480 |
| 2 | Chad Morgan | Sr | 2009 | 1.458 |
| 3 | Zach Costello | Sr | 2007 | 1.404 |
| 4 | Matt Murakami | Sr | 2008 | 1.378 |
| 5 | Reed Bromley | Sr | 2008 | 1.284 |
| 6 | Scott Eastment | Sr | 2005 | 1.270 |
| 7 | | Sr | 2006 | |
| 8 | | Jr | 2004 | |
| 9 | Peter Verdin | Jr | 2007 | 1.190 |
| | TJ Guinan | Jr | 2007 | 1.130 |
| 10 | 15 Guillan | 51 | 2005 | 1.105 |
| HR | Frequency (AB per HR) | (Min T | 75 Plate | Annsl |
| | Player Name | | Year | |
| 1 | Alex Gregory | Sr | 2005 | 9.88 |
| 2 | | Jr | 2003 | |
| | Zach Costello | | | |
| 3 | | Sr | 2007 | 12.43 |
| | Chad Morgan | Sr | 2009 | 12.71 |
| 5 | Mike Mitchell | Sr | 2008 | 14.40 |
| 6 | | Sr | 2008 | |
| 7 | Reed Bromley | Sr | 2008 | 16.20 |
| | Brett Moore | Sr | 2006 | 16.20 |
| 9 | Tim McCormick | Jr | 2007 | 17.00 |
| | Lancing Voodor | Jr | 2010 | 17.40 |
| 10 | Lansing Veeder | 51 | 2010 | 17110 |

| Home Runs | | | | | | |
|-------------------|-------|------|----|--|--|--|
| Rnk Player Name | Class | Year | HR | | | |
| 1 Alex Gregory | Sr | 2005 | 8 | | | |
| 2 Dan Bracht | Jr | 2001 | 7 | | | |
| Zach Costello | Sr | 2007 | 7 | | | |
| Chad Morgan | Sr | 2009 | 7 | | | |
| 5 Mike Mitchell | Sr | 2008 | 5 | | | |
| Lansing Veeder | Jr | 2010 | 5 | | | |
| Brett Moore | Sr | 2006 | 5 | | | |
| Brett Bowers | Sr | 2008 | 5 | | | |
| Reed Bromley | Sr | 2008 | 5 | | | |
| Matt Murakami | Sr | 2008 | 5 | | | |
| Doubles | | | | | | |
| Rnk Player Name | Class | Year | 2B | | | |
| 1 Tim McCormick | Sr | 2008 | 12 | | | |
| Peter Verdin | Jr | 2007 | 12 | | | |
| 3 Jack Cunningham | Jr | 2015 | 11 | | | |

| - 3 | Jack Cummingham | JL | 2015 | ΤT |
|-----|----------------------------|-------|-------|------|
| | Alex Bryant | Sr | 2011 | 11 |
| | Zach Costello | Sr | 2007 | 11 |
| 6 | Matt Kianka | Jr | 2010 | 10 |
| | Mitchell Aker | Sr | 2012 | 10 |
| | Alex Gregory | Jr | 2004 | 10 |
| | Tyler Costello | Sr | 2010 | 10 |
| | Scott Eastment | Sr | 2005 | 10 |
| | 2 More Players tied with 2 | 10 | | |
| Ru | ns Scored | | | |
| Rnk | Player Name | Class | Year | Runs |
| 1 | Peter Verdin | Sr | 2008 | 42 |
| 2 | Peter Verdin | So | 2006 | 41 |
| 3 | Matt Murakami | Sr | 2008 | 39 |
| 4 | Alex Gregory | Sr | 2005 | 38 |
| 5 | Peter Verdin | Jr | 2007 | 35 |
| 6 | Will Naylor | Sr | 2005 | 34 |
| 7 | Lansing Veeder | So | 2009 | 33 |
| | Zach Costello | Sr | 2007 | 33 |
| 9 | Richard Mancari | Sr | 2012 | 32 |
| 10 | TJ Guinan (Twice) | So/Sr | 02/04 | 31 |
| | 3 More Players tied with 3 | 31 | | |
| Gai | mes Played | | | |
| | | | | |

| Gui | nies Playeu | | | |
|--------------------|--|---|--|--|
| Rnk | Player Name | Class | Year | GP |
| 1 | Lucas Martinez | Jr | 2012 | 34 |
| | Blake McCrea | Sr | 2012 | 34 |
| | Andrew Page | So | 2012 | 34 |
| 4 | Richard Mancari | Sr | 2012 | 33 |
| 5 | Clayton Baine | Sr | 2016 | 32 |
| | Jack Cunningham | Sr | 2016 | 32 |
| | Michael Morgan | Jr | 2016 | 32 |
| | Blake Banet | Sr | 2012 | 32 |
| | Michael Coritz | Sr | 2016 | 32 |
| | Matt Murakami | So | 2006 | 32 |
| | Mitchell Aker | Sr | 2012 | 32 |
| | | | | |
| Wa | lks | | | |
| | I ks Player Name | Class | Year | BB |
| | | Class 4 | Year 2008 | BB 24 |
| Rnk | Player Name | | | |
| Rnk | Player Name Scott Eastment | 4 | 2008 | 24 |
| Rnk 1 | Player Name Scott Eastment Chad Morgan | 4 Sr | 2008 2009 | 24 24 |
| Rnk 1 3 | Player Name Scott Eastment Chad Morgan Scott Eastment | 4 Sr So | 2008 2009 2003 | 24 24 21 |
| Rnk 1 3 | Player Name Scott Eastment Chad Morgan Scott Eastment Brett Bowers | 4 Sr So Sr | 2008 2009 2003 2008 | 24 24 21 20 |
| Rnk 1 3 | Player Name Scott Eastment Chad Morgan Scott Eastment Brett Bowers Reed Bromley | 4 Sr So Sr Sr | 2008 2009 2003 2008 2008 | 24 24 21 20 20 |
| Rnk 1 3 4 | Player Name Scott Eastment Chad Morgan Scott Eastment Brett Bowers Reed Bromley Scott Eastment | 4 Sr So Sr Sr Sr | 2008 2009 2003 2008 2008 2008 | 24 24 21 20 20 20 |
| Rnk 1 3 4 | Player Name Scott Eastment Chad Morgan Scott Eastment Brett Bowers Reed Bromley Scott Eastment Reed Bromley | 4 Sr So Sr Sr Sr So | 2008 2009 2003 2008 2008 2005 2006 | 24 24 21 20 20 20 19 |
| Rnk 1 3 4 | Player Name Scott Eastment Chad Morgan Scott Eastment Brett Bowers Reed Bromley Scott Eastment Reed Bromley Dan Bracht | 4 Sr So Sr Sr Sr So Jr | 2008 2009 2003 2008 2008 2005 2005 2006 2001 | 24 24 21 20 20 20 19 19 |

Runs Batted In Rnk Player Name Class Year RBI 1 Zach Costello 2007 37 Sr 2 Alex Gregory 2005 35 Sr 3 Reed Bromley Sr 2008 34 Chad Morgan Sr 2009 34 5 Lucas Martinez Jr 2012 32 6 Matt Murakami 2007 31 Jr 7 Dan Delmore Sr 2001 30 8 Alex Gregory Jr 2004 29 Brett Bowers Jr 2007 29 10 Lansing Veeder Fr 2008 28 2 More Players tied with 28 Triples Rnk Player Name Class Year 3B 1 Matt Murakami Sr 2008 5 Will Naylor 3 Andrew Page Sr 2005 5 Andrew PageSr20144Ryan MurakamiSr20104 Trey McMenamin Sr 2005 4 Brett Bowers Jr 2007 4 Alex Bryant Sr 2011 4 Chad MorganJr20084Peter VerdinSr20084 10 Thomas Van De Houten Sr 2013 3 10 More Players tied with 3 Hits Rnk Player Name Class Year Hits 1 Matt Muraκann 2 Peter Verdin Jr 2007 4++ 3 Chad Morgan Sr 2009 43 Jack Cunningham Sr 2016 43 5 Peter Verdin So 2006 41 Mill Navlor Sr 2005 41 2001 40 40 40 1 Matt Murakami 46 2008 Will Naylor June 2001 7 Dan Delmore Sr 2001 June 2004 39 June 2004 TJ Guinan Sr 2004 39 Brett Moore Sr 2006 39 4 More Players tied with 39 Stolen Bases Player Name Class Year SB 1Peter Verum2Will NaylorSr20053Peter VerdinJr20074Michael MorganJr201616Sr20011616200315 1 Peter Verdin So 2006 30 6 TJ Guinan Jr 2003 15 7Peter VerdinSr2008148Mike GeraghtySr200413Jack CunninghamJr201513Will Nerder Will Naylor Richard Mancari Jr 2004 13 Sr 2012 13 Hit by Pitch Rnk Player Name Class Year HbP 1 Clayton Baine Sr 2016 11 2 TJ Guinan Jr 2003 10 3 Clayton Baine Jr 2015 9 Cody Reeves Sr 2009 9 Blake McCrea Sr 2012 9 6 Peter Verdin 2008 7 Sr 7 Tyler Costello Sr 2010 6 Tim McCormick Jr 2007 6 Lansing Veeder So 2009 6 Peter Verdin So 2006 6



PVI BASEBALL INDIVIDUAL CAREER BATTING RECORDS

| Batting Average | (Min 150 Plate Apps) |
|---|---|
| Rnk Player Name | Yrs From-To Avg |
| 1 Alex Gregory | 2 2004-05 .463 |
| 2 Chad Morgan | 4 2006-09 .434 |
| 3 Peter Verdin | 3 2006-08 .428 |
| 4 Brett Moore | 4 2003-06 .420 |
| 5 Will Naylor | 3 2003-05 .395 |
| 6 Zach Costello | 2 2006-07 .387 |
| 7 TJ Guinan | 3 2002-04 .386 |
| 8 Scott Eastment | 4 2002-05 .382 |
| 9 Jack Cunningham | 4 2013-16 .374 |
| 10 Reed Bromley | 3 2006-08 .367 |
| | |
| On Base Percentage | (Min 150 Plate Apps) |
| Rnk Player Name | Yrs From-To OB% |
| 1 Chad Morgan | 4 2006-09 .555 |
| 2 Alex Gregory | 2 2004-05 .529 |
| 3 Peter Verdin | 3 2006-08 .512 |
| 4 Brett Moore | 4 2003-06 .500 |
| 5 Reed Bromley | 3 2006-08 .492 |
| 6 Scott Eastment | 4 2002-05 .488 |
| 7 Zach Costello | 2 2006-07 .471 |
| 8 Tim McCormick | 3 2006-08 .463 |
| 9 TJ Guinan | 3 2002-04 .462 |
| 10 Brett Bowers | 4 2005-08 .456 |
| | |
| Slugging Percentage | (Min 150 Plate Apps) |
| Rnk Player Name | Yrs From-To Slg% |
| 1 Alex Gregory | 2 2004-05 .829 |
| 2 Zach Costello | 2 2006-07 .742 |
| 3 Chad Morgan | 4 2006-09 .736 |
| 4 Peter Verdin | 3 2006-08 .655 |
| 5 Reed Bromley | 3 2006-08 .649 |
| 6 Brett Moore | 4 2003-06 .649 |
| 7 Tyler Costello | 4 2007-10 .631 |
| 8 TJ Guinan | 3 2002-04 .618 |
| 9 Will Naylor | 3 2003-05 .596 |
| 10 Tim McCormick | 3 2006-08 .592 |
| | |
| OPS (On Base% + Slug %) | (Min 150 Plate Apps) |
| Rnk Player Name | Yrs From-To OPS |
| 1 Alex Gregory | 2 2004-05 1.358 |
| 2 Chad Morgan | 4 2006-09 1.291 |
| 3 Zach Costello | 2 2006-07 1.213 |
| 4 Peter Verdin | 3 2006-08 1.167 |
| 5 Brett Moore | 4 2003-06 1.149 |
| 6 Reed Bromley | 3 2006-08 1.141 |
| 7 TJ Guinan | |
| | |
| 8 Tim McCormick | 3 2006-08 1.056 |
| 9 Will Naylor | 3 2003-05 1.046 |
| 10 Tyler Costello | 4 2007-10 1.039 |
| HR Frequency (AB per HR) | (Min 150 Plate Apps) |
| Rnk Player Name | Yrs From-To AB/HR |
| 1 Alex Gregory | 2 2004-05 13.67 |
| 2 Zach Costello | 2 2006-07 15.50 |
| | 4 2007-10 18.57 |
| 3 Tyler Costello | |
| 3 Tyler Costello | |
| 4 Reed Bromley | 3 2006-08 18.80 |
| 4 Reed Bromley5 Dan Bracht | 32006-0818.8022001-0219.00 |
| 4 Reed Bromley 5 Dan Bracht 6 Chad Morgan | 32006-0818.8022001-0219.0042006-0920.22 |
| Reed Bromley Dan Bracht Chad Morgan Tim McCormick | 3 2006-08 18.80 2 2001-02 19.00 4 2006-09 20.22 3 2006-08 23.00 |
| Reed Bromley Dan Bracht Chad Morgan Tim McCormick Brett Bowers | 32006-0818.8022001-0219.0042006-0920.22 |
| 4 Reed Bromley 5 Dan Bracht 6 Chad Morgan 7 Tim McCormick 8 Brett Bowers 9 Mike Mitchell | 3 2006-08 18.80 2 2001-02 19.00 4 2006-09 20.22 3 2006-08 23.00 4 2005-08 23.27 4 2005-08 23.86 |
| Reed Bromley Dan Bracht Chad Morgan Tim McCormick Brett Bowers | 3 2006-08 18.80 2 2001-02 19.00 4 2006-09 20.22 3 2006-08 23.00 4 2005-08 23.27 |

| Hor | me Runs | | | |
|-------------|----------------------------------|--------|--------------------|-----------|
| Rnk | Player Name | Yrs | From-To | HR |
| 1 | Lansing Veeder | 4 | 2008-11 | 14 |
| 2 | Alex Gregory | 2 | 2004-05 | 12 |
| 3 | Brett Bowers | 4 | 2005-08 | 11 |
| 4 | Zach Costello | 2 | 2006-07 | 10 |
| | Reed Bromley | 3 | 2006-08 | 10 |
| 6 | Chad Morgan | 4 | 2006-09 | 9 |
| 7 | Dan Bracht | 2 | 2001-02 | 8 |
| | Tim McCormick | 3 | 2006-08 | 8 |
| | Peter Verdin | 3 | 2006-08 | 8 |
| 10 | | 4 | | 8 7 |
| 10 | Tyler Costello | | 2007-10 | / |
| D | 4 More Players tied with | / | | |
| | ubles | | | 20 |
| | Player Name | | From-To | |
| | Peter Verdin | 3 | 2006-08 | 30 |
| 2 | Jack Cunningham | 4 | 2013-16 | 25 |
| | Lansing Veeder | 4 | 2008-11 | 25 |
| 4 | TJ Guinan | 3 | 2002-04 | 22 |
| 5 | Jack Morgan | 3 | 2012-14 | 20 |
| | John Ralston | 3 | 2005-07 | 20 |
| | Scott Eastment | 4 | 2002-05 | 20 |
| 8 | Reed Bromley | 3 | 2006-08 | 19 |
| | Alex Gregory | 2 | 2004-05 | 18 |
| 2 | Will Naylor | 3 | 2004-05 | 18 |
| | 2 More Players tied with | | 2000-00 | 10 |
| D | s Scored | 10 | | |
| | | V | Free T | D |
| | Player Name | Yrs | From-To | |
| 1 | Peter Verdin | 3 | 2006-08 | 118 |
| 2 | Lansing Veeder | 4 | 2008-11 | 96 |
| 3 | TJ Guinan | 3 | 2002-04 | 87 |
| 4 | Matt Murakami | 3 | 2006-08 | 80 |
| 5 | Scott Eastment | 4 | 2002-05 | 74 |
| 6 | Brett Bowers | 4 | 2005-08 | 73 |
| 7 | Will Naylor | 3 | 2003-05 | 71 |
| | Trey McMenamin | 4 | 2002-05 | 71 |
| 9 | Tim McCormick | 3 | 2006-08 | 69 |
| | Andrew Page | 3 | 2012-14 | 68 |
| 10 | Clayton Baine | 4 | 2012-14 | 68 |
| Sar | nes Played | - | 2015 10 | 00 |
| | • | Ver | Frank Ta | CD |
| | Player Name | | From-To | |
| | Lansing Veeder | 4 | 2008-11 | |
| 2 | Scott Eastment | 4 | 2002-05 | |
| 3 | Clayton Baine | 4 | 2013-16 | 109 |
| 4 | Brett Bowers | 4 | 2005-08 | 105 |
| 5 | Trey McMenamin | 4 | 2002-05 | 103 |
| 6 | Jack Cunningham | 4 | 2013-16 | 94 |
| 7 | Matt Murakami | 3 | 2006-08 | 92 |
| | Peter Verdin | 3 | 2006-08 | 91 |
| 9 | Lucas Martinez | 3 | 2011-13 | 90 |
| | John Ralston | 3 | 2005-07 | 89 |
| -0 | | 5 | 2000 07 | 55 |
| Na | lks | | | |
| | Player Name | Yrs | From-To | BB |
| | | | | |
| 1 | Scott Eastment | 4 | 2001-05 | 55 E 1 |
| 2 | Brett Bowers | 4 | 2005-08 | 51 |
| | Chad Morgan | 4 | 2006-09 | 51 |
| | Reed Bromley | 3 | 2006-08 | 44 |
| 4 | Jack Morgan | 3 | 2012-14 | 43 |
| 4 5 | | 4 | 2008-11 | 42 |
| 5 | Lansing Veeder | | | 40 |
| 5 | Lansing Veeder Lucas Martinez | 3 | 2011-13 | 42 |
| 5 | - | 3 4 | 2011-13 2013-16 | 42 42 |
| 5 6 | Lucas Martinez Devon Adams | 4 | 2013-16 | 42 |
| 5 6 9 | Lucas Martinez | | | |

| Rur | ns Batted In | | | |
|-----|----------------------------|-----|---------------------------------|------|
| | Player Name | Yrs | From-To | RBI |
| 1 | Lansing Veeder | 4 | 2008-11 | 86 |
| 2 | Matt Murakami | 3 | 2006-08 | 76 |
| 3 | Peter Verdin | 3 | 2006-08 | 73 |
| 4 | Brett Bowers | 4 | 2005-08 | 71 |
| 5 | Reed Bromley | 3 | 2006-08 | 69 |
| 6 | Scott Eastment | 4 | 2002-05 | 68 |
| 7 | Lucas Martinez | 3 | 2011-13 | 67 |
| 8 | Chad Morgan | 4 | 2006-09 | 66 |
| 9 | Alex Gregory | 2 | 2004-05 | 64 |
| 10 | Devon Adams | 4 | 2013-16 | 61 |
| | | | | |
| • | oles | | | |
| | Player Name | Yrs | From-To | 3B |
| 1 | TJ Guinan | 3 | 2002-04 | 9 |
| 2 | Andrew Page | 3 | 2012-14 | 8 |
| | Matt Murakami | 3 | 2006-08 | 8 |
| 4 | Will Naylor | 3 | 2003-05 | 7 |
| 5 | Chad Morgan | 4 | 2006-09 | 6 |
| | Peter Verdin | 3 | 2006-08 | 6 |
| | Trey McMenamin | 4 | 2002-05 | 6 |
| 8 | Jack Cunningham | 4 | 2013-16 | 5 |
| 9 | Thomas Van de Houten | 2 | 2012-13 | 4 |
| | Alex Bryant | 2 | 2010-11 | 4 |
| | 7 More Players tied with 4 | | | |
| Hit | | | | |
| Rnk | Player Name | Yrs | From-To | Hits |
| 1 | Matt Carullo | 4 | 1996-99 | 127 |
| 2 | Peter Verdin | 3 | 2006-08 | 124 |
| 3 | Lansing Veeder | 4 | 2008-11 | 116 |
| 4 | Scott Eastment | 4 | 2002-05 | 102 |
| | Jack Cunningham | 4 | 2013-16 | 102 |
| 6 | TJ Guinan | 3 | 2002-04 | 101 |
| 7 | Matt Murakami | 3 | 2006-08 | 96 |
| 8 | Brett Bowers | 4 | 2005-08 | 88 |
| 9 | Will Naylor | 3 | 2003-05 | 86 |
| 10 | Chad Morgan | 4 | 2006-09 | 79 |
| | 2 More Players tied with 7 | 9 | | |
| Sto | len Bases | | | |
| | Player Name | Yrs | From-To | SB |
| 1 | Peter Verdin | 3 | 2006-08 | 64 |
| 2 | Will Naylor | 3 | 2003-05 | 42 |
| 3 | TJ Guinan | 3 | 2002-04 | 38 |
| 4 | Trey McMenamin | 4 | 2002-05 | 34 |
| 5 | Jack Cunningham | 3 | 2014-16 | 33 |
| 6 | Andrew Page | 3 | 2012-14 | 26 |
| 7 | Matt Murakami | 3 | 2006-08 | 22 |
| | Clayton Baine | 4 | 2013-16 | 22 |
| 9 | Michael Morgan | 2 | 2016- | 21 |
| | Mike Geraghty | 3 | 2002-04 | 21 |
| Hit | by Pitch | | | |
| | Player Name | Yrs | From-To | HbP |
| 1 | Clayton Baine | 4 | 2013-16 | 22 |
| 2 | TJ Guinan | 3 | 2002-04 | 19 |
| 3 | Peter Verdin | 3 | 2006-08 | 18 |
| 4 | Tim McCormick | 3 | 2006-08 | 13 |
| 5 | Lansing Veeder | 4 | 2008-11 | 11 |
| 0 | Blake McCrea | 2 | 2011-12 | 11 |
| 7 | Reed Bromley | 3 | 2006-08 | 10 |
| | Matt Kianka | 4 | 2008-11 | 10 |
| 9 | Will Naylor | 3 | 2003-05 | 9 |
| 2 | Michael Morgan | 2 | 2005 05 2016 - | 9 |
| | | - | | - |

PVI BASEBALL INDIVIDUAL SEASON PITCHING RECORDS

| ER/ | A (Earned Runs per 7 IP) | (Min | imum . | 25 IP) |
|-----------------|-------------------------------|-------------|--------|----------------|
| Rnk | Pitcher Name | Class | Year | ERA |
| 1 | Will Naylor | Sr | 2005 | 0.27 |
| 2 | Jack Cunningham | Sr | 2016 | 0.53 |
| 3 | Kevin Kelly | Sr | 2016 | 0.59 |
| 4 | Drew Shaw | So | 2006 | 0.86 |
| 5 | Scott Eastment | So | 2003 | 1.06 |
| 6 | JT Richardson | Jr | 2004 | 1.08 |
| 7 | Drew Shaw | Sr | 2008 | 1.14 |
| 8 | Mike Mitchell | Jr | 2007 | 1.19 |
| 9 | Tim Newell | Sr | 2016 | 1.26 |
| 10 | JD Polcari | So | 2004 | 1.28 |
| | | | | |
| WH | IIP (BB + Hits per IP) | (Min | imum . | 25 IP) |
| Rnk | Pitcher Name | Class | Year | WHIP |
| 1 | Will Naylor | Sr | 2005 | 0.71 |
| 2 | Kevin Kelly | Sr | 2016 | 0.73 |
| 3 | Tim Newell | Sr | 2016 | 0.77 |
| 4 | Drew Shaw | Sr | 2008 | 0.81 |
| 5 | Scott Eastment | Sr | 2005 | 0.82 |
| 6 | Braedon Lawson | Sr | 2013 | 0.82 |
| 7 | JT Richardson | Sr | 2005 | 0.91 |
| 8 | Drew Shaw | So. | 2006 | 0.92 |
| 9 | Greg Wiegand | Sr | 2008 | 0.93 |
| 10 | 0 0 | Sr | 2016 | 0.94 |
| 10 | Juck curringham | 51 | 2010 | 0.54 |
| Stri | keouts/Gm (K per 7 IP) | (Min | imum . | 25 ID) |
| | | • | | |
| <u>кнк</u> 1 | Pitcher Name JT Richardson | Class Sr | 2005 | K/Gm |
| 2 | Robbie Kidd | Sr | 2005 | 10.50 10.28 |
| | | | | |
| 3 | Steve Grodek | Sr | 2003 | 9.90 |
| 4 | Kevin Kelly | Sr | 2016 | 9.81 |
| 5 | Tyler Costello | Jr Cu | 2009 | 9.41 |
| 6 | Jeff Manthe | Sr | 2004 | 9.33 |
| 7 | Scott Eastment | Sr | 2005 | 9.25 |
| 8 | Braedon Lawson | Sr | 2013 | 9.10 |
| 9 | Brett Moore Drew Shaw | Jr Cu | 2005 | 9.04 |
| 10 | DIEW SIIdW | Sr | 2008 | 8.89 |
| 14/0 | lks/Gm (BB per 7 IP) | 10.01 | | 25 (0) |
| | | • | imum . | , |
| | Pitcher Name | Class | Year | BB/Gm |
| 1 | JT Richardson | Sr | 2005 | 0.86 |
| 2 | | Sr | 2016 | |
| 3 | Joseph Salzano | Jr | 2012 | 1.06 |
| 4 | Liam McDonnell | Jr | 2016 | 1.09 |
| 5 | JD Polcari | Jr | 2005 | 1.11 |
| 6 | Joseph Salzano | Sr | 2013 | 1.13 |
| 7 | Brett Moore | Sr | 2006 | 1.25 |
| 8 | JD Polcari | Sr | 2006 | 1.30 |
| 9 | Jack Cunningham | Sr | 2016 | 1.32 |
| 10 | Brett Moore | Jr | 2005 | 1.33 |
| | | | | |
| Wi | nning Percentage | (Mini | mum 5 | Wins) |
| | Pitcher Name | Class | Year | Win % |
| 1 | Will Naylor (9-0) | Sr | 2005 | 1.000 |
| | Drew Shaw (6-0) | Sr | 2008 | 1.000 |
| | Jonathan Bitto (6-0) | Sr | 2011 | 1.000 |
| | Mike Mitchell (5-0) | Sr | 2008 | 1.000 |
| 5 | Tyler Costello (8-1) | So | 2008 | .889 |
| | Mike Mitchell (8-1) | Jr | 2007 | .889 |
| 7 | Joseph Salzano (7-1) | Jr | 2012 | .875 |
| 8 | Drew Shaw (6-1) | Jr | 2007 | .857 |
| 9 | Drew Shaw (5-1) | So | 2006 | .833 |
| | Lansing Veeder (5-1) | Jr | 2010 | .833 |
| | | | | |

| Wi | ns | | | |
|---------|---------------------------|----------------|----------------------|-----------|
| | Pitcher Name | Class | Year | Wins |
| 1 | Will Naylor | Sr | 2005 | 9 |
| 2 | Tyler Costello | So | 2003 | 8 |
| Z | | | | |
| | Mike Mitchell | Jr | 2007 | 8 |
| 4 | Joseph Salzano | Jr | 2012 | 7 |
| | Braedon Lawson | Jr | 2012 | 7 |
| | JD Polcari | Sr | 2006 | 7 |
| 7 | Jonathan Bitto | Sr | 2011 | 6 |
| | Drew Shaw | Sr | 2008 | 6 |
| | Drew Shaw | Jr | 2007 | 6 |
| | | 51 | 2013 | 6 |
| | Joseph Salzano | ~ | 2015 | 0 |
| - | 2 More Pitchers tied with | 16 | | |
| Sav | | | | |
| | Pitcher Name | | Year | |
| 1 | Michael Coritz | So | 2014 | 4 |
| | Greg Wiegand | Sr | 2008 | 4 |
| | Brett Moore | Jr | 2005 | 4 |
| | Mitchell Aker | So | 2010 | 4 |
| | Robbie Kidd | So | 2009 | 4 |
| | Pat Commins | Jr | 2003 | 4 |
| 7 | | | | |
| / | Michael Coritz | Sr | 2016 | 3 |
| | Reed Bromley | So | 2006 | 3 |
| | Greg Wiegand | Jr | 2007 | 3 |
| | Peter Verdin | Jr | 2007 | 3 |
| | 2 More Pitchers tied with | n 3 | | |
| Gai | mes Pitched | | | |
| Rnk | Pitcher Name | Class | Year | GP |
| 1 | Kevin Kelly | So | 2014 | 14 |
| - | Steve Jones | Sr | 2014 | |
| | | | | |
| | Jack Weeks | So | 2016 | 14 |
| | Braedon Lawson | Jr | 2012 | |
| 5 | Joseph Salzano | Jr | 2012 | 13 |
| | Will Naylor | Sr | 2005 | 13 |
| | Robert Newell | Sr | 2012 | 13 |
| | Patrick Gartlan | Sr | 2003 | |
| 9 | Mark Gunst | Sr | 2012 | |
| 2 | JD Polcari | Sr | 2006 | 12 |
| | 7 More Pitchers tied with | | 2000 | 14 |
| 5 | mes Started | 1 12 | | |
| | | Class | Ver | CC |
| nk 1 | Pitcher Name | Class Sr | Year 2002 | GS 12 |
| _ | Steve Jones | | | |
| | Jack Cunningham | Sr | 2016 | |
| 3 | Tyler Costello | Jr | 2009 | 10 |
| | JD Polcari | Sr | 2006 | 10 |
| | Braedon Lawson | Jr | 2012 | 10 |
| 6 | Steve Jones | Jr | 2001 | 9 |
| | Will Naylor | Sr | 2005 | 9 |
| | Drew Shaw | Jr | 2007 | 9 |
| | Brett Moore | | | |
| | | Sr | 2006 | 9 |
| | Mark Gunst | Sr | 2012 | 9 |
| | Joseph Salzano | Jr | 2012 | 9 |
| Cor | nplete Games | | | |
| Rnk | Pitcher Name | Class | Year | CG |
| 1 | Will Naylor | Sr | 2005 | 6 |
| | Brett Moore | Sr | 2006 | 6 |
| 3 | Mike Mitchell | Jr | 2007 | 5 |
| 5 | Joseph Salzano | | | 5 |
| | | Jr Cu | 2012 | |
| | Mark Gunst | Sr | 2012 | 5 |
| 6 | Jonathan Bitto | Sr | 2011 | 4 |
| 0 | Joseph Salzano | Sr | 2013 | 4 |
| 0 | | | | 4 |
| 0 | Tyler Costello | Jr | 2009 | 4 |
| 0 | Tyler Costello | | | 4 |
| 0 | • | Jr Sr Sr | 2009 2006 2002 | |

Strikeouts

| Stri | ikeouts | | | |
|--------|----------------------------------|----------|--------|-------|
| Rnk | Pitcher Name | Class | Year | K's |
| 1 | Tyler Costello | Jr | 2009 | 78 |
| 2 | Robbie Kidd | Sr | 2011 | 70 |
| 3 | Braedon Lawson | Sr | 2013 | 68 |
| 4 | Steve Grodek | Sr | 2003 | 66 |
| 5 | Will Naylor | Sr | 2005 | 62 |
| 6 | JT Richardson | Sr | 2005 | 61 |
| 7 | Brett Moore | Sr | 2006 | 53 |
| 8 | Jonathan Bitto | Sr | 2011 | 52 |
| | Jack Cunningham | Sr | 2016 | 52 |
| 10 | Kevin Kelly | Sr | 2016 | 50 |
| | Steve Jones | Jr | 2001 | 50 |
| Stri | keout/BB Ratio | | imum . | |
| | Pitcher Name | Class | Year | K/BB |
| 1 | JT Richardson | Sr | 2005 | 12.20 |
| | Kevin Kelly | Sr | 2005 | 10.00 |
| 3 | JD Polcari | Jr | 2005 | 7.50 |
| | Brett Moore | Jr | 2005 | 6.80 |
| | Will Naylor | Sr | 2005 | 5.64 |
| | Jack Weeks | So | 2005 | 5.60 |
| 7 | Brett Moore | Sr | 2010 | 5.30 |
| | Braedon Lawson | Sr | 2000 | 5.23 |
| | | | | 5.20 |
| 9 | Tyler Costello Jonathan Bitto | Jr Cu | 2009 | |
| | | Sr | 2011 | 5.20 |
| | Jack Cunningham | Sr | 2016 | 5.20 |
| | ings Pitched | | | |
| | Pitcher Name | Class | Year | IP |
| 1 | Steve Jones | Sr | 2002 | 65.7 |
| | Mark Gunst | Sr | 2012 | 61.3 |
| 3 | Joseph Salzano | Jr | 2012 | 59.7 |
| 4 | JD Polcari | Sr | 2006 | 59.3 |
| 5 | Steve Jones | Jr | 2001 | 59.0 |
| 6 | Tyler Costello | Jr | 2009 | 58.0 |
| 7 | Brett Moore | Sr | 2006 | 56.0 |
| 8 | Braedon Lawson | Jr | 2012 | 55.3 |
| 9 | Jack Cunningham | Sr | 2016 | 53.0 |
| 10 | Braedon Lawson | Sr | 2013 | 52.3 |
| | | | | |
| Shu | it Outs | | | |
| | Pitcher Name | Class | Year | Sho |
| 1 | Mike Mitchell | Jr | 2007 | 4 |
| 2 | Will Naylor | Sr | 2005 | 3 |
| 3 | Steve Grodek | So | 2001 | 2 |
| | Mike Mitchell | Sr | 2008 | 2 |
| | Joseph Salzano | Sr | 2013 | 2 |
| | Joseph Salzano | Jr | 2012 | 2 |
| | Drew Shaw | Jr | 2007 | 2 |
| 8 | 26 Pitchers tied with 1 | | | |
| | | | | |
| Cor | mplete Game % | (Min | nimum | 5 GS) |
| Rnk | Pitcher Name | Class | Year | CG% |
| 1 | Will Naylor | Sr | 2005 | 67% |
| | Brett Moore | Sr | 2006 | 67% |
| | Jonathan Bitto | Sr | 2011 | 67% |
| 4 | Mike Mitchell | Jr | 2007 | 63% |
| 5 | Joseph Salzano | Sr | 2007 | |
| 6 | Joseph Salzano | Jr | 2013 | 56% |
| 0 | Mark Gunst | Sr | 2012 | 56% |
| 8 | | So | | |
| 8 9 | JD Polcari | | 2008 | 43% |
| Э | | Sr | 2006 | 40% |
| | Tyler Costello | Jr | 2009 | 40% |
| | | | | |

PVI BASEBALL INDIVIDUAL CAREER PITCHING RECORDS

| ER/ | ERA (Earned Runs per 7 IP) (Minimum 50 IP) | | | | | |
|------|--|-----|-------------|-------|--|--|
| | Pitcher Name | Yrs | | ERA | | |
| 1 | Kevin Kelly | 3 | 2014-16 | 0.99 | | |
| 2 | Drew Shaw | 3 | 2006-08 | 1.37 | | |
| 3 | Will Naylor | 3 | 2003-05 | 1.41 | | |
| 4 | Mike Mitchell | 2 | 2007-08 | 1.50 | | |
| 5 | Tim Newell | 3 | 2014-16 | 1.58 | | |
| 6 | John Wiltshire | 2 | 2013-14 | 1.72 | | |
| 7 | Jack Cunningham | 4 | 2013-14 | 1.75 | | |
| 8 | JT Richardson | 2 | 2013 10 | 1.79 | | |
| 9 | Braedon Lawson | 1 | 2013-13 | 1.82 | | |
| 10 | | 2 | 2013-13 | 2.07 | | |
| 10 | | Z | 2014-15 | 2.07 | | |
| WH | IIP (BB + Hits per IP) | (٨ | 1inimum 5 | 0 IP) | | |
| Rnk | Pitcher Name | Yrs | From-To | WHIP | | |
| 1 | Will Naylor | 3 | 2003-05 | 0.89 | | |
| 2 | Tim Newell | 3 | 2014-16 | 0.90 | | |
| 3 | JT Richardson | 2 | 2004-05 | 0.96 | | |
| 4 | Kevin Kelly | 3 | 2014-16 | 0.97 | | |
| 5 | Yianni Tsiamis | 2 | 2014-15 | 1.01 | | |
| 6 | Braedon Lawson | 1 | 2013-13 | 1.01 | | |
| 7 | Joseph Salzano | 3 | 2013-13 | 1.15 | | |
| 8 | Tyler Costello | 4 | 2007-10 | 1.15 | | |
| 9 | Jack Cunningham | 4 | 2007-10 | 1.15 | | |
| 10 | Mike Mitchell | 2 | 2013-10 | 1.15 | | |
| 10 | WIKE WILLCHEN | Z | 2007-08 | 1.15 | | |
| Stri | keouts/Gm (K per 7 IP) | (٨ | Ainimum 5 | 0 IP) | | |
| | Pitcher Name | Yrs | | , | | |
| 1 | Jonathan Bitto | 3 | 2009-11 | 9.13 | | |
| 2 | Tyler Costello | 4 | 2007-10 | 9.08 | | |
| 3 | Kevin Kelly | 3 | 2014-16 | 8.97 | | |
| 4 | JT Richardson | 2 | 2004-05 | 8.72 | | |
| 5 | Robbie Kidd | 3 | 2009-11 | 8.44 | | |
| 6 | Will Naylor | 3 | 2003-05 | 8.10 | | |
| 7 | Steve Grodek | 3 | 2003-03 | 7.95 | | |
| 8 | Scott Eastment | 4 | 2001-03 | 7.56 | | |
| 9 | Drew Shaw | 3 | 2002-03 | 7.50 | | |
| 10 | | 1 | 2000-08 | 7.02 | | |
| 10 | Diaedon Lawson | T | 2013-13 | 7.02 | | |
| Wa | lks/Gm (BB per 7 IP) | (٨ | 1inimum 5 | O IP) | | |
| Rnk | Pitcher Name | Yrs | From-To | BB/Gm | | |
| 1 | Joseph Salzano | 3 | 2011-13 | 1.10 | | |
| 2 | JT Richardson | 2 | 2004-05 | 1.16 | | |
| 3 | John Wiltshire | 2 | 2013-14 | 1.32 | | |
| 4 | JD Polcari | 3 | 2004-06 | 1.46 | | |
| 5 | Tim Newell | 3 | 2014-16 | 1.58 | | |
| - | Brett Moore | 4 | 2003-06 | 1.62 | | |
| 7 | | 2 | 2014-15 | 1.66 | | |
| 8 | Scott Eastment | 4 | 2002-05 | 1.92 | | |
| 9 | | 4 | 2002-05 | 1.92 | | |
| 10 | 1 | 2 | 2007-10 | 1.92 | | |
| 10 | Steve Jones | 2 | 2001 02 | 1.57 | | |
| Wi | nning Percentage | (M | in 10 Decis | ions) | | |
| Rnk | Pitcher Name | Yrs | From-To | Win % | | |
| 1 | Mike Mitchell (13-1) | 2 | 2007-08 | .929 | | |
| 2 | Will Naylor (12-1) | 3 | 2003-05 | .923 | | |
| 3 | Jonathan Bitto (9-1) | 3 | 2009-11 | .900 | | |
| 4 | Drew Shaw (17-2) | 3 | 2006-08 | .895 | | |
| 5 | Joseph Salzano (14-3) | 3 | 2011-13 | .824 | | |
| 6 | Tim Newell (8-2) | 3 | 2014-16 | .800 | | |
| | Yianni Tsiamis (8-2) | 2 | 2014-15 | .800 | | |
| | Eric McGee (8-2) | 2 | 2009-10 | .800 | | |
| 9 | Tyler Costello (16-6) | 4 | 2007-10 | .727 | | |
| 10 | | 3 | 2004-06 | .714 | | |
| | (/ | - | | | | |

| Wins | | | |
|------------------|-----|---------|------|
| Rnk Pitcher Name | Yrs | From-To | Wins |
| 1 Drew Shaw | 3 | 2006-08 | 17 |
| 2 Tyler Costello | 4 | 2007-10 | 16 |
| 3 JD Polcari | 3 | 2004-06 | 15 |
| 4 Joseph Salzano | 3 | 2011-13 | 14 |
| 5 Mike Mitchell | 2 | 2007-08 | 13 |
| Braedon Lawson | 1 | 2013-13 | 13 |
| Jack Cunningham | 4 | 2013-16 | 13 |
| 8 Will Naylor | 3 | 2003-05 | 12 |
| Lansing Veeder | 4 | 2008-11 | 12 |
| Brett Moore | 4 | 2003-06 | 12 |

| Sav | es | | | |
|-----|-----------------|-----|---------|-----|
| Rnk | Pitcher Name | Yrs | From-To | SVs |
| 1 | Michael Coritz | 3 | 2014-16 | 9 |
| 2 | Greg Wiegand | 2 | 2007-08 | 7 |
| 3 | Peter Verdin | 3 | 2006-08 | 6 |
| | Reed Bromley | 3 | 2006-08 | 6 |
| 5 | Brett Moore | 4 | 2003-06 | 5 |
| 6 | Robbie Kidd | 3 | 2009-11 | 4 |
| | Mitch Aker | 3 | 2010-12 | 4 |
| | Pat Commins | 2 | 2001-02 | 4 |
| 9 | Kevin Kelly | 3 | 2014-16 | 3 |
| | Ben Garner | 2 | 2010-11 | 3 |
| | Robert Newell | 2 | 2011-12 | 3 |
| Gai | nes Pitched | | | |
| Rnk | Pitcher Name | Yrs | From-To | GP |
| 1 | Brett Moore | 4 | 2003-06 | 38 |
| 2 | Scott Eastment | 4 | 2002-05 | 34 |
| 3 | Jack Cunningham | 4 | 2013-16 | 33 |
| 4 | Kevin Kelly | 3 | 2014-16 | 31 |
| 5 | Tim Newell | 3 | 2014-16 | 30 |
| 6 | JD Polcari | 3 | 2004-06 | 29 |
| 7 | Tyler Costello | 4 | 2007-10 | 28 |
| | Drew Shaw | 3 | 2006-08 | 28 |
| | Steve Grodek | 3 | 2001-03 | 28 |
| 10 | Joseph Salzano | 3 | 2011-13 | 27 |
| | | | | |

| Games Started | | | | | | | |
|----------------|--|--------------------------------------|--|---|--|--|--|
| Rnk | Pitcher Name | Yrs | From-To | GS | | | |
| 1 | Jack Cunningham | 4 | 2013-16 | 26 | | | |
| 2 | Drew Shaw | 3 | 2006-08 | 23 | | | |
| 3 | Brett Moore | 4 | 2003-06 | 22 | | | |
| 4 | Tyler Costello | 4 | 2007-10 | 21 | | | |
| | Steve Jones | 2 | 2001-02 | 21 | | | |
| 6 | JD Polcari | 3 | 2004-06 | 19 | | | |
| | Steve Grodek | 3 | 2001-03 | 19 | | | |
| 8 | Braedon Lawson | 1 | 2013-13 | 18 | | | |
| 9 | Joseph Salzano | 3 | 2011-13 | 17 | | | |
| | Scott Eastment | 4 | 2002-05 | 17 | | | |
| | Lansing Veeder | 4 | 2008-11 | 17 | | | |
| Complete Games | | | | | | | |
| Cor | nplete Games | | | | | | |
| | nplete Games Pitcher Name | Yrs | From-To | CG | | | |
| | • | Yrs 3 | From-To 2011-13 | CG 9 | | | |
| Rnk | Pitcher Name | | | | | | |
| Rnk | Pitcher Name Joseph Salzano | 3 | 2011-13 | 9 | | | |
| Rnk 1 | Pitcher Name Joseph Salzano Tyler Costello | 3 4 | 2011-13 2007-10 | 9 9 | | | |
| Rnk 1 | Pitcher Name Joseph Salzano Tyler Costello Will Naylor | 3 4 3 | 2011-13 2007-10 2003-05 | 9 9 7 | | | |
| Rnk 1 | Pitcher Name Joseph Salzano Tyler Costello Will Naylor Mike Mitchell | 3 4 3 2 | 2011-13 2007-10 2003-05 2007-08 | 9 9 7 7 | | | |
| Rnk 1 | Pitcher Name Joseph Salzano Tyler Costello Will Naylor Mike Mitchell Scott Eastment | 3 4 3 2 4 | 2011-13 2007-10 2003-05 2007-08 2002-05 | 9 9 7 7 7 7 | | | |
| Rnk 1 | Pitcher Name Joseph Salzano Tyler Costello Will Naylor Mike Mitchell Scott Eastment Steve Grodek | 3 4 3 2 4 3 | 2011-13 2007-10 2003-05 2007-08 2002-05 2001-03 | 9 9 7 7 7 7 7 | | | |
| Rnk 1 | Pitcher Name Joseph Salzano Tyler Costello Will Naylor Mike Mitchell Scott Eastment Steve Grodek Steve Jones | 3 4 3 2 4 3 2 | 2011-13 2007-10 2003-05 2007-08 2002-05 2001-03 2001-02 | 9 9 7 7 7 7 7 7 | | | |
| Rnk 1 3 | Pitcher Name Joseph Salzano Tyler Costello Will Naylor Mike Mitchell Scott Eastment Steve Grodek Steve Jones Brett Moore | 3 4 3 2 4 3 2 4 | 2011-13 2007-10 2003-05 2007-08 2002-05 2001-03 2001-02 2003-06 | 9 9 7 7 7 7 7 7 7 | | | |

Strikeouts

| Rnk | Pitcher Name | Yrs | From-To | K's | |
|-----|-----------------|-----|---------|-----|--|
| 1 | Tyler Costello | 4 | 2007-10 | 170 | |
| 2 | Brett Moore | 4 | 2003-06 | 132 | |
| 3 | Drew Shaw | 3 | 2006-08 | 126 | |
| 4 | Steve Grodek | 3 | 2001-03 | 123 | |
| 5 | Scott Eastment | 4 | 2002-05 | 122 | |
| 6 | Jack Cunningham | 4 | 2013-16 | 111 | |
| 7 | JD Polcari | 3 | 2004-06 | 109 | |
| 8 | Braedon Lawson | 1 | 2013-13 | 108 | |
| 9 | Steve Jones | 2 | 2001-02 | 99 | |
| 10 | Robbie Kidd | 3 | 2009-11 | 94 | |
| | | | | | |

| Strikeout/BB Ratio | (Minimum 50 IP) | | | | |
|--------------------|-----------------|---------|------|--|--|
| Rnk Pitcher Name | Yrs | From-To | K/BB | | |
| 1 JT Richardson | 2 | 2004-05 | 7.55 | | |
| 2 Tyler Costello | 4 | 2007-10 | 4.72 | | |
| 3 Kevin Kelly | 3 | 2014-16 | 4.33 | | |
| 4 Jonathan Bitto | 3 | 2009-11 | 4.29 | | |
| 5 Brett Moore | 4 | 2003-06 | 4.26 | | |
| 6 JD Polcari | 3 | 2004-06 | 4.19 | | |
| 7 Will Naylor | 3 | 2003-05 | 4.10 | | |
| 8 Scott Eastment | 4 | 2002-05 | 3.94 | | |
| 9 Tim Newell | 3 | 2014-16 | 3.80 | | |
| 10 Joseph Salzano | 3 | 2011-13 | 3.67 | | |
| | | | | | |
| Innings Pitched | | | | | |
| D. J. DYL J. AL | | | 10 | | |

| | ings i iterieu | | | |
|-----|-----------------|-----|---------|-------|
| Rnk | Pitcher Name | Yrs | From-To | IP |
| 1 | Brett Moore | 4 | 2003-06 | 134.0 |
| 2 | Jack Cunningham | 4 | 2013-16 | 131.7 |
| 3 | Tyler Costello | 4 | 2007-10 | 131.0 |
| 4 | Steve Jones | 2 | 2001-02 | 124.7 |
| | JD Polcari | 3 | 2004-06 | 124.7 |
| 6 | Drew Shaw | 3 | 2006-08 | 117.7 |
| 7 | Joseph Salzano | 3 | 2011-13 | 114.3 |
| 8 | Scott Eastment | 4 | 2002-05 | 113.0 |
| 9 | Steve Grodek | 3 | 2001-03 | 108.3 |
| 10 | Braedon Lawson | 1 | 2013-13 | 107.7 |
| | | | | |

| Shut Outs | | | | | | |
|-----------|----------------|-----|---------|-----|--|--|
| | Pitcher Name | Yrs | From-To | Sho | | |
| 1 | Mike Mitchell | 2 | 2007-08 | 6 | | |
| 2 | Will Naylor | 3 | 2003-05 | 4 | | |
| | Joseph Salzano | 3 | 2011-13 | 4 | | |
| | Drew Shaw | 3 | 2006-08 | 4 | | |
| 5 | Scott Eastment | 4 | 2002-05 | 3 | | |
| 6 | Kevin Kelly | 3 | 2014-16 | 2 | | |
| | Braedon Lawson | 1 | 2013-13 | 2 | | |
| 8 | Steve Grodek | 3 | 2001-03 | 2 | | |
| 9 | 16 Tied with 1 | | | | | |

| Complete Game % | (Minimum 10 GS) | | | |
|------------------|-----------------|---------|-------|--|
| Rnk Pitcher Name | Yrs | From-To | CG% | |
| 1 Will Naylor | 3 | 2003-05 | 53.8% | |
| 2 Joseph Salzano | 3 | 2011-13 | 52.9% | |
| 3 Mike Mitchell | 2 | 2007-08 | 46.7% | |
| 4 Tyler Costello | 4 | 2007-10 | 42.9% | |
| 5 Scott Eastment | 4 | 2002-05 | 41.2% | |
| 6 Steve Grodek | 3 | 2001-03 | 36.8% | |
| 7 JT Richardson | 2 | 2004-05 | 36.4% | |
| 8 Steve Jones | 2 | 2001-02 | 33.3% | |
| 9 Brett Moore | 4 | 2003-06 | 31.8% | |
| 10 JD Polcari | 3 | 2004-06 | 31.6% | |
| | | | | |

2016 Varsity Pitching Stats

| | PVI PITCHING — 2016 | | | | | | | | | | | | | | | | | | | | | | | | | | | | | | | | | | |
|-------------------------------|---|----|----|----|----|-----|-------|-----|------|-----|-----|------|--------|-------|----|----|-------------------|------|-------|----------------------|-----|-------|------|------|------|-------------------------------|------|------|------|------|-----|-----|------|-------|-------|
| | Final Statistics for ALL 32 Games (Grouped by IP — Sorted by ERA) | | | | | | | | | | | | | | | | | | | | | | | | | | | | | | | | | | |
| PVI Spring 2016 Primary Stats | | | | | | | | | | S | eco | onda | ary Si | tats | | V | Win-Loss-Sv / ERA | | | Performance Averages | | | | | | Pitches/Gm & 1st Pitch Strike | | | | | | | | | |
| U # | Pitcher-2016 | GP | GS | GF | CG | Sho | IP | Rns | Hits | SO | BB | ER | HR | Pik H | ΗB | SB | CS SI | ۶% ۱ | Np Bk | N I | /-L | Win% | Sv/O | ERA | WHIP | FIP | OBA | K/Gm | K/BB | BB/G | P/G | #BF | FPS% | Strk% | Tot P |
| 9 | Jack Cunningham | 11 | 11 | 0 | 1 | 0 | 53.0 | 17 | 40 | 52 | 10 | 4 | 2 | 2 | 2 | 7 | 3 7 | 0% | 0 0 | 5 | -3 | .625 | Ι | 0.53 | 0.94 | 2.06 | .205 | 6.9 | 5.2 | 1.3 | 96 | 213 | 73% | 68% | 726 |
| 16 | Kevin Kelly | 8 | 6 | 0 | 1 | 1 | 35.7 | 6 | 21 | 50 | 5 | 3 | 0 | 0 | 4 | 4 | 2 6 | 7% | 1 (| 3 | -0 | 1.000 | _ | 0.59 | 0.73 | 0.83 | .167 | 9.8 | 10.0 | 1.0 | 100 | 137 | 66% | 67% | 507 |
| 14 | Tim Newell | 12 | 7 | 0 | 1 | 1 | 39.0 | 12 | 22 | 37 | 8 | 7 | 0 | 2 | 5 | 4 | 0 10 | 0% | 2 2 | 2 4 | -1 | .800 | _ | 1.26 | 0.77 | 2.03 | .163 | 6.6 | 4.6 | 1.4 | 94 | 153 | 66% | 69% | 526 |
| 21 | Jack Weeks | 14 | 3 | 4 | 0 | 0 | 25.7 | 12 | 27 | 28 | 5 | 7 | 3 | 1 | 2 | 2 | 0 10 | 0% | 1 (| 5 | -2 | .714 | 1/2 | 1.91 | 1.25 | 2.75 | .260 | 7.6 | 5.6 | 1.4 | 122 | 112 | 61% | 66% | 447 |
| 15 | Liam McDonnell | 12 | 5 | 3 | 0 | 0 | 32.0 | 16 | 27 | 23 | 5 | 12 | 0 | 1 | 1 | 9 | 0 10 | 0% | 1 1 | ı 3 | -1 | .750 | 2/2 | 2.63 | 1.00 | 2.14 | .220 | 5.0 | 4.6 | 1.1 | 97 | 131 | 72% | 70% | 442 |
| 12 | Michael Coritz | 11 | 0 | 10 | 0 | 0 | 14.3 | 0 | 5 | 19 | 10 | 0 | 0 | 1 | 0 | 1 | 3 2 | 5% | 1 (| 1 | -0 | 1.000 | 3/3 | 0.00 | 1.05 | 2.18 | .106 | 9.3 | 1.9 | 4.9 | 126 | 57 | 49% | 65% | 258 |
| 11 | Graeme Wright | 7 | 0 | 3 | 0 | 0 | 9.3 | 2 | 5 | 9 | 5 | 1 | 1 | 0 | 0 | 1 | 0 10 | 0% | 1 (| 0 1 | -0 | 1.000 | 1/1 | 0.75 | 1.07 | 3.62 | .152 | 6.8 | 1.8 | 3.8 | 111 | 39 | 51% | 61% | 148 |
| 6 | Devon Adams | 2 | 0 | 1 | 0 | 0 | 2.0 | 0 | 1 | 3 | 2 | 0 | 0 | 0 | 0 | 0 | 0 | _ | 0 0 |) - | _ | _ | _ | 0.00 | 1.50 | 2.61 | .143 | 10.5 | 1.5 | 7.0 | 165 | 9 | 56% | 55% | 47 |
| 13 | Tyler Casagrande | 1 | 0 | 1 | 0 | 0 | 0.3 | 0 | 0 | 0 | 0 | 0 | 0 | 0 | 0 | 0 | 0 | _ | 1 (| - 0 | _ | _ | _ | 0.00 | 0.00 | 3.20 | .000 | 0.0 | ~0.0 | 0.0 | 105 | 1 | 0% | 40% | 5 |
| 22 | Nik Tsiamis | 3 | 0 | 2 | 0 | 0 | 3.3 | 3 | 6 | 2 | 1 | 2 | 0 | 0 | 0 | 1 | 0 10 | 0% | 1 (| 1 | -0 | 1.000 | _ | 4.20 | 2.10 | 2.70 | .375 | 4.2 | 2.0 | 2.1 | 111 | 18 | 78% | 68% | 53 |
| 2 | Carter Spivey | 2 | 0 | 1 | 0 | 0 | 1.3 | 3 | 1 | 2 | 3 | 1 | 0 | 0 | 0 | 0 | 0 | _ | 2 (| - 0 | _ | _ | _ | 5.25 | 3.00 | 5.93 | .250 | 10.5 | 0.7 | 15.8 | 163 | 8 | 63% | 45% | 31 |
| 10 | Robbie Ferreira | 2 | 0 | 1 | 0 | 0 | 2.3 | 4 | 3 | 4 | 3 | 2 | 0 | 0 | 0 | 1 | 0 10 | 0% | 3 (|) - | _ | _ | _ | 6.00 | 2.57 | 2.90 | .273 | 12.0 | 1.3 | 9.0 | 228 | 14 | 43% | 63% | 76 |
| 7 | Michael Morgan | 5 | 0 | 3 | 0 | 0 | 4.0 | 4 | 4 | 5 | 2 | 4 | 0 | 0 | 2 | 1 | 1 5 | 0% | 0 (|) 1 | -1 | .500 | _ | 7.00 | 1.50 | 3.15 | .267 | 8.8 | 2.5 | 3.5 | 144 | 19 | 58% | 59% | 82 |
| | PVI Totals: | 32 | 32 | 29 | 3 | 11 | 222.3 | 79 | 162 | 234 | 59 | 43 | 6 | 7 ' | 16 | 31 | 97 | 8% | 14 3 | 3 24 | 1-8 | .750 | 7/8 | 1.35 | 0.99 | 2.09 | .198 | 7.4 | 4.0 | 1.9 | 105 | 911 | 66% | 67% | 3348 |
| | Note: Team Shutout total includes 9 combined shutouts by multiple pitchers in a game not credited to any single player. | | | | | | | | | | | | | | | | | | | | | | | | | | | | | | | | | | |

2016 Varsity Batting/Fielding Stats

| | | | | | | 1 | | λ (| - | | | | | | | | | | 2 | 24 | C | | | | | | | | | |
|---|----|------|-----|-----|-----|----|----|------|-----|---------|---------------------|------|-----|-----|-------|-----|--------------------|-----|-------|----|-------|-----|------|--------------|------|-----|-----|-----|------|---------|
| PVI BATTING/FIELDING — 2016 | | | | | | | | | | | | | | | | | | | | | | | | | | | | | | |
| Final Statistics for ALL 32 Games (Grouped by PA — Sorted by OPS) | | | | | | | | | | | | | | | | | | | | | | | | | | | | | | |
| PVI Spring 2016 Primary Stats | | | | | | | | | | | Performance Average | | | | | | es Secondary Stats | | | | | | | Base Running | | | | | Stat | ts |
| U# Player-2016 | G | PA | AB | R | Н | 2B | 3B | HR I | RBI | BAvg | OB% | Slg% | ХВН | тв | OPS | BB | HbP | K's | Sac S | FR | DE GD | S | B CS | Pik | SB% | тс | PO | А | E D | p Fld% |
| 9 Jack Cunningham | 32 | 120 | 104 | 20 | 43 | 10 | 2 | 0 | 25 | .413 | .454 | .548 | 12 | 57 | 1.002 | 9 | 2 | 5 | 1 | 4 | 3 (|) | 8 1 | 2 | 89% | 38 | 26 | 11 | 1 (| 0.974 |
| 6 Devon Adams | 29 | 98 | 74 | 4 | 22 | 5 | 1 | 1 | 22 | .297 | .429 | .432 | 7 | 32 | .861 | 18 | 2 | 13 | 0 | 4 | 4 3 | 2 | 0 1 | 0 | 0% | 194 | 168 | 21 | 5 (| 0.974 |
| 3 Clayton Baine | 32 | 122 | 95 | 25 | 23 | 5 | 1 | 3 | 15 | .242 | .397 | .411 | 9 | 39 | .807 | 14 | 11 | 28 | 1 | 1 | 1 | 1 | 91 | 1 | 90% | 83 | 17 | 54 | 12 : | 3 .855 |
| 16 Kevin Kelly | 31 | 101 | 85 | 9 | 25 | 4 | 0 | 1 | 13 | .294 | .390 | .376 | 5 | 32 | .766 | 13 | 1 | 13 | 1 | 1 | 5 (|) | 0 0 | 1 | — | 134 | 122 | 11 | 1 (| 6 .993 |
| 12 Michael Coritz | 32 | 103 | 91 | 15 | 29 | 4 | 0 | 0 | 17 | .319 | .392 | .363 | 4 | 33 | .755 | 11 | 0 | 6 | 1 | 0 | 4 | 1 | 91 | 0 | 90% | 136 | 44 | 86 | 6 | 7 .956 |
| 24 Jason Volpicelli | 23 | 74 | 62 | 14 | 19 | 5 | 0 | 0 | 6 | .306 | .362 | .387 | 5 | 24 | .749 | 3 | 3 | 7 | 5 | 1 | 2 | 2 | 32 | 0 | 60% | 62 | 26 | 36 | 0 | 7 1.000 |
| 7 Michael Morgan | 32 | 118 | 91 | 25 | 23 | 3 | 0 | 1 | 13 | .253 | .405 | .319 | 4 | 29 | .724 | 19 | 5 | 19 | 2 | 1 | 7 | 1 | 6 0 | 1 | 100% | 102 | 74 | 24 | 4 (| 0.961 |
| 34 Will Salva | 29 | 96 | 82 | 12 | 21 | 1 | 2 | 1 | 18 | .256 | .351 | .354 | 4 | 29 | .705 | 10 | 2 | 18 | 2 | 0 | 4 | 1 | 5 0 | 1 | 100% | 94 | 88 | 3 | 3 4 | 4 .968 |
| 13 Tyler Casagrande | 30 | 79 | 72 | 12 | 12 | 3 | 0 | 0 | 6 | .167 | .205 | .208 | 3 | 15 | .413 | 3 | 1 | 17 | 1 | 2 | 3 3 | 2 | 8 2 | 1 | 80% | 33 | 27 | 3 | 3 | 1.909 |
| 11 Graeme Wright | 13 | 30 | 22 | 5 | 6 | 3 | 0 | 0 | 7 | .273 | .393 | .409 | 3 | 9 | .802 | 4 | 1 | 6 | 1 | 1 | 2 |) | 1 0 | 0 | 100% | 23 | 22 | 1 | 0 (| 0 1.000 |
| 10 Robbie Ferreira | 10 | 25 | 22 | 5 | 6 | 2 | 0 | 0 | 4 | .273 | .360 | .364 | 2 | 8 | .724 | 3 | 0 | 7 | 0 | 0 | 2 |) | 0 0 | 0 | — | 3 | 2 | 1 | 0 (| 0 1.000 |
| 5 Logan Miller | 16 | 42 | 35 | 5 | 7 | 1 | 0 | 0 | 3 | .200 | .310 | .229 | 1 | 8 | .538 | 5 | 1 | 7 | 0 | 1 | 0 |) | 3 0 | 1 | 100% | 17 | 13 | 1 | 3 (| 0.824 |
| 20 Connor Baine | 30 | 13 | 12 | 12 | 4 | 1 | 0 | 0 | 4 | .333 | .385 | .417 | 1 | 5 | .801 | 1 | 0 | 5 | 0 | 0 | 1 (|) | 4 2 | 1 | 67% | 30 | 29 | 0 | 1 | 2 .967 |
| 19 A.J. Mejia | 4 | 4 | 3 | 0 | 1 | 0 | 0 | 0 | 1 | .333 | .500 | .333 | 0 | 1 | .833 | 0 | 1 | 2 | 0 | 0 | 0 |) | 0 0 | 0 | — | 2 | 1 | 0 | 1 (| 0.500 |
| 8 Willy McGuigan | 16 | 5 | 4 | 6 | 1 | 0 | 0 | 0 | 1 | .250 | .400 | .250 | 0 | 1 | .650 | 1 | 0 | 1 | 0 | 0 | 0 |) | 1 0 | 1 | 100% | 4 | 3 | 1 | 0 | 1 1.000 |
| 2 Carter Spivey | 13 | 8 | 6 | 2 | 1 | 0 | 0 | 0 | 0 | .167 | .375 | .167 | 0 | 1 | .542 | 2 | 0 | 2 | 0 | 0 | 1 (|) | 2 0 | 0 | 100% | 15 | 2 | 10 | 3 | 1.800 |
| 15 Liam McDonnell | 0 | 0 | 0 | 0 | 0 | 0 | 0 | 0 | 0 | — | — | — | 0 | 0 | — | 0 | 0 | 0 | 0 | 0 | 0 |) | 0 0 | 0 | — | 9 | 1 | 8 | 0 (| 0 1.000 |
| 14 Tim Newell | 0 | 0 | 0 | 0 | 0 | 0 | 0 | 0 | 0 | — | — | — | 0 | 0 | — | 0 | 0 | 0 | 0 | 0 | 0 |) | 0 0 | 0 | — | 8 | 1 | 4 | 3 (| 0.625 |
| 21 Jack Weeks | 0 | 0 | 0 | 0 | 0 | 0 | 0 | 0 | 0 | — | — | — | 0 | 0 | — | 0 | 0 | 0 | 0 | 0 | 0 |) | 0 0 | 0 | — | 10 | 1 | 8 | 1 (| 0.900 |
| 22 Nik Tsiamis | 0 | 0 | 0 | 0 | 0 | 0 | 0 | 0 | 0 | - | - | - | 0 | 0 | — | 0 | 0 | 0 | 0 | 0 | 0 |) | 0 0 | 0 | — | 0 | 0 | 0 | 0 (| 0 — |
| PVI Totals: | 32 | 1038 | 860 | 171 | 243 | 47 | 6 | 71 | 155 | .283 | .381 | .376 | 60 | 323 | .756 | 116 | 30 | 156 | 15 1 | 6 | 39 9 | 9 6 | 9 10 | 10 | 87% | 997 | 667 | 283 | 47 1 | 2 .953 |





ABR

R MLS

Serving You Faithfully in the Metro Area



14325 Willard Rd, #105 Chantilly, VA 20151



Fairfax, VA 22032 (703) 448-1040 · FAX (703) 563-9343 obrien@tobcpa.com www.tobcpa.com



Learning challenges? Behavioral issues? Dyslexia? Mindwell gets to the root of the problem and helps children and families move forward.

> 14110 Robert Paris Court Chantilly, VA 20151 703-378-7998 www.mindwell.us


MINDWELL PSYCHOLOGY OFFERS:

- PsychoEducational • Developmental **Testing & Diagnostics Assessments** (children ages 2-5) • Admissions/ EDUC Advanced • Therapy for **Academics** Children. Testing Teens, Adults, TESTING THERAPY **Families** ADVOCACY Neuropsy- CogMed chological Assess-**Training** ments Parental Coaching Emotional Testing • School Consultation
 - In-School Observation



and Advocacy









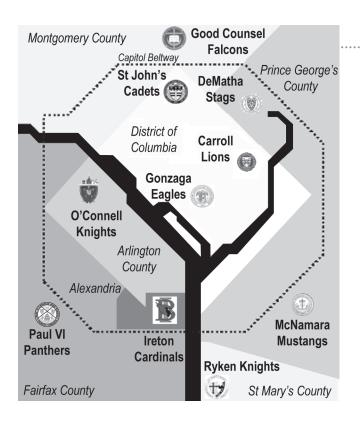
Virginia Independent State Baseball Association of the VISAA

Virginia Independent State Baseball Association (VISBA) is comprised of approximately 80 different private high schools spanning the Commonwealth of Virginia. Schools are assigned to one of three different Divisions, based upon school size. Schools fielding VISBA Division I teams include:

- Benedictine Bishop Sullivan Catholic Collegiate School Fork Union Military Nansemond- Suffolk Academy Saint John Paul the Great Catholic HS St. Anne's- Belfield School St. Gertrude's School Trinity Episcopal School
- Bishop Ireton Blue Ridge School Episcopal High School Hargrave Military Norfolk Academy Potomac School St. Catherine's School St. Stephen's & St. Agnes Woodberry Forest School

Bishop O'Connell Cape Henry Collegiate Flint Hill Liberty Christian School Paul VI Randolph Macon Academy St. Christopher's School The Madeira School

The diversity of VISBA participation precludes organized conference-style play during the regular season. A polling process based on team record and opponents isused to establish the top teams in each Division at several points during the regular season. At the close of the regular season, a single elimination tournament is conducted for the top eight teams to determine the State Champion for each Division.



Washington Catholic Athletic Conference

Paul VI is a member of the Washington Catholic Athletic Conference (WCAC), widely regarded as one of the most competitive high school conferences in the Metro Area. WCAC teams regularly rank among the best in their sports, both locally and nationally. WCAC baseball is especially competitive, with multiple conference teams typically ranked among the area's finest. The ten high schools fielding WCAC baseball teams include:

| Archbishop Carroll | Bishop Ireton | | | | | | |
|--------------------|----------------------|--|--|--|--|--|--|
| Bishop McNamara | Bishop O'Connell | | | | | | |
| DeMatha | Gonzaga | | | | | | |
| Good Counsel | Paul VI | | | | | | |
| St. John's | St. Mary's Ryken | | | | | | |




Panthers in the Pros

Paul VI baseball has a rich history of sending players to the next level. Paul VI alumni have played in the SEC, the ACC and many other top conferences in the nation. Several have experienced the thrill of playing in the NCAA Regionals. Three have been drafted by MLB clubs and three have become pros. PVI is proud to have sent so many players to the college level and beyond.













PVI Baseball alumni who have played (or been drafted by) professional baseball:

Mike Venafro '91 - Texas Rangers 29th Round (from James Madison University 1995); Played in the Major Leagues for the Rangers '99-01, A's '02, Rays '03, Dodgers '04 and Rockies '06.

Alex Gregory '05 - New York Mets 17th Round (from Radford University 2009); Played in the Minor Leagues (NY-Penn & South Atlantic) for NY Mets affiliates; Brooklyn Cyclones in 2009 and Savannah Sand Gnats in 2010.

Brett Moore '06 - Undrafted (from Mount St. Mary's University 2012); Played in the Independent Minor Leagues (Can Am Assoc & Pecos League) for NTSL; Federals & Carlsbad Bats in 2011 and Santa Fe Fuego in 2012


Peter Verdin '08 - Washington Nationals 39th Round (from University of Georgia 2011); Did not sign and returned to UGA. Did not play professionally.

Ben Garner '11 - Los Angeles Angels Free Agent (from James Madison University 2016)

Mitch Aker '12 - Arizona Diamondbacks Free Agent (from William & Mary and Utica Unicorns/USPBL 2016)

Robbie Kidd '11 - Birmingha-Bloomfield Beavers/United Shore Professional Baseball League (USPBL) Free Agent 2016

Matt Kianka '11 - Fargo Morehead Redhawks/American Association (from U. South Carolina Beaufort) Free Agent 2016







PVI Baseball alumni who are playing or played college baseball

NCAA Div. I

Kevin Kellev '16 - James Madison University Devon Adams'16 - Old Dominion University Clayton Baine '16 - Radford University Jack Cunningham '16 - Boston College Michael Coritz '16 - U.S. Naval Academy Trey Ramsey '15 - Princeton George Capen'13 - College of the Holy Cross Braedon Lawson '13 – St. Joseph's University Lucas Martinez'13 - University of New Mexico Thomas Van de Houten '13 - College of William & Mary Mitch Aker'12 - College of William & Mary Mark Gunst '12 - James Madison University Damon Frezza '11 - Bucknell University Ben Garner'11 - James Madison University Robbie Kidd '11 - University of Tennessee Lansing Veeder '11 - St. Joseph's University Tyler Costello '10 - Radford University Eric McGee'10 - Penn State Josh Ruffin '10 - Duke University Chad Morgan '09 - Virginia Tech Cody Reeves '09 - Towson University Brett Bowers '08 - East Carolina University, George Washington University Mike McMenamin '08 - Virginia Tech Matt Murakami '08- University of Maryland, George Washington University Peter Verdin '08 - University of Georgia Greg Wiegand '08 - University of Dayton Zach Costello '07 - University of Delaware, Radford University Rob Lamas '06 - Virginia Military Institute, Radford University Brett Moore '06 - Winthrop University, Mt. Saint Mary's University Alex Gregory '05 - Radford University Will Naylor '05 - Radford University Sean Fitzgerald '04 - Marshall University Jose Herrera '04 - University of Toronto (CANADA) Dan Bracht '02 - George Mason University Karl Weimer '01 - Lehigh University Todd Boesson '00 - University of North Carolina - Chapel Hill Tom McCarty '00 - College of Charleston Matt Carullo '99 - Georgetown University Chip Grawey '99 - University of North Carolina - Wilmington John McCarty '98 - College of Charleston Dan Woodley '98 - James Madison & Western Carolina

NCAA Div. II

Brian Robbett '11 - Greensboro College Dan Brosnan '05 - Wheeling Jesuit University Chuck Evans '05 - Morehouse College Trey McMenamin '05 - Wingate University Ryne Bromley '04 - Shepherd University Greg Jones '00 - Emory University Jimmy Torrell '98 - Emory University

NCAA Div. III

Tim Newell '16 - Immaculatta University Brady Moore '14 - Lynchburg College Andy Page '14 - Millsaps College Jon Wiltshire '14 - Millsaps College Joe Salzano '13 - Catholic University of America Tyler Alger '12 - Merchant Marine Academy Alex Bryant'11 - St. Mary Washington University Dan Savage '09 - Lynchburg College Charles Beacom '09 - Ferrum College Torey Mancari '09 - University of Mary Washington Koji Marks '09 - Methodist University Justin Puentes '09 - Lynchburg College JD Polcari '06 - Salisbury University JT Richardson '05 - Ferrum College Brian Short '05 - Frostburg State University Mike Geraghty '04 - Catholic University of America Steve Grodek '03 - Mary Washington College Aaron Ward '03 - Norwich University Pat Commins '02 - Denison University Steve Jones '02 - Ithaca College Tim Bottomley '00 - Catholic University of America Chris Bettini '98 - St. Mary's College

Multiple/Mixed

Matt Herzog '15 - Louisburg College (NJCAA)

Reed Bromley '08 - Tennessee Wesleyan College (NAIA), Catawaba Valley CC (NJCAA), Frederick CC (NJCAA)

Tim McCormick '08 - St. John's University (NCAA Div. I), Frederick CC (NJCAA)

Mike Mitchell '08 - St. John's University (NCAA Div. I), Frederick CC (NJCAA), University of Maryland Baltimore County (NCAA Div. I)

Drew Shaw '08 - Temple University (NCAA Div. I), Eastern University (NCAA Div. III)

Scott Eastment '05 - Georgetown University (NCAA Div. I), Frostburg State University (NCAA Div. III)

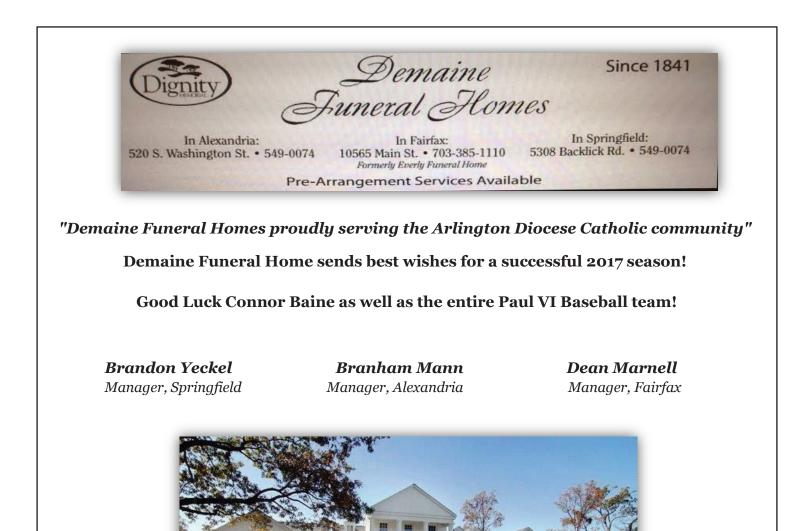
T.J. Guinan '04 - Catonsville C.C. of Balt. Co. (NJCAA Div. II), Lander University (NCAA Div. II)

Gabe Ralston '03 - Frederick C.C. (NJCAA Div. II), Lebanon Valley College (NCAA Div. III)











Panther Field

Baseball has been played at Panther Field since 1937, when the Fairfax High School Rebels first took the field at their newly built school. The construction of the campus was performed by the Works Progress Administration, providing badly needed jobs during the Great Depression. After World War II, the athletic complex was named "War Memorial Field" in honor of Fairfax graduates and other veterans lost during that conflict. The Fairfax staff developed a reputation during those years for thorough, careful maintenance of the baseball field, and it was used extensively for tournaments and other amateur play.

In the 1960s, when Fairfax High School moved to its current site, this facility was used as the North Campus of George Mason University. While the Patriots played here, fencing was improved and dugouts and batting cages installed. The dirt berm in left field that is a hallmark of the field— and the bane of many an outfielder over the years—was also installed to cover a low brick wall that had been a previous source of injuries.

The Diocese of Arlington purchased the facility in 1982, and the Paul VI Panthers first played here in the spring of 1983. Improvements from that period include the grandstand and lighting in left field, the pressbox, the flagpole, and the "Panther Pause" concession stand. The name "Panther Field" was added in 1999. Still recognized as one of the finest scholastic baseball venues in Northern Virginia and the WCAC, Panther Field continues its renewal process. A new scoreboard was installed in 2001; the playing surface underwent extensive rehabilitation in 2002, with installation of new dirt and sod in the infield and Bermuda grass in the outfield; and new netting was added above the backstop in 2003.

After completion of the new school gymnasium in the fall of 2003, the complex received a significant face lift entering the 2004 season. The dugouts were renovated and lengthened, and the press box was expanded to include clubhouse and locker facilities. 2005 saw improvements to the backstop netting and clubhouse interior, and a complete rebuild of the batting cages was completed in 2006. Significant portions of the year-to-year maintenance are performed on a volunteer basis by players, parents, and fans at two or three "Field Day" weekends in Late February and early March. The continuing generosity and hard work of the boosters, sponsors, and fans will permit Panthers Baseball to host opponents at one of the finest high school baseball facilities in the area for years to come. Truly a first-class field for a first-class program!

Paul VI is one of only two schools in the conference able to host a night game at all. Day games are great, but nothing beats the thrill and excitement of a game under the lights! While we are just a few years from moving to a beautiful new, state of the art campus and ballpark in Loudoun County, Paul VI Baseball currently boasts one of the finest baseball facilities in the area. Panther Field is an exciting and professional environment to practice and play. Home crowds regularly fill the bleachers around the complex!



THE PANTHER FIELD BASEBALL COMPLEX INCLUDES:

- Fully enclosed, lighted, Major League size field with seating for over 2,500 fans.
- Professional grounds maintenance by Game Day Inc.
- Patriot Bermuda grass playing surface reinstalled in 2015.
- State of the art, underground irrigation and drainage system.
- Major League quality batting practice "turtle" and array of professional screens.
- 1,600 square foot "press box & clubhouse" facility directly behind home plate with lockers, storage space and a coaches office.
- Upgraded sound system for announcing and music.
- Enlarged home dugout with new benches, bat rack, helmet rack and adequate equipment space.
- Two 90' x 20' artificial turf batting and pitching facilities.
- Multiple hitting stations set up to accommodate 20 hitters at one time.

Panther Field is the only on-campus home field in the WCAC with lights!

PANTHER FIELD DIMENSIONS

| Right Field Foul Line: 342' | Right Field Fence: 8' |
|-----------------------------|---|
| Right Center Field: 367' | Center Field Fence: 16' |
| Center Field: 430' | Left Field Fence: 4' (Plus Berm) |
| Left Center Field: 345' | Infield Surface: Bermuda & "Camden Yards Mix" |
| Left Field Foul Line: 305' | Outfield Surface: Bermuda Grass |



Varsity Head Coach

BILLY EMERSON 15th year at PVI (11th as Varsity Head Coach)

Billy Emerson returns as varsity head coach in 2017 after guiding the JV to perfect 20-0 record least season, following three years completely away from coaching. After a standout area high school and college baseball career that ended at George Mason University, Emerson was drafted into professional baseball in 1994 and played for the Class 'A' Newark Buffalos of the Frontier League. In 1995 he was offered several opportunities to continue playing professional baseball but opted to complete his college degree, work as a scout for the Houston Astros while beginning a career in education and coaching.

Emerson's first varsity head coaching job was at T.C. Williams High School where he led the Titans to their best season in school history in 1998, earning him honors as Northern Virginia's Coach of the Year. Emerson stepped away from his head coaching duties in 1999 to accept a promotion as Assistant Athletic Director at his alma mater: James Madison High School in Vienna, VA. During this time he kept a hand in baseball, assisting at Madison and in the Clark Griffith Collegiate Baseball League.

Emerson left Madison in the summer of 2002 to become Head Coach at Paul VI. His 10 seasons at PVI were extremely successful, yielding an average of 22 wins per season, 3 Washington Catholic Athletic Conference Championships, 4 VISAA State Championships, and multiple national rankings. He is the all-time leader in coaching wins at PVI with a record of 219-86 (.718), and has an overall varsity head coaching record of 240-125 (.658). He has been named "Coach of the Year" by the WCAC (twice), The Washington Post (All Met), The Washington Examiner, the Washington DC Homeplate Club, the VISAA (twice), and was one of 8 finalists for Baseball America National Coach of the Year in 2008. His players have garnered numerous All-Conference, All-State, and All-Met honors along the way, including Academic All-State selections, as well as the 2008 and 2009 State Player of the Year selections. Emerson has guided dozens of his student-athletes to college and professional baseball in the past 20 years, including more than 60 players at PVI alone.



Billy spent seven summers in the Clark Griffith Collegiate Baseball League as an Assistant Coach, Manager, and General Manager. From 2006-2009 he managed 315 games (high school and collegiate combined), winning 226. Emerson was the only coach in America to guide a nationally ranked high school team and a nationally ranked summer collegiate team in the same year, (2008 and 2009). He also coached the "South Team" in the Mid-Atlantic High School All-Star Game from 2005-2008 and has worked in scouting and operations for the Detroit Tigers and the Washington Nationals. In the summer of 2010 Emerson assumed his role as Athletic Director at PVI where he has led a nationally recognized athletic program that has produced 30 Conference or State Championships and over 150 college student-athletes during his tenure. Billy has been married to his wife Lisa for 22 years. The couple resides in Vienna with their children; Amanda (PVI Class of '17), Haley (PVI Class of '19 and William IV (10 years old). Emerson's father Bill is a legendary hall of fame bluegrass musician.



Emerson to Return to PVI Baseball by: DCSportsFan.com 5/9/2016

Jeff Nolan, who has spent the past four seasons as the head baseball coach at Paul VI Catholic and 14 years total on the Panthers' coaching staff, announced to his players this past weekend that he would be stepping down following the conclusion of the 2016 season. Former Paul VI head baseball



coach and current director of athletics, Billy Emerson will return to the post beginning this offseason.

After 10 years as pitching coach and then associate head coach under Emerson, Nolan was promoted to head coach for the 2013 season and has since led the Panthers to a 73-34 record, including a 20-5 mark this year entering the postseason. The Panthers were nationally ranked earlier this season and captured the Southeastern Baseball Classic crown in South Carolina over spring break. Nolan was named BCA District 2 Assistant Coach of the Year in 2010, as well as WCAC Coach of the Year in 2014.

"It's hard to imagine PVI Baseball without Jeff Nolan. The door is always open for him to do anything he wants in our program," Emerson said. "[He is] one of the best people on this planet and one heck of a baseball coach, the best I've ever coached with."

Emerson, will reassume head coaching duties upon Nolan's departure. Emerson guided the Panthers to a 219-86 record in 10 seasons from 2003-2012, leading Paul VI to three WCAC championships and four VISAA state titles over that span. He has been named coach of the year nine times by various leagues, associations, and media.







Thank you to Coach Nolan and Coach Davidovich for 14 Years of dedication to Paul VI Baseball! Once a Panther, Always a Panther!!






Varsity Assistant Coaches

PAUL CIATTI VARSITY ASSISTANT COACH 16 th Year at PVI

Paul Ciatti returns for his 16th season on the Paul VI Baseball Staff and his 8th under Head Coach Billy Emerson. A native Washingtonian, Paul was a standout in baseball and football at nearby St.



John's College High School where he was selected first team All-Met and Player of the Year as a senior in football. Paul played American Legion Baseball for Marshall "Jake" Jacobs, competing for the National Championship in 1958.

Following his high school career, Paul went on to become an All-Conference player in college at Georgetown and St. Bernard's College, while playing in the summer for legendary scout/coach Joe Branzell in the Clark C. Griffith Collegiate Baseball League. In 1960, he won the C.C.G.B.L. RBI title and led his team to the A.A.A.B.A National Title in Johnstown, PA. After his playing career ended, he began coaching at the high school level both as an assistant and as the head coach of American Legion Post 48.

Paul retired after 39 years with the Secret Service. He has been married to Nancy for 52 years. The couple resides in Fairfax Station and their three children are all graduates of PVI: Mike '88, Danny '89 and Cara '91. The Ciattis have seven grandchildren.

STEVE GROSZ VARSITY ASSISTANT 2nd year at PVI

Steve Grosz is starting his second year as an assistant coach with the Paul VI baseball program. Last season Coach Grosz helped guide the JV Panthers to a perfect, 20-0 season. Originally from Colorado, Steve graduated from Fairview High School in



Boulder, Colorado where he played outfield and pitched as a two year Varsity letterman. Steve is humbled to have been coached by Colorado high school hall of fame coach Rick Harig (over 1000 career wins) and to have been a part of a storied program that has won 10 state titles, including 9 Legion 'A' State Championships, 5 appearances in the Legion Western Regional Final Four, and two Legion World Series appearances. Steve's high school career was capped by a Legion State Championship, Western Regional Championship, and a trip to the 1987 Legion World Series.

After high school Steve went on to earn a Bachelor's Degree from the University of North Dakota, and a Master's Degree in Historic Preservation from the University of Vermont. Steve and his wife Elizabeth reside in Vienna, VA along with their two daughters Madison (15) and Mackenzie (11). Since 1995, Steve has been a Principal with Distributed Information Technologies, Inc., a federal IT consulting firm.



Varsity Assistant Coaches

WILL NAYLOR (PVI '05) VARSITY ASSISTANT COACH 3rd year at PVI

Will is in his first season back at Paul VI as the Varsity pitching coach for the 2017 season after working with both the JV and Varsity teams from 2010-2012. A 2005 Paul VI alum, Will was a three sport Varsity athlete, lettering in indoor track, basketball, and




baseball. He was a 3 time All-WCAC performer as well as First Team All-VISAA, First Team All-Examiner, and First Team All-Met in his senior season. A recent inductee into Paul VI's Athletic Hall of Fame, he holds multiple school records, including Wins in a season (9), ERA, (0.27) Triples (5) and Stolen Bases (26). After graduating Will went on to play four seasons at Radford University where the he played pitcher and outfield, leading the team in wins and ERA in 2007, finishing with a career batting average over .300. including a .337 clip his senior year.

Will was invited to workout for the Philadelphia Phillies in the summer of 2010, before pursuing a career in technology sales and part time personal training for athletes. Will resides in Northern Virginia and has three siblings, all Paul VI alums -- Chris '07, Kathryn '08, and James '10.

STEVE ROBINSON VARSITY ASSISTANT COACH 9th year at PVI

Steve Robinson has been coaching baseball in Northern Virginia for more than two decades. An original member of Coach Emerson's PVI staff, he is returning for his ninth season at PVI. Coach Robinson helped the varsity and was the assistant head coach for the JV team at PVI from 2003 to 2010, posting three JV regular season



championships and eight straight winning seasons, including a perfect 19-0 record in 2005.

Steve was also a member of Coach Emerson's staff at Annandale High School in the late 1990's. Additionally, he began coaching baseball in Vienna, taking Babe Ruth teams to 5 consecutive district championships.

Steve is a graduate of Marshall High School, where he was senior class president, and a graduate with honors from Kansas State and Virginia Tech with a Master's Degree in Architecture. He is an award winning Architect who resides in Vienna and has been married for almost 28 years to his college sweetheart, Colette.



Tony Salgado VARSITY ASSISTANT COACH 10th year at PVI

Tony Salgado grew up in Alexandria, played baseball at T.C. Williams High School and then attended George Mason University. Upon completing his playing career, he began teaching kids his love of the game thru coaching. He began his coaching career at Annandale High School and then T.C. Williams High School. In 2003 he joined the coaching staff at Paul VI and coached for 9 years. He is back on staff at PVI for the 2017 season, working mainly with catchers in the program. Coach Salgado has also coached a few local youth teams, as well as with three different collegiate teams in the now defunct Clark Griffith Summer Wood Bat League (Vienna Senators, Fairfax Nationals and Carney Pirates). He is also on staff at Rip City in the Dulles South area. In addition to coaching, Coach Salgado works for Loudoun County Public Schools as a Middle School Administrator. Coach Salgado brings his wide array of experiences as a coach and teacher back to the PVI program in hopes of winning another Championship.

Coach Salgado and his family live in South Riding, right near the future home of PVI. He and his wife, Suzie, have three kids: Emma (7), Shane (4), and Luke (2).



Congratulatíons Líam!

Best of luck at JMU! The journey continues... Good luck to the 2017 PVI Baseball Team!





Best wishes for another GREAT season in 2017 !





S

Michael

2017 Varsity Team





Paul VI Baseball – 2017 Season Calendar Schedule

| Vai | rsity JV | | | Scrimmage | CAPS=Home @ |)=away |
|--------------------------|--------------------------------------|---|---|---|---|---|
| 26 | 27 | 28 | MARCH 1 ASH WED | 2 KR-530 @kr-6 | 3 | 4 |
| 5 | 6 | 7 @ffx-5 FFX-5 | 8 <i>TRV-5</i> | 9 | 10 @wp-5 | 11 FTL-2 NVR-430 |
| 12 | 13 | 14 @ns-6 | 15 | 16 | 17 | 18 @col-12 @ben-3 |
| 19 | 20 WP-6 | 21 HER-6 | 22 | 23 RYK-6 @ryk-4 | 24 | 25 GP-5 @gp-3 |
| 26 | 27 @dem-430 DEM-6 | 28 @gon-5 GON-3 | 29 @IRE-6 IRE-3 | 30 | 31 jr prom | APRIL 1 STJ-7 @stj-1 |
| 2 | 3 | 4 @oc- 430 | 5 OC-6 | 6 GC-6 @gc-4 | 7 | 8 @mcn-1 MCN-12 |
| 9 | 10 CAR-6 | 11 | 12 @ryk-4 RYK-6 | 13 GON-4 HOLY THU | 14 GOOD FRI | 15 DEM-12 @dem-12 |
| 16 EASTER | 17 JV OFF | 18 @SBC vs. Laurel Highlands PA – 1:45pm JV OFF | 19 @SBC vs. Hartsville SC – 7:00pm JV OFF | 20 @SBC vs. Lamar SC – 1:45pm JV PRACTICE | 21 @SBC Championship Time TBD GON-5 | 22 IRE-7 Alumni Night 2007 Champs @ire-12 |
| 23 | 24 | 25 @stj-430 STJ-3 | 26 | 27 @oc-430 OC-6 | 28 | 29 @GC-11am GC-12 |
| 30 | MAY 1 MCN-6 SR NIGHT @mcn-5 | 2 | 3 @car-5 | 4 JV SEASON COMPLETE | 5 SR PROM | 6 WCAC Q-3 ATH BOOSTERS CASINO NIGHT |
| 7 | 8 WCAC S Time TBD | 9 WCAC S Time TBD | 10 WCAC S Time TBD | 11 | 12 WCAC F Time TBD | 13 WCAC F Time TBD |
| 14 WCAC F Time TBD | 15 | 16 VISAA Q Time TBD | 17 | 18 | 19 VISAA S Time TBD | 20 VISAA F Time TBD |

Conference Opponents:

RYK: Ryken, DEM: DeMatha, GON: Gonzaga, IRE: Ireton, STJ: St. John's, OC: O'Connell, GC: Good Counsel, MCN: McNamara

Non-Conference Opponents:

KR: Kettle Run, FFX: Fairfax, TRV: Travel Team, WP: West Potomac, FTL: Fort Lee NJ, NVR: Northern Valley Regional NJ, NS: North Stafford, HER: Herndon, COL: Collegiate, BEN: Benedictine, GP: Georgetown Prep, SBC: Southeastern Baseball Classic,

WCAC: Washington Catholic Athletic Conference Tournament VISAA: Virginia Independent Schools Athletic Association State Tournament



Good Luck to Ryan & Poncho and the 2017 PVI Baseball Teams!

- The Weeks family









Paul VI Panthers Baseball 2017 Varsity Roster

| Number | Name | Class | Position |
|-------------|------------------|-------|----------|
| 1 | Willy McGuigan | SR | OF |
| 2 | Carter Spivey | JR | P/INF |
| 3 | A.J. Mejia | SR | P/UTL |
| 5 | Cristian Sanchez | JR | P/INF |
| 6 | Connor Baine | JR | OF |
| 7 | Michael Morgan | SR | C/UTL |
| 9 | Cortland Lawson | SO | P/INF |
| 10 | Thomas Russell | JR | P/INF |
| 11 | Graeme Wright | SR | P/INF |
| 12 | Jack Orr | JR | OF/P |
| 13 | Tyler Casagrande | JR | OF/P |
| 14 | John Barrie | SO | C/UTL |
| 15 | Liam McDonnell | SR | P/OF |
| 16 | Nik Tsiamis | SR | P/OF |
| 17 | Steven Adamson | SR | P/C |
| 18 | Devon Zavacky | SO | OF/P |
| 19 | Sam Freeborne | JR | OF |
| 21 | Jack Weeks | JR | P/1B |
| 24 | Jason Volpicelli | SR | INF/P |
| 34 | Will Salva | SR | OF/1B |
| 51 | Jonathan Bonner | JR | C/UTL |
| | | | |
| | | | |
| Head Coach: | Billy Emerson | | |
| Assistants: | Paul Ciatti | | |
| | Steve Grosz | | |

Will Naylor Steve Robinson Tony Salgado

| Head of School: | Ginny Colwell |
|---------------------------|---------------|
| Athletic Director: | Billy Emerson |
| Head Athletic Trainer: | Ken Kuberski |



Willy McGuigan

Senior/OF

HEIGHT: 5'9" WEIGHT: 145.2 BATS: L THROWS: R

BORN: 8/20/98

HOMETOWN: Clifton

COLLEGE OF CHOICE: Radford

NICKNAME: MacG, McGoo

OTHER SPORTS/ACTIVITIES: Roller hockey, golf, fish, lifting, conditioning

LITTLE LEAGUE/YOUTH LEAGUE: SYA East

FAVORITE ...

FOOD: Grilled Charlie TV SHOW: It's Always Sunny in Philadelphia SPORTS TEAM: Nationals, Redskins, Cavs MOVIE: Into the Wild BASEBALL PLAYER: Barry Bonds QUOTE: "I'm an addict. I'm addicted to success. Thankfully there's no rehad for success." ~Lil Wayne



Carter Spivey

Junior/P/INF

| HEIGHT: 6'1" | WEIGHT: 175 | BATS: R | THROWS: R | |
|--------------|------------------|------------|-----------------|--|
| BORN: 10/13/ | 99 | | HOMETOWN: Aldie | |
| NICKNAME: C | urd | | | |
| COLLEGES OF | CHOICE: Marylaı | nd | | |
| OTHER SPORT | S/ACTIVITIES: pi | ck-up bask | tetball | |
| CAREER HIGH | LIGHT: Spywork | | | |
| SUMMER/FAL | L TEAM: Evoshiel | d Canes | | |
| LITTLE LEAGU | E/YOUTH LEAGU | E: Loudour | 1 South | |
| | | | | |

FAVORITE...

40

FOOD: steak TV SHOW: Shameless SPORTS TEAM: Yankees **MOVIE: Finding Nemo BASEBALL PLAYER: Derek Jeter** QUOTE: "Shaggy and baggy." ~ Jack Weeks





A.J. Mejia

Senior/P/UTL 3

HEIGHT: 5'10" WEIGHT: 182.4 BATS: R THROWS: R

BORN: 5/30/99

HOMETOWN: Burke

NICKNAME: Ah Jota, Cuba, Borderbaby, The Journalist

COLLEGE OF CHOICE: Bridgewater College

OTHER SPORTS/ACTIVITIES: Kicking footballs, Roller Hockey

CAREER HIGHLIGHT: Espionage

SUMMER/FALL TEAM: Metro Senators

LITTLE LEAGUE/YOUTH LEAGUE: Fairfax Little League

FAVORITE...

FOOD: Arroz con pollo TV SHOW: It's Always Sunny in Philadelphia SPORTS TEAM: Washington Nationals, Dallas Cowboys, Washington Capitals BASEBALL PLAYER: Roger Bernadina QUOTE: "I'm down with Communism." ~Karl Marx



Cristian Sanchez

Junior/P/INF

HEIGHT: 6'3" WEIGHT: 170 BATS: R THROWS: R

BORN: 1/12/00

NICKNAME: Rico/Flacko

COLLEGES OF CHOICE: Alabama

OTHER SPORTS/ACTIVITIES: Basketball

CAREER HIGHLIGHT: Pitching in the perfect game final four


SUMMER/FALL TEAM: Stars/ SACSN

LITTLE LEAGUE/YOUTH LEAGUE: SYA

FAVORITE...

FOOD: Buffalo Wings TV SHOW: Stranger Things SPORTS TEAM(s): Nationals MOVIE: Friday BASEBALL PLAYER: Pedro Martinez QUOTE: "If you want to succeed as bad as you want to breathe, then you'll be successful." ~ Eric Thomas

HOMETOWN: Centreville



Connor Baine

Junior/OF 6

HEIGHT: 6'2" WEIGHT: 200 BATS: R THROWS: R

BORN: 10/24/99 HOMETOWN: Lovettsville, VA

NICKNAME: Coco, Specimen, Con-man

COLLEGE OF CHOICE: George Mason

OTHER SPORTS/ACTIVITIES: Ultimate Frisbee, Box Jumping

CAREER HIGHLIGHT: Hitting a homerun

SUMMER/FALL TEAM: Evoshield Seminoles

LITTLE LEAGUE/YOUTH LEAGUE: Upper Loudoun

FAVORITE...

FOOD: Cheeseburger SPORTS TEAM: Washington Nationals TV SHOW: It's Always Sunny in Philadelphia MOVIE: Good Will Hunting BASEBALL PLAYER: Anthony Rizzo QUOTE: "If you're not last, you're probably close to it." ~Tyler Casagrande

HOMETOWN: Springfield



Michael Morgan

Senior/C/UTL

HEIGHT: 6'0" WEIGHT: 185 BATS: R THROWS: R

BORN: 12/2/98

NICKNAME: Mo

COLLEGES OF CHOICE: JMU

OTHER SPORTS/ACTIVITIES: Roller Hockey

SUMMER/FALL TEAM: Stars

LITTLE LEAGUE/YOUTH LEAGUE: West Springfield Little League

FAVORITE...

42

FOOD: Cava TV SHOW: Stranger Things SPORTS TEAM: Nationals, Capitals MOVIE: The Town BASEBALL PLAYER: Buster Posey





Cortland Lawson

Sophomore/P/INF

HOMETOWN: Sterling

HEIGHT: 6'2" WEIGHT: 180 BATS: R THROWS: R

BORN: 5/12/00

NICKNAMES: Claw

COLLEGES OF CHOICE: ECU, NC State, Clemson

OTHER SPORTS/ACTIVITIES: Basketball

CAREER HIGHLIGHT: JV Team of the Year

SUMMER/FALL TEAM: Evoshield Canes

Little League/Yout League: Lower Loudoun Little League

FAVORITE...

FOOD: Buffalo wings TV SHOW: Friday Night Lights SPORTS TEAM: Steelers, Red Sox, Celtics MOVIE: Alvin and the Chipmunks, The Sequel BASEBALL PLAYER: Dustin Pedroia QUOTE: "You're gonna need a bigger boat."

Thomas Russell



Junior/P/INF

HOMETOWN: Fairfax

HEIGHT: 6'2" WEIGHT: 185 BATS: R THROWS: R

BORN: 12/12/99

NICKNAME: Truss, Trussy

COLLEGES OF CHOICE: Navy, VMI, JMU, Notre Dame

OTHER SPORTS/ACTIVITIES: Hunting, fishing, playing with my dog

CAREER HIGHLIGHT: Going 20-0 on JV

SUMMER/FALL TEAM: Evoshield Seminoles

LITTLE LEAGUE/YOUTH LEAGUE: SYA East

FAVORITE...

FOOD: pasta and meatballs TV SHOW: Friends SPORTS TEAM: Washington Nationals MOVIE: Rudy BASEBALL PLAYER: Max Scherzwer QUOTE: "Strikeouts are sexy." ~Max Scherzer





Graeme Wright

Senior/P/INF

HEIGHT: 6'1" WEIGHT: 195 BATS: R THROWS: R

BORN: 8/4/98 HOMETOWN: Haymarket

NICKNAME: Big Tuna, Fish Sticks

COLLEGES OF CHOICE: Butler University

OTHER SPORTS/ACTIVITIES: Boxing, fishing

CAREER HIGHLIGHT: Playing catch with Carter Spivey

SUMMER/FALL TEAM: Stars

LITTLE LEAGUE/YOUTH LEAGUE: GDLL

FAVORITE...

FOOD: Steak TV SHOW: Friday Night Lights SPORTS TEAM: Yankees, Colts MOVIE: Dark Knight BASEBALL PLAYER: Matt Horvey QUOTE: "If you're not winning, you're losing." ~Vince Lombardi



Jack Orr

Junior/OF/P

HOMETOWN: Reston

HEIGHT: 5'11" WEIGHT: 150 BATS: R THROWS: R

BORN: 10/04/99

NICKNAMES: Barb, Alan, Knuckles

COLLEGE OF CHOICE: University of South Carolina, UVA, University of Georgia

OTHER SPORTS/ACTIVITIES: Table Tennis

CAREER HIGHLIGHT: JV Team of the Year

SUMMER/FALL TEAM: N/A private coaching

LITTLE LEAGUE/YOUTH LEAGUE: King George Little League

FAVORITE...

FOOD: Bacon Cheeseburger TV SHOW: The Office SPORTS TEAM: Boston Red Sox, Celtics, Patriots, Bruins MOVIE: Interstellar BASEBALL PLAYER: Dustin Pedroia QUOTE: "You miss 100% of the shots you don't take." ~ Wayne Gretzky ~ Michael Scott





Tyler Casagrande

Junior/OF/P

HEIGHT: 5'11" BATS: L THROWS: R WEIGHT: 185

BORN: 7/31/99

HOMETOWN: Leesburg

NICKNAME: Casa, Big House, Queso

COLLEGE OF CHOICE: Arizona

OTHER SPORTS/ACTIVITIES: Roller Hockey

CAREER HIGHLIGHT: Has yet to come...

SUMMER/FALL TEAM: Marucci Stars

LITTLE LEAGUE/YOUTH LEAGUES: Loudoun South Little League

FAVORITE...

FOOD: Steak TV SHOW: Friday Night Lights SPORTS TEAM: Capitals and Nationals MOVIE: Wolf of Wall Street **BASEBALL PLAYER: Kris Bryant** QUOTE: "Make America Great Again." ~ Donny Trump



John Barrie

Sophomore/C/UTL

HOMETOWN: Sterling

HEIGHT: 5'10" WEIGHT: 150 BATS: R THROWS: R

BORN: 7/29/01

COLLEGE OF CHOICE: UVA

CAREER HIGHLIGHT: 20-0 on JV

SUMMER/FALL TEAM: Nova Premier

LITTLE LEAGUE/YOUTH LEAGUE: Herndon Little League

FAVORITE...

FOOD: Cheeseburger TV SHOW: Family Guy SPORTS TEAM(s): New York Yankees MOVIE: Major League BASEBALL PLAYER: Mariano Rivera QUOTE: "90% of the game is mental; the other half is physical." ~Yogi Berra





Liam McDonnell

Senior/P/OF

HEIGHT: 6'0" WEIGHT: 180 BATS: R THROWS: L

BORN: 04/12/99 NICKNAME: McD HOMETOWN: Herndon

OTHER SPORTS/ACTIVITIES: Roller Hockey

COLLEGE OF CHOICE: JMU

CAREER HIGHLIGHT: Being named Honorable Mention

SUMMER/FALL TEAM: Matucci Stars

LITTLE LEAGUE/YOUTH LEAGUE: Reston

FAVORITE...

FOOD: Floppy Pizza TV SHOW: The Office SPORTS TEAM: Nats, Caps MOVIE: 13 Hours BASEBALL PLAYER: Max Scherzer QUOTE: "Never shoot a large caliber man with a small caliber bullet."



Nikolas Tsiamis

Senior/P/OF

HOMETOWN: Fairfax

HEIGHT: 5'8" WEIGHT: 180 BATS: R THROWS: R

BORN: 11/26/98

NICKNAME: Nik

COLLEGE OF CHOICE: Virginia Tech

OTHER SPORTS/ACTIVITIES: Basketball, Fishing

CAREER HIGHLIGHT: First Varsity strikeout

SUMMER/FALL TEAM: Stars

LITTLE LEAGUE/YOUTH LEAGUE: Lorton

FAVORITE...

46

FOOD: Sushi TV SHOW: Lost SPORTS TEAM(s): Nats MOVIE: Good Will Hunting BASEBALL PLAYER: Scherzer QUOTE: "If you ain't first, you're last."





Steven Adamson

Senior/P/C

HEIGHT: 5'9" WEIGHT: 162 BATS: L THROWS: R

BORN: 11/17/98

HOMETOWN: Vienna

Nicknames: Scuba Steve, Steve

COLLEGE OF CHOICE: Mercyhurst Northeast

OTHER SPORTS/ACTIVITIES: Bowling

CAREER HIGHLIGHT: Making Varsity

SUMMER/FALL TEAM: FCA Power

LITTLE LEAGUE/YOUTH LEAGUE: VLL

FAVORITE...

FOOD: Fried Chicken TV SHOW: Friends SPORTS TEAM: Yankees MOVIE: Family Man BASEBALL PLAYER: Darren O'Day QUOTE: "I found a delivery in my flaw." ~Dan Quisenberry



Devon Zavacky

Sophomore/OF/P

HOMETOWN: South Riding

HEIGHT: 6'0" WEIGHT: 180 BATS: R THROWS: R

BORN: 6/18/01

Nicknames: Dev, Baby Brows

COLLEGE OF CHOICE: William & Mary

OTHER SPORTS/ACTIVITIES: House Basketball

CAREER HIGHLIGHT: JV undefeated season

SUMMER/FALL TEAM: Stars Baseball

LITTLE LEAGUE/YOUTH LEAGUE: Loudoun South Little League

FAVORITE ...

FOOD: Chicken Tenders TV SHOW: Friends SPORTS TEAM: Nationals MOVIE: The Benchwarmers BASEBALL PLAYER: Prince Fielder QUOTE: "Clear eyes, full hearts, can't lose."

~Friday Night Lights





Sam Freeborne

Junior/OF

HEIGHT: 6'1" WEIGHT: 160 BATS: R THROWS: R

BORN: 5/25/00

NICKNAME: Freebs

OTHER SPORTS/ACTIVITIES: House Basketball

CAREER HIGHLIGHT: Going 20-0 on JV

SUMMER/FALL TEAM: Richmond Braves

LITTLE LEAGUE/YOUTH LEAGUE: West Springfield Little League

FAVORITE...

FOOD: Pulled Pork TV SHOW: Last Chance U SPORTS TEAM: Nationals MOVIE: Rush Hour BASEBALL PLAYER: Khalil Lee QUOTE: "Foot down, hands back, ain't much more to it than that." ~Tony Gwynn

HOMETOWN: Springfield



Jack Weeks

Junior/P/18

BATS: L THROWS: L HEIGHT: 6'0" WEIGHT: 185

BORN: 7/21/99

NICKNAME: Poncho

COLLEGE OF CHOICE: Georgetown

OTHER SPORTS/ACTIVITIES: Basketball

CAREER HIGHLIGHT: Making Sophomore NOVA Nine

SUMMER/FALL TEAM: Marucci Stars

LITTLE LEAGUE/YOUTH LEAGUE: Reston Little League

FAVORITE ...

FOOD(s): chips and gueso TV SHOW: How I Met Your Mother MOVIE: Karate Kid BASEBALL PLAYER: Ken Griffey Jr. SPORTS TEAM: Boston Red Sox, New England Patriots QUOTE: "Shaggy and baggy"

HOMETOWN: Reston





Jason Volpicelli

Senior/INF/P 24

HEIGHT: 5'9" WEIGHT: 158 BATS: R THROWS: R

BORN: 07/24/99 HOMETOWN: Great Falls

NICKNAME: Volpi, Volp

COLLEGES OF CHOICE: Washington & Lee

OTHER SPORTS/ACTIVITIES: Basketball, Ping Pong, Smash Bros

CAREER HIGHLIGHT: Playing on ESPN in the Little League World Series

SUMMER/FALL TEAM: MVP National

LITTLE LEAGUE/YOUTH LEAGUE: Great Falls Little League

FAVORITE...

FOOD: Hibachi Fried Rice TV SHOW: Rick and Morty SPORTS TEAM: Nationals, Redskins MOVIE: Anchorman BASEBALL PLAYER: Trea Turner QUOTE: "Difficult roads often lead to beautiful destinations."



Will Salva

Senior/OF/1B 34

HEIGHT: 6'3" WEIGHT: 200 BATS: R THROWS: R

BORN: 9/02/98

HOMETOWN: Leesburg

NICKNAME: Fredo

OTHER SPORTS/ACTIVITIES: Roller Hockey

SUMMER/FALL TEAM: Rawlings CST

LITTLE LEAGUE/YOUTH LEAGUE: Loudoun Longhorns

FAVORITE

FOOD: pizza TV SHOW: It's Always Sunny in Philadelphia SPORTS TEAM(s): Washington Capitals, Atlanta Braves MOVIE: The Dark Knight BASEBALL PLAYER: Dansby Swanson QUOTE: "Life is either a daring adventure or nothing." ~Helen Keller





Jonathan Bonner

Junior/C/UTL 51

HEIGHT: 6'2" WEIGHT: 200 BATS: R THROWS: R

BORN: 4/10/2000

HOMETOWN: Burke

NICKNAMES: JBonn

COLLEGE OF CHOICE: CNU

OTHER SPORTS/ACTIVITIES: Soda expert

CAREER HIGHLIGHT: Walkoff hit against rival team

SUMMER/FALL TEAM: FCA Power

LITTLE LEAGUE/YOUTH LEAGUE: Springfield Little League

FAVORITE ...

FOOD: McDonald's McDouble TV SHOW: Dexter SPORTS TEAM: Nationals, Redskins MOVIE: Interstellar BASEBALL PLAYER: Bryce Harper QUOTE: "When in doubt, dab it out." ~Jonathan Bonner





JASON Volpicelli

GOOD LUCK JASON!

Looking forward to another amazing and exciting chapter in your baseball story.

LOVE, DAD, MOM, ALLISON, Zach, Natalie & Rocky





Baseball's Words of Wisdom

Baseball is a game where a curve is an optical illusion, a screwball can be a pitch or a person, stealing is legal and you can spit anywhere you like except in the umpire's eye or on the ball. *Jim Murray*

My motto was always to keep swinging. Whether I was in a slump or feeling badly or having trouble off the field, the only thing to do was keep swinging.

Hank Aaron

Any baseball is beautiful. No other small package comes as close to the ideal design and utility. It is a perfect object for a man's hand. Pick it up and it instantly suggests its purpose; it is meant to be thrown a considerable distance — thrown hard and with precision. *Roger Angell*

You gotta be a man to play baseball for a living, but you gotta have a lot of little boy in you, too. *Roy Campanella*

What are we at the park for except to win? I'd trip my mother. I'd help her up, brusher her off, tell her I'm sorry. But mother don't make it to third.

Leo Durocher

People ask me what I do in winter when there's no baseball. I'll tell you what I do. I stare out the window and wait for spring.

Rogers Hornsby

I became a good pitcher when I stopped trying to make them miss the ball and started trying to make them hit it.

Sandy Koufax

The difference between the impossible and the possible lies in a mans determination

Tommy Lasorda

Just take the ball and throw it where you want to. Throw strikes. Home plate don't move. *Satchel Paige*

I see great things in baseball. It's our game – the American game. It will take our people out-of-doors, fill them with oxygen, give them a larger physical stoicism. Tend to relieve us from being a nervous, dyspeptic set. Repair these losses, and be a blessing to us.

Walt Whitman

You see, you spend a good piece of your life gripping a baseball, and in the end it turns out that it was the other way around all the time.

Jim Bouton

Junior Varsity Coaches



MIKE OWENS JUNIOR VARSITY HEAD COACH 1st year at PVI

Coach Mike Owens starts his first season coaching after taking 5 years off from the high school game, because of family medical conditions. Coach Owens has coached previously with Annandale High School (JV) and was a longtime assistant under Chris Warren at WT Woodson. While with the Woodson Cavali Teams he coached teams deep into Northern Region Tournaments. Coach Owens started his coaching career in 2000 while attending George Mason University. He was part of the 2004 and 2005 Virginia Barnstormer Programs that went on to compete in the NABF World Series in Jackson, Mississippi. Coach Owens has also been a Head Coach of the Vienna Mustangs and MVP Terps travel programs in the Summer/Fall.

Coach Owens is a 1999 graduate of Annandale High School where he played under Coach Billy Emerson and Coach Tony Salgado. While at Annandale, Coach Owens was a 3 year Varsity starter and was All-District player in '98 and '99. Coach Owens played his summer ball with Post 1976 where they went on to win two District Championships. Coach Owens is happy to be back working beside his former coaches -- Billy Emerson and Tony Salgado.

Coach Owens currently resides in Springfield, VA.



MATTHEW LaBARGE '10 JV ASSISTANT HEAD COACH 1st Year at PVI

Matthew LaBarge is entering his first season at his alma mater as the assistant coach for the JV team. Before returning, Coach LaBarge spend five years in Norfolk VA at Old Dominion University. While at Old Dominion University, Coach LaBarge assisted in starting the Old Dominion University Club Baseball program and went on to serve as vice president for a year and president for two years. While president, the ODU club baseball team made their first, and to date only, appearance to the NCBA Division II post-season.

While at PVI, Matt was a two year Varsity starter as a utility infielder/outfielder, winning the 2009 WCAC, South Eastern Baseball Classic and VISSA State Championships. During Matt's time at PVI on Varsity, the Panthers had a record of 41-19 (.683). Individually he earned 2010 Honorable Mention ALL-WCAC.

Matthew graduated from Old Dominion University in May 2015 with a Bachelor's Degree in Computer Engineering. He currently is an Information Assurance Engineer for the Department of State. His younger brother is also Paul VI alum, bother Mark ('15) who played baseball for two years. Coach LaBarge currently resides in Oakton, VA.





Thank you PVI Baseball for being a Kyle's Kamp Diamond Dreams Partner!

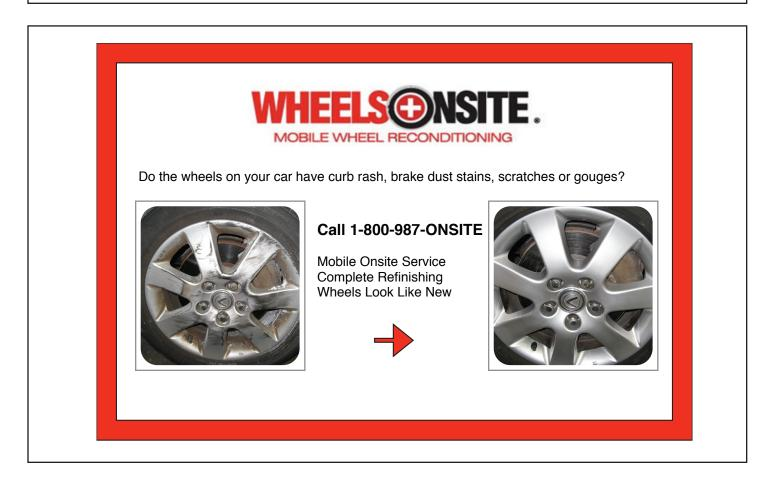
Kyle's Kamp was created in 2010 by Rob and Kieran Hahne after their lives changed forever—their young son, Kyle, was diagnosed with Leukemia on October 6th, 2010. What started as a website to update friends and family, from the hospital, has grown into so much more. Since

2012, Kyle's Kamp has raised more than \$1,500,000 for pediatric cancer research and care for Children's National Medical Center.

Kyle's Kamp uses sports as a vehicle to raise funds for pediatric cancer research. Participants in the KK baseball tournaments and Dream games are able to collect donations and share information about pediatric cancer. It's a simple approach of "kids helping kids". In addition, Kyle's Kamp partners with pediatric patients and survivors to serve as patient ambassadors. This partnership builds relationships and raises awareness.

www.kyleskamp.org

KIDS HELPING KIDS!





NAMRATA MAGUIRE Business Fundamentals for the Growing Enterprise



We are a talented team of accounting and finance professionals supporting small businesses in the City of Fairfax and beyond! Please visit us at <u>www.namratamaguire.com</u> or email <u>namrata@namratamaguire.com</u> to learn more.

We are proud supporters of PVI baseball and specifically PVI's newest JV player, Caelen Grange!

GO PANTHERS!



2017 Junior Varsity







Paul VI Panthers Baseball 2017 JV Roster

| Number | Name | Class | Position |
|--------|--------------------|-------|----------|
| 1 | Matthew Cecka | SO | C/INF |
| 2 | Lucas Dell'Anno | SO | P/INF |
| 3 | J.P. Ottariano | SO | OF/P |
| 4 | Walker Warren | SO | INF/OF |
| 5 | Doug Roach | SO | C/UTL |
| 6 | Nicholas Ortega | SO | P/OF/1B |
| 8 | Jimmy Clark | SO | OF/P |
| 9 | Richie Smiechowski | SO | P/UTL |
| 10 | Riley Cox | SO | INF/P/C |
| 11 | Brian Check | SO | OF |
| 12 | Jacob Tomlinson | FR | P/1B |
| 13 | Matthew Coritz | FR | P/INF |
| 14 | Caelen Grange | FR | OF/P |
| 15 | Bryan Cox | SO | P/OF/1B |
| 16 | Mark Provost | FR | P/UTL |
| 17 | Danny Sweeney | FR | UTL/P |
| 18 | Harry Chaklader | SO | INF/P |
| 19 | Patrick Ashby | FR | P/UTL |
| 21 | William Morgan | FR | INF/P |
| 22 | Jack Reno | FR | 1B/P |
| 24 | Ryan Weeks | SO | P/OF |
| 33 | Danny Finan | FR | C/UTL |
| 34 | Andrew Antignano | FR | C/UTL |
| 44 | Neal Devkaran | SO | 1B/OF |
| | | | |

| JV Head Coach: | Mike Owens |
|--------------------------|---------------|
| JV Assistant Head Coach: | Matt LaBarge |
| JV Assistant Coach: | Tony Salgado |
| Head of School: | Ginny Colwell |
| Athletic Director: | Billy Emerson |
| Head Athletic Trainer: | Ken Kuberski |





Complex Accounting Disputes Investigations **Regulatory** Compliance

11710 Plaza America Drive Reston, VA 20190 703-796-2850



www.ChessConsultingLLC.com



Specialized Areas Include:

- **Residential and Commercial Closings**
- **Modifications and Note Purchases**
- **Commercial and Business Loans**
- **Contract Prep/Deeds/Leases**
- **Organizational Documents**
- UCC Financing Statement Search, Bankruptcy Search, Federal Lien Search

Banner Title Company

Real Estate Title Insurance and Settlement Company 3141 Fairview Park Drive Suite 640 Falls Church, VA 22042 Seth T. Stark, Esquire: (703) 204-0020 ext 111 Kristy Antignano: (703) 204-0020 ext 118 www.bannertitle.com

- **Corporate Asset Purchases**
- **Construction and Developer Loans**
- Full Title Analysis (including easements, covenants and surveys)
- **Real Estate Title Searches**
- **Document Recordation**

Our staff has over 75 years of combined experience dealing with all phases of residential real estate closings involving sales and refinances, and all phases of commercial real estate closings including hotels, restaurants, casinos, gas stations, apartment buildings, new developments from land acquisition to outsales, warehouses and industrial properties, purchases out of bankruptcy or foreclosure, office park condominiums, single and multi unit retail spaces, and foreclosures. We can conduct closings for properties in any jurisdiction in Virginia or Maryland, as well as the District of Columbia. Recognized by The Washington Business Journal as a Top 25 Title Company in the Washington DC area for many years.

Affiliated Business: Seth T. Stark and Associates, LLC, corporate and real estate legal counsel.

Good Luck Paul VI Panthers Baseball!













Fitness in a Safe Environment – Your Backyard!



It's Time to Get Out and Play



Invest in Your Family's Health





YOUR INTERESTS COME FIRST

Carlos Ortega 703.449.1327

www.PMABenefits.com

A FULL SERVICE AGENCY

Commercial Personal Employee Benefits



PROGRESSIVE MANAGEMENT ASSOCIATES, LLC COMPLETE BENEFIT AND INSURANCE SOLUTIONS



strategiadesign

an expert design team in your backyard

Brand Development:

- -Brand Strategy & Messaging
- -Business Naming
- -Corporate ID

Design:

- -Logo Development
- -Package Design
- -Nutrition Label Consulting
- -Print Ads
- -Brochures / Invitations
- -Business Cards
- -Collateral Design

Digital Marketing: -Target Audience Analysis

- -Competitive Analysis
- -Social Media Management
- -Targeted Ad Campaigns
- -Marketing Strategy

How can we help you?

From entrepreneurs to manufacturers to retailers, we create, plan and execute designs that will connect with consumers and compete in today's crowded market.



info@strategiadesign.com

703-359-4330 | www.strc

www.strategiadesign.com







Matthew Poyner

Matt Poyner was a young man of great intelligence tempered with a great empathy for everyone he met. He was dedicated to his studies, his family, baseball, the 5th grade basketball team that he coached and his large circle of friends. As a baseball player Matt was a true competitor who gave 110% in all that he did and he worked tirelessly on his craft. While Matt was most often thought of as the great left handed pitcher and outfielder with blazing speed, he also loved country music, golf, basketball, football, cooking and enthusiastically supporting his siblings in their endeavors from the lacrosse field to the theatrical stage and all things in between. Matt has been described as a young man with a "magnetic" personality; people were drawn to his optimism and love for life. Everyone who knew Matt loved Matt.



#PoynerStrong



Matt's family has established **The Matthew Vernon Poyner Memorial Foundation** (MVP Memorial Foundation) to honor Matt's memory by continuing to serve the charitable pursuits that were his personal passions.

Our Mission: The Matthew Vernon Poyner Memorial Foundation (MVPLegacy.org) provides scholarships and financial assistance to help young people, both college-bound and military veterans, who best embody the ideals of compassion for others, dedication to excellence, and love of athletic competition that Matthew so valued.

Our Focus: Our mission is to preserve and promote Matt's legacy - his compassion for others, dedication to excellence, and love of competition through organized sports. The foundation will honor:

Matt's competitive spirit and dedication to excellence - scholarships will be awarded to one male and one female college-bound senior at both Langley High School and Paul VI Catholic High School - the two high schools he attended and communities that supported him through his formative years.



Matt's compassionate spirit - support will be awarded to charitable pursuits that convey his deep patriotism and desire to support Veterans and their families.

Matt's life - as the Foundation grows, grants will be awarded for medical research into causes and prevention of sudden cardiac arrest in healthy young people.

Our Charity: We are a 501(c)(3) charity organization dedicated to honoring and preserving the memory of our MVP - Matthew Vernon Poyner.


Matthew Vernon Poyner Memorial Foundation "MVP Memorial Foundation" www.MVPLegacy.org PO Box 30 Great Falls, VA 22066















ASHKAN GHAFFARI, DDS Ghaffari Orthodontics

SPECIALIZATION Orthodontics and Dentofacial Orthopedics

DESIGNATIONS, AFFILIATIONS AND AWARDS

American Association of Orthodontists; American Dental Association; Washingtonian Top Orthodontics (Every year since 2011); Chairman of the NVDS Dental Health Committee

100 Church Street, Northeast Vienna, VA 22180 703.281.0466 **viennabraces.com** Dr. Ashkan Ghaffari is a certified specialist in orthodontics and a professionally trained biomedical engineer. He has perfected the art and science of moving teeth and redirecting jaw growth all while taking pride in creating beautiful smiles for all his patients. His certification as a biomedical engineer has given him the unique perspective of design and problem solving to treat routine cases more efficiently, and the more challenging ones with confidence. Dr. Ghaffari attended Duke University for his undergraduate education where he double majored in Biomedical Engineering and Electrical Engineering, graduating summa cum laude. He studied dentistry and orthodontics at the Medical College of Virginia (MCV) and graduated top of his dental class. Dr. Ghaffari has helped create thousands of smiles and has been a strong believer in giving back to his community. Every year, Dr. Ghaffari helps organize the local Give Kids a Smile event, providing over \$60,000 of free dental treatment to children in need. His passion for charity is only matched by his perfection for creating glowing smiles. At Ghaffari Orthodontics, everyone is treated like they are family.





Visitor Score Card

| | Notes: | | | | Start Time: Attendance: | | | | | | | | | | | |
|--------|--------------|-----------|----------------------|-------------------|--------------------------------|-------------------|---------------------|-------------------|-----------------|---------------------|---------------------|---------------------|----|----|---|----------|
| | Visitor: | | | | Date: | | | End Time: | | | Wind: | | | | | |
| | Home: | | | | Scorer: Time of Game: Weather: | | | | | | | | | | | |
| # | Line Up Po | os | 1 | 2 | 3 | 4 | 5 | 6 | 7 | 8 | 9 | 10 | AB | R | н | RBI |
| | | | Ŧ₽ | | ΗΨ | | | | ++ | ΗΨ | ΗĤ | | | | | |
| | | | | \Box | $\Box \land$ | \Box | \Box | \Box | | $\Box \land$ | $\Box \land$ | \Box | | | | |
| | | + | | | | | | | | | | | | | | |
| | | - | | | | | | | | | | | | | | |
| | | | \sim | $\langle \rangle$ | | | | $\langle \rangle$ | | | | | | | | |
| | | | | | | | | | | | | | | | | |
| | | _ | \bigtriangleup | \bigcirc | | | | \bigcirc | | | | | | | | |
| | | + | | | | | | | | | | | | | | |
| | | ┥ | | | | | | | | | | | | | | |
| | | | \sim | \sim | | | | | | | | | | | | |
| | | _ | ŦŢ | Η, | HH, | Η, | <u>ل</u> | Ш, | <u>ل</u> | HH ُ | HH ُ | <u>ل</u> | | | | |
| | | - | $\langle \rangle$ | $\langle \rangle$ | $ \langle \rangle$ | $\langle \rangle$ | $ \langle \rangle$ | $\langle \rangle$ | | $ \langle \rangle$ | $ \langle \rangle$ | $ \langle \rangle$ | | | | |
| | | ╡ | Ŧ₽ | ΗŤ | ΗŬ | ΗŤ | μř | Ŧ | μř | Ĥ | ΗΨ | H ₽Ť | | | | |
| | | | | | | | | | | | | | | | | |
| | | _ | | | | | | | | | | | | | | |
| | | - | | | | | | | | | | | | | | |
| _ | | - | \sim | | | | | $\langle \rangle$ | | | | | | | | |
| | | | | | | | | ++- | | | ++ | ++ | | | | |
| | | _[| | $\Box \bigcirc$ | $\Box \bigcirc$ | $\Box \bigcirc$ | $\Box \bigcirc$ | $\Box \bigcirc$ | $\Box \bigcirc$ | $\Box \bigcirc$ | $\Box \bigcirc$ | $\Box \bigcirc$ | | | | |
| | | + | | | | | | | | | | | | | | |
| _ | | - | | | | | | | | | | | | | | |
| | | | \sim | \sim | \sim | \sim | | \sim | \sim | | \sim | \sim | | | | |
| | | | ŦĹ | ШЧ, | HP, | ΗĽ | ΗĽ. | ШЧ, | Ш, | ΗĻ | ШЧ, | ШЧ, | | | | |
| | | _ | $\langle \rangle$ | $\langle \rangle$ | | | | $\langle \rangle$ | | | | | | | | \vdash |
| | | | $\overrightarrow{1}$ | | | | | | | | | | | | | |
| | | | | | | | | | | | | | | | | |
| | | \square | | | | | | | | | | | | | | |
| | | _[| | | | HH, | | | | | | | | | | |
| - | | - | $\langle \rangle$ | $\langle \rangle$ | $ \rangle$ | | | | | $ \langle \rangle$ | $ \langle \rangle$ | $ \langle \rangle$ | | | | |
| | I | - | • | , î | Ļ | , ř | , , | , , | | Ļ | ļ | , · | | | | |
| s | Runs | | | | | I | [| [| | | [| 1 | | | | |
| 5 U | Hits | + | | | | | | | | | | | | | | |
| м | Errors | | | | | | | | | | | | | | | |
| s | Left on Base | | | | | | | | | | | | | | | |
| # | Pitchers | | W/L/S | IP | н | R | ER | BB | SO | HB | BK | WP | TE | 3F | | |
| | | + | | | | | | | | | | | | | | |
| | | | | | | | | | | | | | | | | |
| | | | | | | | | | | | | | | | | |
| | | | | | | | | | | | | | | | | |

| # | |
|---|---|
| | 1 |
| |] |
| |] |

| Umpires | | |
|---------|-----|--|
| HP: | 3B: | |
| 1B: | | |
| 2B: | | |

Copyright © 2000 Patrick A. McGovern All Rights Reserved

This page may be freely reprinted or photocopied

http://www.baseballscorecard.com



Home Score Card

| | Notes: | | | | | | | Start Time | rt Time: Attendance: | | | | Attendance: | | | | | | |
|--------|--------------|-----|---------------------|-------------------|--------------------------------|---------------------|---------------------|-------------------|----------------------|----------------------------|----------------------------|-----------------------|------------------|--------|----------------|-----|--|--|--|
| | Visitor: | | | | Date: | | | End Time: | | | Wind: | | | | | | | | |
| | Home: | | | | Scorer: Time of Game: Weather: | | | | | | | | | | | | | | |
| # | Line Up | Pos | 1 | 2 | 3 | 4 | 5 | 6 | 7 | 8 | 9 | 10 | AB | B | Н | RBI | | | |
| | | | | | μř | | | $\overline{++}$ | | ΗĻ | ΗĻ | | | | <u></u> | | | | |
| | | | | | | | | | | | | | | | | | | | |
| | | | | | | | | | | | | | | | \square | | | | |
| | | | | | | | | | | | | | \vdash | | | | | | |
| | | | $ \langle \rangle$ | $ \rangle\rangle$ | $ \rangle\rangle$ | $ \langle \rangle$ | $ \langle \rangle$ | $\langle \rangle$ | $ \langle \rangle$ | $ \langle \rangle$ | $ \rangle\rangle$ | $ \langle \rangle$ | | _ | | | | | |
| | | | <u>H</u> | ΗŤ | ΗĽ | ΗĽ | ΗĽ | Ŧ₽ | Щ. | ΗĽ | ΗĽ | ΗĽ | | | | | | | |
| | | | | | $\square \bigcirc \square$ | | | | | $\square \bigcirc \square$ | $\square \bigcirc \square$ | | | | \square | | | | |
| | | | μŤ | ΗΨ | ΗŤ | μŤ | μŤ | Ĥ | μř | μř | μř | μŤ | | | | | | | |
| | | | | | | | | | | | | | | | | | | | |
| | | | | | | | | | | | | | $\left \right $ | | \dashv | | | | |
| | | | | | | | | | | | | | \vdash | _ | - | | | | |
| | | | | $\langle \rangle$ | $\langle \rangle$ | $\langle \rangle$ | $\langle \rangle$ | $\langle \rangle$ | $\langle \rangle$ | $\langle \rangle$ | $\langle \rangle$ | $\langle \rangle$ | | | | | | | |
| | | | HH- | | | ±₽. | <u> </u> | ₩. | | | | <u> </u> | | | | | | | |
| | | | | | | | | \bigcirc | | | | | \square | _ | - | | | | |
| | | | | | | | | | | | | | | | | | | | |
| | | | $\langle \rangle$ | | | | | \bigcirc | | | | | \vdash | | $ \rightarrow$ | | | | |
| | | | | | | | | | | | | | $\left \right $ | | -+ | | | | |
| | | | | | | | | | | | | | | | | | | | |
| | | | | | | | | | | | | | \square | | | | | | |
| | | | | | HT, | ΗΨ, | | | | | | | | _ | | | | | |
| | | | | | | | | | | | | | | | \neg | | | | |
| | | | | | | | | ΗŢ | | <u>H</u> | | | | | | | | | |
| | | | $\langle \rangle$ | | | \Diamond | | \bigcirc | | | | $\left \right\rangle$ | \vdash | _ | \dashv | | | | |
| | | | ΗΨ | ΗΨ | ΗŤ | ΗŤ | <u>H</u> | ĦĻ | Ŧ₽Ť | ΗŤ | ΗŤ | ΗŤ | | | | | | | |
| | | | | $\square \land$ | $\square \land$ | $\square \land$ | | $\square \land$ | | $\square \land$ | $\square \land$ | $\square \land$ | | | | | | | |
| | | | | | | | | | | | | | \square | | \square | | | | |
| | | | | | | | | | | | | | $\left \right $ | | \dashv | | | | |
| | | | | | | | | | | | | | \vdash | | | | | | |
| | | | | • | • | • | • | | | • | • | • | | | | | | | |
| s U | Runs Hits | | | | | | | | | | | | | | | | | | |
| м | Errors | | | | | | | | | | | | | _ | | | | | |
| s | Left on Base | | | | | | | | | | | | | | | | | | |
| # | Pitchers | | W/L/S | IP | н | R | ER | BB | SO | HB | BK | WP | ТВ | F | | | | | |
| | | | | | | | | | | | | | | \neg | | | | | |
| | | | | | | | | | | | | | | | | | | | |
| | | | | | | | | | | | | | | _ | | | | | |
| # | Catchers | | PB | | Umpires | • | | | | | | | | | | | | | |

| # | Catchers | PB | |
|---|----------|----|--|
| | | | |
| | | | |
| | | | |

 HP:
 3B:

 1B:
 2B:

Copyright © 2000 Patrick A. McGovern All Rights Reserved

This page may be freely reprinted or photocopied

http://www.baseballscorecard.com



Peter K. Cocolis, Jr., DMD & Associates Creating healthy smiles in Northern Virginia since 1995.



Schedule your appointment today! New patients always welcome! (703) 912-3800 <u>www.smiles4va.com</u>

Go, Panthers!





5803 Rolling Road, Suite 211, Springfield, VA 22152



Paul VI Catholic High School

Advertisers Index

Please support the businesses that sponsor Panthers Baseball!

ADVERTISERS, ALPHABETICALLY

| Armor Fence | |
|---|--------|
| Ataccon, LLC | |
| Banaji Pediatric Dental Specialists | |
| Banner Title Company | |
| Burke & Hebert Bank | 11, 15 |
| Chess Consulting | |
| Costa Family and Cosmetic Dentistry | |
| The Deli | |
| Demaine Funeral Home | |
| Ernst & Young, LLC | 7 |
| FroZenYo Catering and Food Truck | |
| G&S Fastening Systems, Inc | |
| Ghaffari Orthodontics | |
| HireStrategy (An Addison Group Company) | 6 |
| Koons of Tysons, Chevrolet + Buick GMC | |
| Kravitz Orthodontics | |
| Kyle's Kamp | |
| Mindwell Psychology | |
| The Model Home Look | 10 |
| | |

| Namrata Maguire | 54 |
|--|--------------------|
| Northern Virginia Orthodontics | Inside Front Cover |
| O'Brien Consulting, CPA's | |
| Peter K. Cocolis, Jr, DMD & Associates | |
| PJ Skidoos | |
| PMA Insurance Services | 61 |
| Prosperity Realty, LLC/Laurie Logan | |
| Pure Performance, Inc | |
| Rudolph & Paino, DDS | 59 |
| Sport Court of Washington D.C. | 60 |
| Strategia Design | |
| Subway | Back Cover |
| Tisseront Orthodontics | |
| University Mall Theatres | |
| Vienna Inn | 9 |
| Washington Financial Group | 2 |
| Wheels On Site USA, Inc | |
| Your Juicery | 59 |
| | |

Thank you for your generous support!

















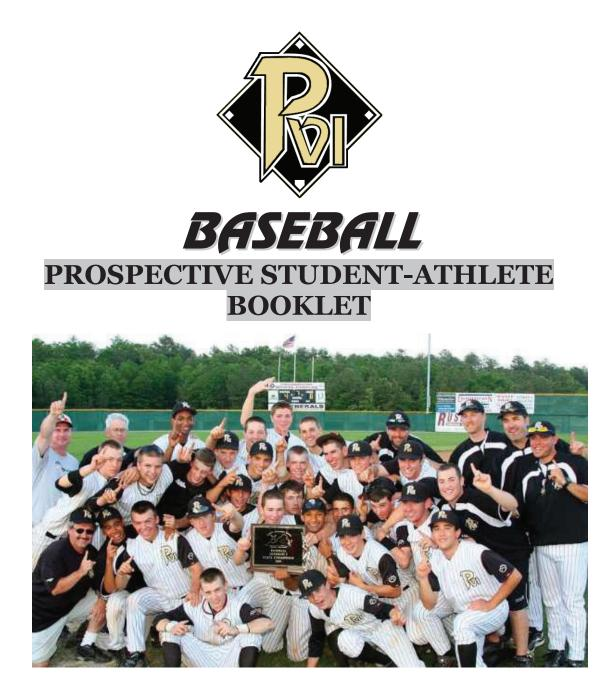












Excellence Never Graduates

WCAC CHAMPIONS 1993, 2007, 2009, 2012 VISAA STATE CHAMPIONS 1994, 2004, 2008, 2009, 2012 14 CHAMPIONSHIP TITLES SINCE 2004 17 CHAMPIONSHIP GAMES: 2004 – 2016 NATIONALLY RANKED: '05, '07, '08, '09, '10, `16 75+ ALUMNI TO COLLEGE & PRO BASEBALL SINCE 2003

www.pvibaseball.com

Table of Contents

Section 1--Paul VI Baseball Program Philosophy

Section 2--Quality School, Quality Education

Section 3--Great Facilities

Section 4-

-More Games equals More Experience... On a Higher Level

Section 5--"The Way", a Winning Approach

Section 6-

-A Staff with Experience, Integrity & Connections

-WHAT THEY'RE SAYING ABOUT PVI BASEBALL ...

Section 7-

-Contacts and Admissions Information

-Prospective Player Survey



Section 1 Paul VI Baseball Philosophy

The focus of the baseball program is not just winning and producing baseball players. The staff at PVI believes that the game of baseball can be used to develop successful and productive members of society. Life skills such as time management, teamwork and commitment are just a few of the lessons that are stressed to all players. PVI baseball players are held to a higher set of standards and are expected to be first-class citizens, students, and gentlemen. Along with those ideals, the PVI staff feels that the purpose of high school itself is to prepare kids for college, so the purpose of our high school baseball program is to also prepare kids for college baseball. A key philosophy in the PVI Baseball Program is that academic performance strengthens athletic performance. If a player "gets it done" in the classroom, baseball will take care of itself.

The basic goals of our coaching staff for our players are as follows:

- To have fun, while appreciating the gift and glory of every day.
- To produce high achieving, college bound students.
- To produce gentlemen who are respectful, successful and productive members of society.
- To help each student-athlete reach his maximum potential and play baseball at the next level.

Priorities for those who participate in our program are as follows (in order):

- 1) Faith and Family
- 2) School and Baseball
- 3) Everything Else







Section 2 Quality School, Quality Education



Paul VI Catholic High School is unique and our staff recognizes the uniqueness of each student. To this end, we offer the opportunity of a Catholic Education to a broad spectrum of students. Our school has a positive and encouraging atmosphere, allowing our students to benefit and achieve. Located in the heart of Fairfax County, PVI is the only Catholic High School in Fairfax County. Since it's opening in 1983, PVI has made a commitment to a superb overall high school experience for young men just like you.

Paul VI is the place to be! Christian values are intertwined with academic excellence, enthusiastic spirit, championship athletics, award winning fine arts, enriching clubs and many other great activities.

Quality is better than quantity and the schedule at PVI is more conducive to overall success. PVI offers study halls during the school day, along with more student holidays and more half days than most other schools, thus making it easier to manage your time.

PVI is committed to excellence. We guide nearly 99% of our students to the best colleges in the nation. PVI graduates take **P**ride, **V**alues and **I**ntegrity to the next level. We are always striving to make our students and our school even greater. **By having you become a "Panther" we can do both!**



- Enrollment: 1000
- Christian Environment
- Academic Excellence
- Winning Athletic Tradition
- Excellent Facilities
- Friendly, Family Atmosphere
- Central Location
- Enthusiasm and School Spirit
- A Sense of Community
- A Place You Can Call Home



Great Facilities

While we are just a few years from moving to a beautiful new, state of the art campus and ballpark in Loudoun County, Paul VI Baseball currently boasts one of the finest baseball facilities in the area. Panther Field is an exciting and professional environment to practice and play. Home crowds regularly fill the bleachers around the complex!

The Panther Field Baseball Complex includes:

- A fully enclosed Major League size field with seating for over 2500 fans.
- Professional grounds maintenance by *Game Day Inc.*, providing the top natural Bermuda grass and Camden Yards dirt playing surface in the area.
- A state of the art, underground irrigation and drainage system.
- Batting practice "turtle" and array of professional screens.
- A 1600 square foot "press box & clubhouse" facility directly behind home plate with lockers, storage space and a coaches office.
- An upgraded sound system for announcing and music.
- An enlarged home dugout with large benches, bat rack, helmet rack and adequate equipment space.
- Two 90' x 20' artificial turf batting and pitching facilities.
- Multiple hitting stations set up to accommodate 20 hitters at one time.

Panther Field is the only on-campus home field in the WCAC with lights!

Panther Field is the only on-campus home field in the WCAC with lights! Paul VI is one of only three schools in the conference able to host a night game at all. Day games are great, but not all fans can make a day game and nothing beats the thrill and excitement of a game under the lights!




Panther Field: One of the Area's Best Natural Surfaces





A day game view of the Panthers in action at Nellis Stadium at Panther Field from the RF foul line. The playing surface is pro-quality and hundreds of fans regularly fill the bleachers behind home plate and in parts of the outfield, giving Paul VI Baseball one of the highest attendance rates in the area for high school baseball.



Students fill the left field bleachers in the area known as "The Left Field Lounge."



More Games equals More Experience... On a Higher Level

The PVI Baseball Program plays as many games as any program in the area. Including scrimmages and post-season play, the Varsity team can play over 35 games every year. After the regular season, the Varsity plays in the WCAC Tournament. Plus, if the Varsity finishes in the top eight of the Virginia Independent Schools Athletic Association (VISAA) Poll, they advance to the VA State Tournament for a chance to play at Richmond's historic Shepherd Stadium. The Panthers have won 4 State Championships and 3 WCAC Titles in the past 13 seasons along with being nationally ranked in 2005, 2007, 2008, 2009, 2010 and 2016. PVI's astounding record of 296-123 (.706) is evidence that PVI has played and won more games than any other area program from 2003 to 2016.

The JV team schedules at least 20 regular season contests per year (along with 3 to 4 scrimmages). That equates to at least seven more games than area public school J.V. teams will play. The JV has played and won as many games as any other area JV team since 2003, finishing every season with a winning record – including undefeated seasons in 2005 and 2016.

The quality of opponents at PVI is very high. As a member of the Washington Catholic Athletic Conference (WCAC), the Panthers always face a challenging conference schedule. PVI Baseball also schedules some of the best non-conference opponents from the Washington Metropolitan Area. The varsity team travels to California, Florida and/or South Carolina, and this year Southern California, during spring break for additional non-conference games. Our fundraising program covers the expense of our trip.

Within the WCAC from 2003 to 2015:

- Seven of the WCAC's 10 teams have been ranked in the Washington Post Top 10.
- All three WCAC Virginia teams have been ranked in the VISAA Top 5
- □ Four WCAC teams have been Nationally Ranked by USA Today, ESPN and/or Baseball America, PVI, St. Johns, DeMatha and Good Counsel

The high level of competition not only makes you a better baseball player, it also draws the attention of college coaches and Major League scouts.

Other facts demonstrating our strength of schedule include:

- Multiple games (annually) against Nationally Ranked opponents.
- □ Multiple games (annually) against Washington Post Top 10 opponents.
- Every WCAC Varsity team has won at least 12 games and/or finished .500 since 2003.
- Over 65% of our opponents from 2003-2016 had a winning record.



The Washington Catholic Athletic Conference

The WCAC is comprised of the 10 largest Catholic High Schools in the Washington Metropolitan Area.

VIRGINIA

-Bishop Ireton HS Cardinals -Bishop O'Connell HS Knights -Paul VI Catholic HS Panthers MARYLAND

-DeMatha Catholic HS Stags -Good Counsel HS Falcons -Bishop McNamara HS Mustangs -St. Mary's Ryken HS Knights WASHINGTON, DC

-Archbishop Carroll HS Lions* -Gonzaga College HS Eagles -St. John's College HS Cadets

* JV only



The Virginia Independent Schools Athletic Association

The VISAA consists of over 80 private high school baseball teams within the State of Virginia. The schools are grouped by size into three divisions. Paul VI plays at the most competitive, largest level... Division I Teams are ranked weekly throughout the season, with the final top eight earning an at large bid to the State Tournament.





Playing baseball at Paul VI Catholic High School gives you the "total package." It's something we like to call "The PVI Way."

At PVI we make a year-round effort for our program and our players. Although the coaching staff encourages participation in other sports at PVI, there are opportunities for baseball players to improve all year through team baseball camps and baseball specific weight training & conditioning. In other words, we have all the camps you need. The staff also monitors the academic progress of baseball players throughout the school year. Our high school program is more like a college program. The idea is to prepare you for the next level. Those who plan to participate in other sports, are not disadvantaged or looked down upon by missing off-season baseball activities. We encourage multi-sport athletes.

Our off-season conditioning program runs from late November through the start of baseball season and focuses on flexibility, cardiovascular strength & endurance, muscular strength & endurance, speed, plyo-metric power and nutrition. The coaching staff is well educated in the latest techniques to improve athletic performance. From late November through late February the PVI Baseball Staff coordinates camps for the players at local indoor baseball facilities. Players have a chance to improve skills with the coaching staff and prepare themselves for the upcoming season. In the summer, the staff co-coordinates at least 1-2 weeks of baseball camps in order for players to once again improve skills in the presence of PVI coaches and college coaches. The staff also produces a master schedule of PVI players' summer teams and makes regular visits to summer games.

The staff monitors academic progress year round through communication with the Dean of Academics and regular checks by the head coach on the school's intranet grading system. Players are typically referred to tutors and teachers who provide assistance if necessary. A major emphasis is placed on the idea of academic performance strengthening athletic performance. Players often attend after-school study hall with the coaching staff throughout the course of the season. This not only gives the players extra-time for schoolwork, it also further emphasizes our philosophies. The Principal, the Dean of Students and the Dean of Academics also visit the players once a year during practice to make sure each student-athlete fully understands the expectations of the institution.

Coaches meet with players before the season to set roles and goals. Following the each season, players have a post season meeting with coaches to set new goals. The idea is to continue successes and improve upon weaknesses. Coaches also meet with players and parents to discuss college options. The coaching staff provides information on college recruiting, NCAA rules & standards and a realistic expectation for all interested players. The coaching staff is in constant contact with colleges throughout the country to ensure that every player who wants to go to the next level can get there.

"The PVI Way" takes high school baseball to a new level. The PVI coaching staff brings a collegiate approach and a professional approach to the program. The high standards, academic monitoring, personal interest in each player, study halls, off-season conditioning and organized practices mirror the protocol for college baseball. Players are told "If you want to be a pro, act like one now". On that accord, our coaching staff makes every effort to run a program on a professional level. Although well experienced, the coaching staff is always looking for professional development opportunities. By attending clinics and collaborating with other high school coaches, college coaches and professionals, the PVI Staff focuses on properly teaching fundamentals with the latest techniques and the finer nuances of the game.

Section 6 A Staff with Experience, Integrity & Connections

Now in his 15th year at PVI, **Head Coach Billy Emerson** and his staff have established Paul VI Baseball as one of the most successful and respected programs in America.

Paul VI has maintained an amazing group of assistants for years. Assistants at the JV and Varsity levels bring years of high level playing and coaching experience to the program. The program features two alumni/former players, Will Naylor '05 and Matt LaBarge '10 who have returned to coach at Paul VI after college baseball careers. **Consistency breeds success!**

The baseball staff is loaded with professionals who take their positions very seriously and realize the impact that their actions and decisions make on young lives. The staff also believes in the principles of a Catholic Education and focuses on using baseball as a tool to teach important life lessons. The coaches strongly believe in a wholesome, family atmosphere. Players at PVI aren't simply looked at as baseball players; they are members of a family and each member is just as important as the next. Success off the field is clearly evident as well. Grade point averages rise as rapidly as winning percentages and the Panthers have built a reputation as a dedicated, respectful and hard working group of young men.

The PVI Baseball Coaching Staff includes:

- 4 former college baseball players, one former pro, and one former major league scout.
- 2 Paul VI Alums.
- 8 college degrees, 3 master's degrees.
- 2 certified strength and conditioning instructors.
- 4 coaches certified in first aid, CPR, and life saving techniques.
- 4 coaches who are married with children.
- Nearly 200 of years combined coaching and teaching experience

Paul VI baseball has a rich history of sending players to the next level. Since 2003, that tradition has simply grown stronger. Along with numerous "walk-on" invitees, **the PVI staff has helped 75+ PVI players land a college roster spot** in less than 15 years. First and foremost, PVI baseball players will go on to college. Secondly, if the player is willing to find the "best fit," he will go on to play college baseball.

See pages **26-27** in this media guide for a list of players who have gone on to play college baseball and beyond.



WHAT THEY'RE SAYING ABOUT PVI BASEBALL...

"Paul VI is the best baseball program I've ever been associated with. From the experience of our coaches, to the level of competition, to our off-season workouts; this is a high school program that rivals a top college program. I am very grateful for my experiences at PVI."

- Alex Gregory Infielder, Class of 2005 All-Met in 2005, All-State in 2004 & 2005, All-WCAC in 2004 & 2005, Co-MVP 2005 Four Year Starter at Radford University. Drafted by the New York Mets, 17th Round, 2009.

"Paul VI is a program that will continually produce good players, good students and good people. Billy Emerson and his staff are well experienced in every aspect of running a high quality operation. I've seen the highs and lows of high school programs throughout the country and anyone who has the chance to play at PVI should feel blessed."

-Bill Buck Regional Scout, Detroit Tigers, Retired 2002 Mid-Atlantic Scout of the Year, Mid-Atlantic Hall of Fame

"It's a pleasure watching PVI play baseball. It's refreshing to go to a high school game where people do things the right way. PVI kids play hard, hustle and compete... all the qualities needed to be successful in life. Hats off to the coaching staff for being good mentors to young people and ambassadors of the game."

-Karl Kuhn Pitching Coach, University of Virginia 2015 National Champions

"Billy was an easy player to coach because of his desire to win and passion for the game. I'm not surprised to see him running a successful program."

-Dayton Moore GM & Vice President Kansas City Royals 2015 World Series Champions



Contacts & Admissions Information

Paul VI Catholic High School 10675 Fairfax Boulevard Fairfax, VA 22030 703-352-0925

School Website: www.paulvi.net

Athletics Website: www.pvisports.net

Baseball Website: www.pvibaseball.com

| Head Baseball Coach- | Billy Emerson |
|----------------------|----------------------------|
| | phone: 703-352-0925 x |
| | email: bemerson@paulvi.net |
| | |

| Director of Admissions- | Eileen Hanley |
|-------------------------|------------------------------------|
| | office phone: 703-352-0925 ext.331 |
| | email: <u>ehanley@paulvi.net</u> |

Tuition Assistance

No school within the WCAC is legally

permitted to award athletic scholarships.

Needs based tuition assistance and other scholarships are available at PVI.

PAUL VI CATHOLIC H.S.TUITION RATES (2016-2017)


| TUITION RATES | | | | | | |
|---|---------------|-------------|-------------------|----------------|--|--|
| | Catholic Rate | Monthly | Non-Catholic Rate | <u>Monthly</u> | | |
| 1 st Student | \$13,925 | \$ 1,392.00 | \$ 18,615.00 | \$ 1,861.50 | | |
| 2 nd Student | \$ 11,140.00 | \$ 1,114.00 | \$ 18,615.00 | \$ 1,861.50 | | |
| 3 rd Student | \$ 8,365.00 | \$ 835.00 | \$ 18,615.00 | \$ 1,861.50 | | |
| Tuition may be paid in full or in installments (typically monthly) through FACTS Tuition Management (FACTS Tuition Management will bill an annual fee directly to the family for this service) | | | | | | |

Recruitment and the Transfer Rule


Active recruiting of pre-high school students is permitted by the WCAC. The coaching staff cannot approach a student who has already enrolled in high school unless the student or his parents have contacted the school or coaches first.

TRANSFER RULE After August 15th prior to the student-athlete's sophomore year, any student who was previously enrolled in another high school DC, MD or VA will not be eligible to participate at the Varsity level for one calendar year. The student will be permitted to play JV if he is a junior or younger. The transfer rule does have an appeal/waiver process for extenuating circumstances.





2008 VISAA STATE CHAMPIONS – FINAL NATIONAL RANKING #12



2009 WCAC & VISAA STATE CHAMPIONS – RANKED #1 in Washington DC





| Current School | | Location | | | | |
|--|---|----------|---------------------|---------------|-------------|--|
| Parent(s) full names_ | | | | | | |
| Parent(s) home phone | home phone Parent(s) email | | | | | |
| Parent work phone(s) | //_//_//_//_//_//_//_//_//_//_//_//_//_//_//_//_//_///_///_///_///_//// | (Mom) | Emergency Phone | e(Who) | (Where) (#) | |
| Home address(Str | and addungs) | | (City) | (Stata) | (Zip code) | |
| Your phone(<i>if difj</i> | | | | | | |
| Grade | age | d.o.b | Cı | urrent g.p.a. | | |
| Height Secondary positions Briefly describe your | | b | ats (check one): [] | L [] R [] S | | |
| I intend to tryout for (I will not miss any wi | | | | | | |
| If FALSE, why? | * | | | | | |
| I will not miss any po If FALSE, why? | | | , | | | |
| FOR NEW PLAYER | | | | | | |
| How many years have | | | | | | |
| For what team and wh | | | | | | |
| Prior coach as referen | ce: | | | phone | | |

Other information:





Present this Ad Now and Take An Additional

Some other restrictions may apply. Excludes Bodyshop. Not valid with any other offers. Limit one per customer per vehicle.







Go Panthers!

Have a great season!

E