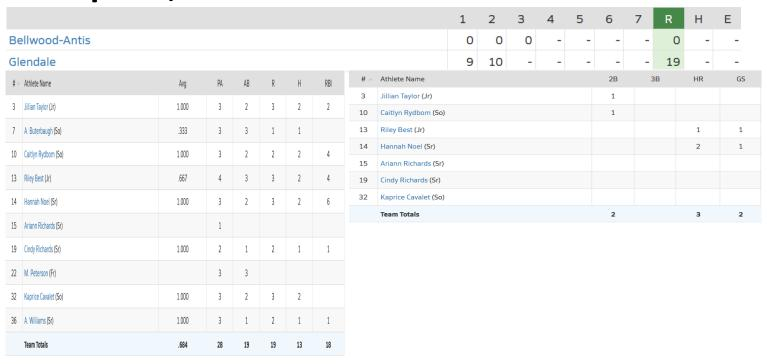
2022 Season

March 25, 2022: Glendale 13 at West Branch 5

									1	2	3	4	5	6	7	R	Н	Е
Glendale									5	0	1	2	1	4	0	13	-	-
West Branch									1	0	1	0	1	2	0	5	-	-
# - Athlete Name	Avg	PA	AB	R	Н	RBI		# Athlete Name							2B		3B	HR
3 Jillian Taylor (Jr)	.500	3	2	1	1			3 Jillian Taylor (Jr)										
7 A. Buterbaugh (So)	.500	5	4	2	2	2		7 A. Buterbaugh (So	o)						1			
10 Caitlyn Rydbom (So)		4	3			1		10 Caitlyn Rydbom (S	50)									
13 Riley Best (Jr)	.500	5	4	3	2	1		13 Riley Best (Jr)							1			1
14 Hannah Noel (Sr)	.400	5	5	1	2	1		14 Hannah Noel (Sr)16 Kelly Kasaback (Jr)	A						1		1	
16 Kelly Kasaback (Jr)	.250	5	4	2	1	1		22 M. Peterson (Fr))						2			
19 Cindy Richards (Sr)		1	1					32 Kaprice Cavalet (S	io)						1			
22 M. Peterson (Fr)	.800	5	5	2	4	1	3	36 A. Williams (Sr)							1			
32 Kaprice Cavalet (So)	.250	5	4	2	1	1		Team Totals							7		1	1
36 A. Williams (Sr)	.500	4	4	0	2	5	# ^	Athlete Name				ı	Р	Н	R	ER	BB	k
Team Totals	.417	42	36	13	15	13	13	Riley Best (Jr)					3	5	2	2	4	3
							14						4	2	3	1	2	
							14	Hannah Noel (Sr)					4	3	3	1	3	5
								Team Totals					7	8	5	3	7	8

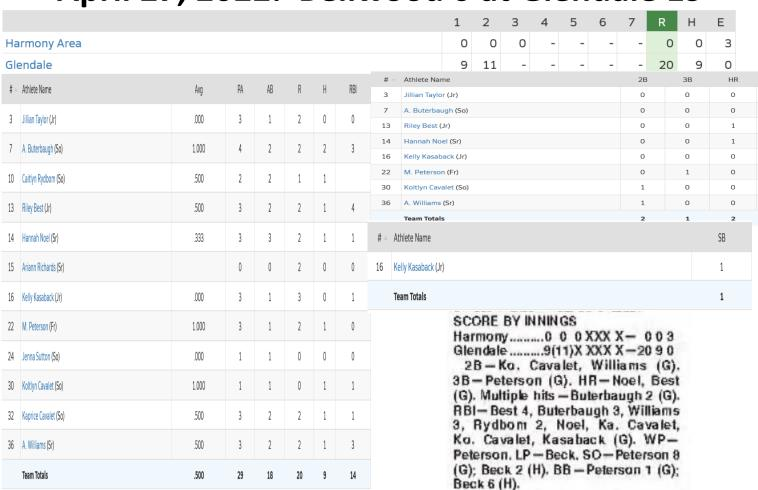
April 5, 2022: Bellwood 0 at Glendale 19



April 11, 2022: Glendale 20 at Harmony 1

									1	2	3	4	5	6	7	R	Н	Ε
Glendale									14	4	2	-	-	-	-	20	-	-
Harmony Area									1	0	0	-	-	-	-	1	-	-
# Athlete Name	Avg	PA	AB	R	Н	RBI	# -		e Name									2E
3 Jillian Taylor (Jr)	1.000	3	1	1	1	3	7		Taylor (, erbaugl									0
7 A. Buterbaugh (So)	1.000	4	3	3	3	1	10		Rydbo									0
-	1.000						13	Riley E	Best (Jr)									0
10 Caitlyn Rydbom (So)		2	0	0	0	0	14		h Noel									0
13 Riley Best (Jr)	.000	3	1	2	0	0	15		Richard									0
14 Hannah Noel (Sr)	.500	3	2	2	1	1	16		asabac erson (I									0
15 Ariann Richards (Sr)		1	0	3	0	0	25		McNitt									0
16 Kelly Kasaback (Jr)	1.000	3	1	2	1	2	32	Kapric	e Caval	et (So)								0
19 Cindy Richards (Sr)		1	0	0	0	1	36	A. Will	iams (Sı	-)								0
22 M. Peterson (Fr)	1.000	3	2	3	2	1		Team '	Intals									2
24 Jenna Sutton (So)		1	0	1	0	0	# ^ A	thlete Name									SB	
25 Alexis McNitt (So)		1	0	0	0	0	15 A	riann Richards (S	ir)								1	
30 Koltlyn Cavalet (So)		1	0	0	0	0												
32 Kaprice Cavalet (So)	1.000	4	1	2	1	1	T	eam Totals									1	
36 A. Williams (Sr)	1.000	2	1	1	1	2	# - At	hlete Name					P	Н	R	ER	BB	
Team Totals	.833	32	12	20	10	12	13 Ri	ley Best (Jr)					3	0	1	0	3	
							Te	am Totals					3	0	1	0	3	

April 27, 2022: Bellwood 0 at Glendale 19



April 28, 2022: Curwensville 0 at Glendale 9

									1	2	3	4	5	6	7	R	Н	Е
Cur	wensville								0	0	0	0	0	0	0	0	0	4
Gle	ndale								1	0	3	2	1	2	-	9	8	2
# =	Athlete Name	Avg	PA	AB	R	Н	RBI	# ^	Athlete Nar	me					28		3B	HR
3	Jillian Taylor (Jr)	.000	4	4	0	0	0		Riley Best (1		0	1
7	A. Buterbaugh (So)	.000	4	4	0	0	0		Hannah No M. Peterso						0		0	0
10	Caitlyn Rydbom (So)	.500	3	2	0	1	1	32	Kaprice Cav	/alet (So)					1		0	0
13	Riley Best (Jr)	.750	4	4	3	3	1		A. Williams						0		0	0
14	Hannah Noel (Sr)	.333	4	3	1	1	0		Team Total	S					3		0	2 SB
15	Ariann Richards (Sr)		0	0	1	0	0		lian Taylor (Jr)									1
16	Kelly Kasaback (Jr)	.000	4	4	0	0	0	13 Ri	ley Best (Jr)									1
22	M. Peterson (Fr)	.333	4	3	2	1	1	14 Ha	annah Noel (Sr)									1
32	Kaprice Cavalet (So)	.500	4	4	2	2	2	Te # △ Athlete	am Totals				IP	Н	R	ER	BB	3 K
36	A. Williams (Sr)	.000	3	2	0	0	0	14 Hanna					7	0	0	0	1	10
	Team Totals	.267	34	30	9	8	5	Team 1					7	0	0	0	1	10

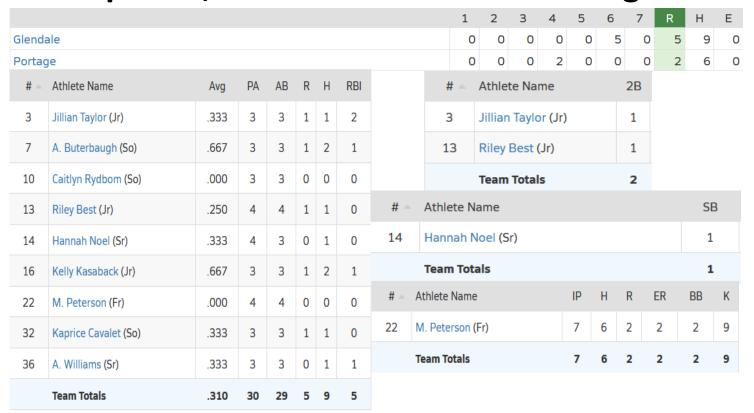
April 29, 2022: Mt. Union 5 at Glendale 10

Apınz	. 5, 202	_ •		,,,	-	O I	•		. J	, a		U I	CI	IU	u		TO	,
									1	2	3	4	5	6	7	R	Н	Е
Mount Union									4	0	0	1	0	0	0	5	5	C
Glendale									3	0	1	1	2	3	-	10		3
# Athlete Name	Avg	PA	AB	R	Н	RBI		Athlete Jillian Ta							2E		3B 0	HF O
3 Jillian Taylor (Jr)	.000	4	4	0	0	0	7		rbaugh (S	0)					0		0	2
			,				13	Riley Be	st (Jr)						0		0	0
7 A. Buterbaugh (So)	.000	4	4	0	0	0	14		Noel (Sr)						1		0	0
10 Caitlyn Rydbom (So)	.500	3	2	0	1	1	19		ichards (S						1		0	0
12 Dilay Dact (It)	.750	4	4	3	3	1	32	Kaprice Team To	Cavalet (50)					1		0	2
13 Riley Best (Jr)	./30	4	4	J	J	1	# 🔺 /	Athlete Nan										SB
14 Hannah Noel (Sr)	.333	4	3	1	1	0	3 .	lillian Taylor	· (e)									1
15 Ariann Richards (Sr)		0	0	1	0	0												
NO. WILL I LAIN	000			^	^	0	1	eam Totals										1
16 Kelly Kasaback (Jr)	.000	4	4	0	0	0	# Ath	lete Name					IP	Н	R	ER	BB	
22 M. Peterson (Fr)	.333	4	3	2	1	1	13 Rile	y Best (Jr)					7	5	5	4	4	
32 Kaprice Cavalet (So)	.500	4	4	2	2	2	Tea	m Totals					7	5	5	4	4	
A. Williams (Sr)	.000	3	2	0	0	0												
Team Totals	.267	34	30	9	8	5												

April 30, 2022: Glendale 0 vs Clearfield 11

		,							1	2	3	4	5	6	7	R	ŀ
Slend	ale								0		0	0	0	0	-	0	
Clearf	ield								0	0	3	0	1	7	-	11	
# ^	Athlete Name	Avg	PA	AB	R	Н	RBI		# -	Athle	ete Na	me		2	В		
3	Jillian Taylor (Jr)	.000	2	2	0	0	0		13	Riley	Best	(Jr)		1			
7	A. Buterbaugh (So)	.000	2	2	0	0	0			Tean	n Tota	ls		1			
10	Caitlyn Rydbom (So)	.500	2	2	0	1	0	# _ A	thlete Nan	ne		IF) Н	l R	ER	BB	
13	Riley Best (Jr)	.333	3	3	0	1	0		annah Noe			5.			0	2	
14	Hannah Noel (Sr)	.000	3	3	0	0	0		I. Petersor			.2			0	0	
16	Kelly Kasaback (Jr)	.000	2	2	0	0	0		eam Totals			.2			0	2	
22	M. Peterson (Fr)	.333	3	3	0	1	0	16	calli ivtals				•	11	U		
32	Kaprice Cavalet (So)	.000	2	2	0	0	0										
36	A. Williams (Sr)	.000	2	2	0	0	0										
	Team Totals	.143	21	21	0	3	0										

April 30, 2022: Glendale 5 vs Portage 2



May 2, 2022: Glendale 7 at Juniata Valley 6

	, ,																			
										1	2	3	4	5	6	7	R	Н	Е	
Gle	ndale									0	0	1	3	0	1	2	7	-	-	-
Jur	niata Valley									0	6	0	0	0	0	0	6	-	-	-
# 4	Athlete Name	Avg	PA	AB	R	Н	RBI	#	Ath	nlete Na	ame								2B	3
3	Jillian Taylor (Jr)	.500	4	4	1	2	0	3		ian Tay									1	
7	A. Buterbaugh (So)	.250	4	4	0	1	0	13		ey Best		lr)							1	
10	Caitlyn Rydbom (So)	.250	4	4	0	1	1	22		Peters									1	
13	Riley Best (Jr)	.500	4	4	1	2	1	32	Ka	price Ca	avalet (So)							1	
	Hannah Noel (Sr)	.250	4	4	0	1	0	# . At	Tea	am Tota	ils			IP		H F	. EI)	5	K
	Ariann Richards (Sr)		0	0	1	0	0		ley Best (Jr)					2.1		3 6			2	4
	Kelly Kasaback (Jr)	.500	4	4	2	2	1		annah Noel (4.1		3 0			1	3
	M. Peterson (Fr)	.250	4	4	0	1	1		. Peterson (F					1		0 0			0	0
32		.500	4	4	1	2	0		am Totals	1)				.1		6 6			3	7
	A. Williams (Sr)	.500	4	4	1	2	2	16	ani ividis					,		0 0			,	,
	Team Totals	.389	36	36	7	14	6													

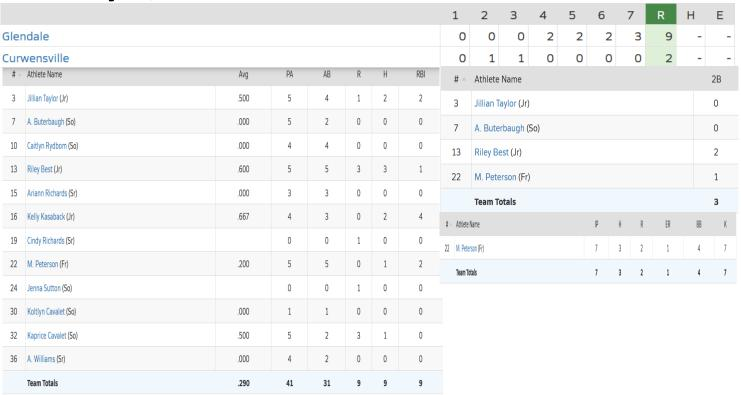
May 3, 2022: Glendale 14 at Bellwood 1

iiiay o									1	2	3	4	5	6	7	R	Н	Е
Glendale									1	6	3	3	1	-		14	-	-
Bellwood-Antis									0	0	0	1	0	-		- 1	-	-
# Athlete Name	Avg	PA	AB	R	Н	RBI	#	At	hlete N	lame								2B
3 Jillian Taylor (Jr)	.000	2	1	0	0	0	7		Buterb									1
7 A. Buterbaugh (So)	.500	3	2	0	1	2	10		aitlyn R		(So)							0
10 Caitlyn Rydbom (So)	.000	2	1	1	0	0	14		ley Bes		r)							0
13 Riley Best (Jr)	1.000	4	2	4	2	2	16		elly Kas									0
14 Hannah Noel (Sr)	.333	4	3	2	1	2		Те	am Tot	als								1
15 Ariann Richards (Sr)	.000	2	1	1	0	1	# /	Athlete N	ame									SB
16 Kelly Kasaback (Jr)	1.000	2	1	1	1	0	3 J	lillian Tay	lor (Jr)									1
19 Cindy Richards (Sr)	.000	2	1	1	0	0	36 A	A. Willian	ns (Sr)									1
22 M. Peterson (Fr)	.333	3	3	2	1	3	1	Feam Tot	als									2
24 Jenna Sutton (So)	.000	2	2	0	0	0	# Ath	lete Name					IP	Н	R	ER	BB	K
25 Alexis McNitt (So)	.000	1	1	0	0	1	13 Rile	ey Best (Jr)					5	1	1	0	0	7
32 Kaprice Cavalet (So)	.250	4	4	0	1	0	Tea	m Totals					5	1	1	0	0	7
36 A. Williams (Sr)	.667	4	3	2	2	0												
Team Totals	.360	35	25	14	9	11												

May 5, 2022: MoValley 1 at Glendale 11

								1	2	3	4	5	6	7	R	Н	Ε	
Moshan	non Valley							0	0	1	0	0	-	-	1	-		-
Glendale								5	1	5	0	-	-	-	11	-		-
# ^	Athlete Name	Avg	PA	AB	R	Н	RBI	#		Athle	te Na	me			2B	3B	Н	R
3	Jillian Taylor (Jr)	.500	2	2	1	1	0	13		Riley	Best	(Jr)			1	0	()
7	A. Buterbaugh (So)	.333	3	3	1	1	0	14		Hanr	nah No	oel (Sr)		0	0		1
13	Riley Best (Jr)	.333	3	3	2	1	0								0	0		1
14	Hannah Noel (Sr)	.333	3	3	1	1	2		22 M. Peterson (F									
15	Ariann Richards (Sr)	.333	3	3	1	1	2								1	0		2
16	Kelly Kasaback (Jr)	.000	1	1	0	0	0	# ^	A	thlete N	Name						SB	
19	Cindy Richards (Sr)	.500	2	2	1	1	1	3	Ji	llian Ta	ylor (Jr)					1	
22	M. Peterson (Fr)	.500	3	2	2	1	2	36	A	. Willia	ns (Sr)						1	
32	Kaprice Cavalet (So)	.333	3	3	1	1	1	Team Totals									2	
36	A. Williams (Sr)	.500	3	2	1	1	1					IP		R		BB	K	
	Team Totals	.375	26	24	11	9	9	14		nah Noe	(Sr)		5 5	3	1	0	0	9

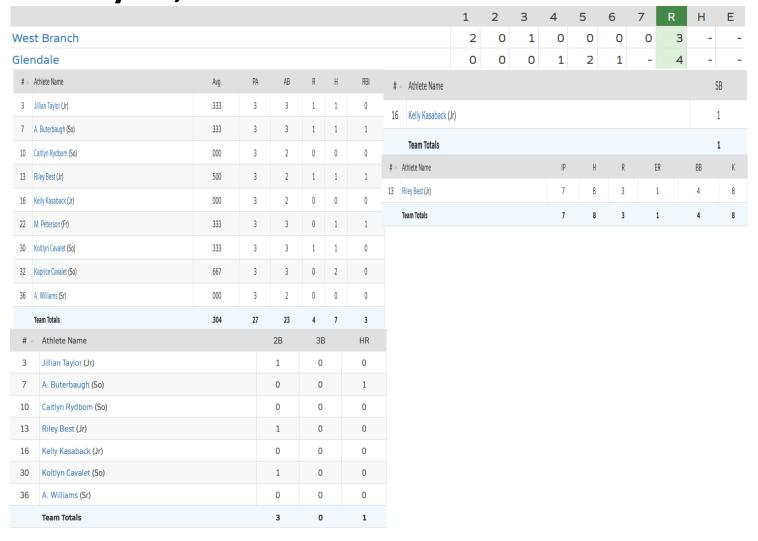
May 9, 2022: Glendale 9 at Curwensville 2



May 10, 2022: Glendale 7 at Mt. Union 1

	1110.								1	2	3	4	5	6	7	R	Н	Е
Gl	endale								2	1	3	1	0	0	0	7	11	3
M	ount Union								1	0	0	0	0	0	0	1	4	2
# ^	Athlete Name	Avg	PA	AB	R	Н	RBI	# Athlete									2	2B
3	Jillian Taylor (Jr)	.250	4	4	0	1	1	13 Riley Be										1
7	A. Buterbaugh (So)	.500	4	4	0	2	1	16 Kelly Ka 30 Koltlyn										0
10	Caitlyn Rydbom (So)	.000	4	4	0	0	0	32 Kaprice										0
13	Riley Best (Jr)	.750	4	4	3	3	2	Team To	otals								:	1
16	Kelly Kasaback (Jr)	.500	4	2	1	1	1	# Athlete Name									SB	
22	M. Peterson (Fr)	.500	4	4	0	2	0	22 M. Peterson (Fr)									1	
24	Jenna Sutton (So)		0	0	1	0	0	Team Totals									1	
30	Koltlyn Cavalet (So)	.333	4	3	0	1	1	# _ Athlete Name					IP	н І	{	ER	BB	K
32	Kaprice Cavalet (So)	.000	4	3	1	0	0										1	
36	A. Williams (Sr)	.250	4	4	1	1	1	22 M. Peterson (Fr)					'	4 :		0	1	6
	Team Totals	.344	36	32	7	11	7	Team Totals					7	4		0	1	6

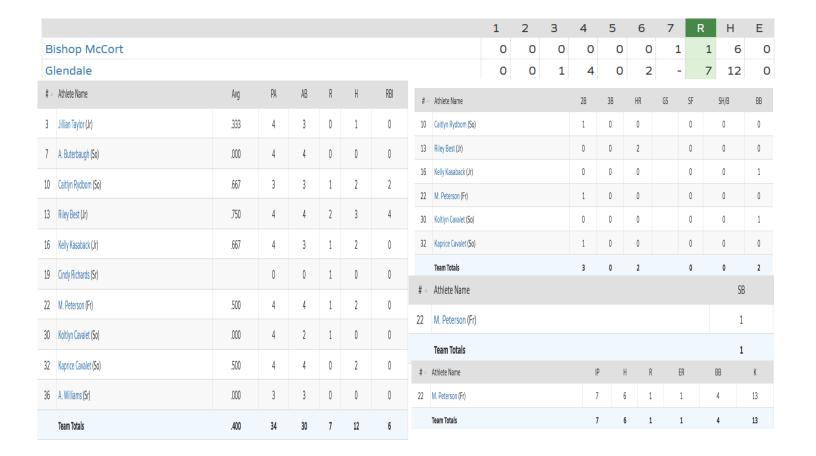
May 11, 2022: West Branch 3 at Glendale 4



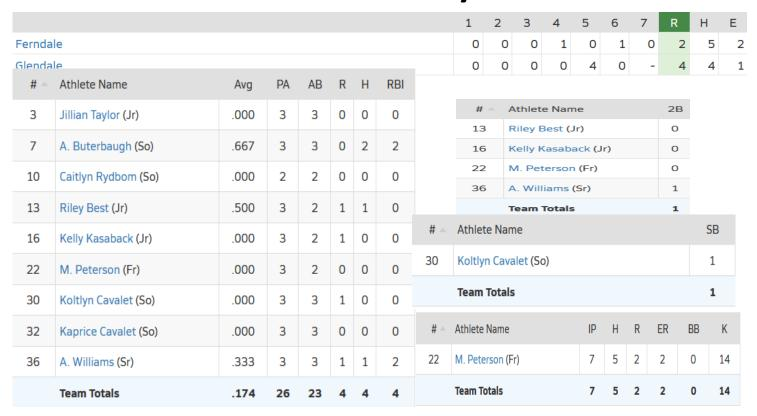
May 12, 2022: Juniata Valley 2 at Glendale 12

_									1	2	3	4	5	6	7	R	Н	Е
Juniata Valley									2	0	0	0	0	-	-	2	-	-
Glendale									5	5	0	1	1	-	-	12	-	-
# Athlete Name	Avg	PA	AB	R	Н	RBI	# -								2B	3B		HR
3 Jillian Taylor (Jr)	.500	4	2	2	1	0	7	Jillian Taylor (Jr) A. Buterbaugh (So)						0	0		0
7 A. Buterbaugh (So)	.500	4	2	2	1	3	10	Caitlyn Rydbom (S							0	0		0
10 Caitlyn Rydbom (So)	.500	3	2	0	1	0	13	Riley Best (Jr)							0	0		1
13 Riley Best (Jr)	.750	4	4	2	3	2	16 22	M. Peterson (Fr))						0	0		0
					,	2		Team Totals							1	О		2
16 Kelly Kasaback (Jr)	.333	4	3	2	1	2	# ^ A	Athlete Name				IP	Н	F	₹	ER	BB	K
22 M. Peterson (Fr)	.333	4	3	2	1	0	22 N	M. Peterson (Fr)				5	4	2	2	0	1	5
24 Jenna Sutton (So)		0	0	1	0	0	To	eam Totals				5	4	2	2	0	1	5
30 Koltlyn Cavalet (So)	.000	3	3	0	0	1												
32 Kaprice Cavalet (So)	.500	4	4	1	2	0												
36 A. Williams (Sr)	.333	3	3	0	1	2												
Team Totals	.423	33	26	12	11	10												

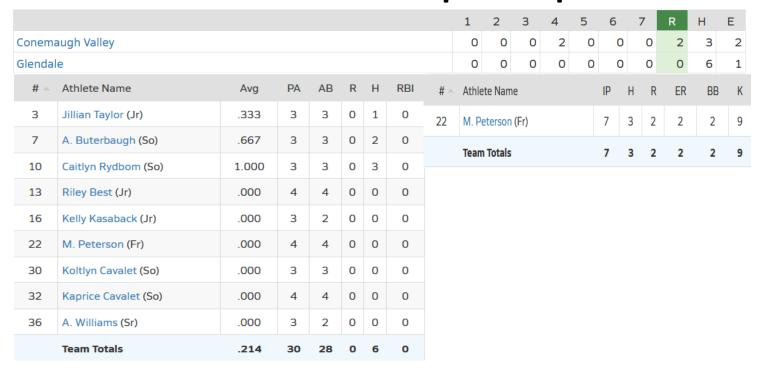
May 23, 2022: Bishop McCort 1 at Glendale 7 District 6 Playoffs



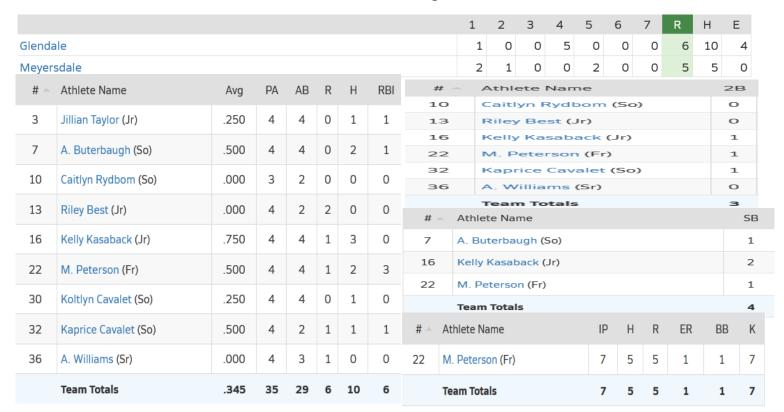
May 26, 2022: Ferndale 2 at Glendale 4 District 6 Playoffs



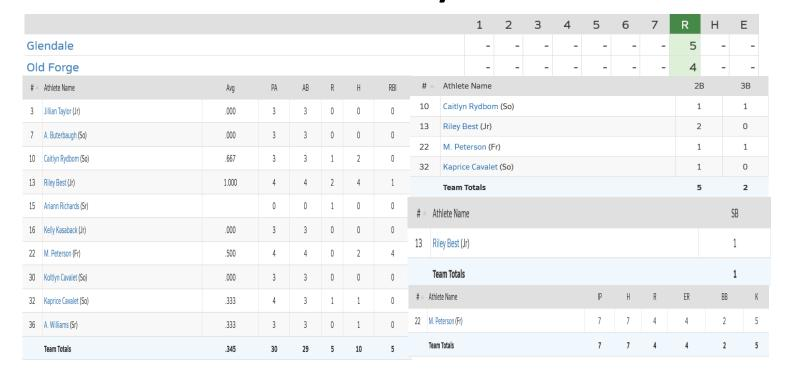
June 1, 2022: Con. Valley 2 vs Glendale 0 District 6 Championship



June 1, 2022: Glendale 6 at Meyersdale 5 State Playoffs



June 9, 2022: Old Forge 4 vs Glendale 5 State Playoffs



June 13, 2022: Glendale 0 vs Montgomery 9 State Playoffs

			1	2	3	4	5	6	7	R	Н	Е
endale	2		0	0	0	0	0	0	0	0	4	1
ontgo	mery		1	5	0	1	2	0	0	9	10	0
# _	Athlete Name	Avg		PA		AB		R		Н	R	RBI
3	Jillian Taylor (Jr)	.333		3		3		0		1		0
7	A. Buterbaugh (So)	.000		3		2		0		0		0
10	Caitlyn Rydbom (So)	.500		2		2		0		1		0
13	Riley Best (Jr)	.333		3		3		0		1		0
14	Hannah Noel (Sr)	.000		3		3		0		0		0
16	Kelly Kasaback (Jr)	.000		3		3		0		0		0
22	M. Peterson (Fr)	.333		3		3		0		1		0
32	Kaprice Cavalet (So)	.000		3		3		0		0		0
36	A. Williams (Sr)	.000		2		2		0		0		0
	Team Totals	.167		25		24		0		4		0
# ^	Athlete Name	IP	F	1		R	E	ER		BB		K
13	Riley Best (Jr)	.2	C)		0		0		0		1
22	M. Peterson (Fr)	6.1	1	0		9		9		6		5
	Team Totals	7	1	0		9		9		6		6

# ~	NAME	GP	AVG	PA	AB	R	н	RBI	2B	3B	HR	GS
3	J. Taylor (Jr)	21	0.345	69	58	16	20	12	6	0	0	О
7	A. Buterbaugh (So)	21	0.406	75	64	16	26	21	2	0	4	О
10	C. Rydbom (So)	21	0.340	59	50	6	17	12	3	1	О	О
13	R. Best (Jr)	21	0.537	80	67	38	36	24	12	0	8	1
14	H. Noel (Sr)	13	0.316	43	38	12	12	13	3	1	4	1
15	A. Richards (Sr)	18	0.143	10	7	10	1	3	0	0	0	О
16	K. Kasaback (Jr)	20	0.333	62	48	17	16	13	2	0	0	0
19	C. Richards (Sr)	18	0.375	12	8	7	3	3	1	0	0	О
22	M. Peterson (Fr)	21	0.357	77	70	18	25	20	9	2	2	О
24	J. Sutton (So)	10	0.000	4	3	4	0	0	0	0	0	О
25	A. McNitt (So)	8	0.000	2	1	0	0	1	0	0	0	0
30	K. Cavalet (So)	16	0.154	30	26	4	4	3	2	0	0	О
32	K. Cavalet (So)	21	0.344	77	64	22	22	7	7	0	0	0
36	A. Williams (Sr)	21	0.309	67	55	12	17	21	3	0	0	О
	SEASON TOTALS	21	0.356	667	559	182	199	153	50	4	18	2

3	J. Taylor (Jr)	21	4
7	A. Buterbaugh (So)	21	1
13	R. Best (Jr)	21	2
14	H. Noel (Sr)	13	2
15	A. Richards (Sr)	18	1
16	K. Kasaback (Jr)	20	4
22	M. Peterson (Fr)	21	3
30	K. Cavalet (So)	16	1
36	A. Williams (Sr)	21	2
	SEASON TOTALS	21	20

# ~	NAME	ERA	W	L
13	R. Best (Jr)	3.25	4	0
14	H. Noel (Sr)	0.27	4	1
22	M. Peterson (Fr)	2.25	8	2
	SEASON TOTALS	2.07	16	3

# ~	NAME	IP	Н	R	ER	ВВ	K
13	R. Best (Jr)	28	22	18	13	17	38
14	H. Noel (Sr)	25.2	14	15	1	7	31
22	M. Peterson (Fr)	68.1	54	30	22	23	80
SEASON TOTALS		122	90	63	36	47	149